

TEXAS A&M MEN'S BASKETBALL GAME #17: JAN. 17 VS ARKANSAS (REED ARENA)

Texas A&M Media Relations • www. 12thMan.com Men's Basketball Contact: Adam Quisenberry / E-Mail: aquisenberry@athletics.tamu.edu / 0: (979) 862-5453/ C: (713) 582-5135

MEDIA COVERAGE

Adam Amin	SEC Network Play-by-Play Commentary
Dave South	WTAW 1620 AM
	Sirius Ch. 145 / XM Ch. 190

2016-17 SCHEDULE

N 11	NORTHWESTERN STATE (SEC Network) .	W, 72-44
N 14	AMERICAN (SEC Network+)	W, 76-53
N 18	SOUTHERN CALIFORNIA (SEC Network).	L, 65-63
N 24 †	vs. CSUN (ESPN3)	W, 95-73
N 25 †	vs. Virginia Tech (ESPNU)	W, 68-65
N 27 †	vs. #14 UCLA (ESPN)	L, 74-67
D 5	TEXAS A&M-CORPUS CHRISTI (SEC Network	+) . W, 86-69
D 7	DENVER (SEC Network+)	W, 80-58
D 10	SOUTH CAROLINA STATE (SEC Network)	W, 83-76
D 17	vs. Arizona (ESPNU)	L, 67-63
D 21	SAINT FRANCIS (SEC Network+)	W, 81-58
D 29 *	TENNESSEE (SEC Network)	L, 73-63
J3 *	at Kentucky (ESPN)	L, 100-58
J7 *	at South Carolina (CBS)	L, 79-68
J11 *	LSU (SEC Network)	W, 92-62
J 14 *	at Mississippi State (CBS)	L, 67-59
J 17 *	ARKANSAS (SEC Network)	6:00 PM
J 21 *	GEORGIA (ESPN2)	11:00 AM
J 25 *	at Ole Miss (ESPN2)	6:30 PM
J28 !	at West Virginia (ESPN)	11:00 AM
J31 *	VANDERBILT (ESPNU)	8:00 PM
F4 *	at LSU (ESPNU)	8:00 PM
F8 *	MISSOURI (SEC Network)	7:30 PM
F 11 *	at Florida (ESPN/ESPN2)	11:00 AM
F 16 *	at Vanderbilt (ESPN/ESPN2)	6:00 PM
F 18 *	AUBURN (ESPNU)	3:00 PM
F 22 *	at Arkansas (SEC Network)	7:30 PM
F 25 *	ALABAMA (ESPNU/ESPN2)	TBD
F 28 *	at Missouri (SEC Network)	6:00 PM
M4*	KENTUCKY (CBS)	11:00 AM
M 8-12 !		
	* - SEC Game / ! - Big 12/SEC Challenge † - Wooden Legacy (Fullerton / Anaheim, Calif.) All Times Central	

SOCIAL MEDIA

TWITTER	@AggieMensHoops
	@AggiesBTB
FACEBOOK	Facebook.com/AggieMensHoops
	#12thMan #AggieHoops



Record	
Ranking	
Streak	Won 1
Last 5 / Last 10	
On the Road (In SEC Play)	
Last Game	
at Arka	nsas 92, Missouri 73
Head CoachMike	Anderson (Tulsa `82)

Overall Record	
at Arkansas	115-68 (5 th Season)
vs. Texas A&M	





ĂŢM / ƏHƏ / SE

Record	
	NR
Streak	Lost 1
Last 5 / Last 10	
At Home (In SEC Play)	
Last Game	Jan. 14
at Mississip	pi State 67, Texas A&M 59
Head Coach Billy Ke	nnedy (SE Louisiana `86)
Overall Record	319-256 (19 th Season)
at Toxas AGM	108-77 (6th Season)

Uverall Record	
at Texas A&M	108-77 (6 th Season)
vs. Arkansas	

A&M PROBABLE STARTERS

		_		
3	Admor Dallas, To (Madisor			G Qui afte a c
points	rebounds	ASSISTS	MINUTES	car
11.8	4.2	3.9	30.6	Chi has
12	Friends	Collins wood, Texas swood HS)		G Qu api car
points	rebounds	assists	minutes	(1/
2.2	1.2	1.5	14.3	(4) ser
1	D.J. Ho Plano, T (Plano V	00		F Qui inc (1/
points	rebounds	assists	minutes	ave
13.1	5.3	3.4	29.9	fro reb
44	Vivian, I	addo HS)	ams	F Qui Fre Wo
points	rebounds	BLOCKS	minutes	- v: pul
10.6	5.8	2.6	21.2	sta
34	Tyler Plano, T (Plano V			C Qui Qui nar sho
POINTS	REBOUNDS	assists	minutes	Sta
13.7	6.9	1.4	23.4	thr (11

G • 6-4 • 194 • So-1L • 16 gp / 15 gs

Quick Notes: Versatile player who has stepped into the lead guard role after a solid rookie season in Aggieland ... scored 14 points and dished out a career-high seven assists during win over VaTech (11/25) ... has hit a career-high with 17 points in three contests, most recently vs. A&M-Corpus Christi (12/5) this season and hit double-digit points in nine of 14 games ... has collected 29 steals this season (1.8 per game - 6th in the SEC).

G • 6-3 • 183 • So-1L • 13 gp / 4 gs

Quick Notes: Steady guard who redshirted the 2015-16 campaign after appearing in three games as a freshman in 2014-15 ... made his first career start at Kentucky (1/3) ... approached a double-double against LSU (1/11), finishing with career highs in points (12) assists (8) and rebounds (4) ... former walk-on who earned a scholarship at the end of the fall semester.

F • 6-9 • 220 • So-1L • 16 gp / 16 gs

Quick Notes: Tied his career-high with 25 points on 9-of-13 shooting, including 7-of-9 from 3-point range, in most recent outing at S. Carolina (1/7) ... during three-game stretch from USC (11/18) to VaTech (11/25) averaged 19.7 points while shooting 53.7 percent from the floor (55.0% from 3-pt range) ... notched first career double-double with 17 points & 10 rebounds vs. VaTech (11/25) ... also scored 25 points against CSUN (11/24).

F • 6-9 • 237 • Fr-HS • 16 gp / 3 gs

Quick Notes: Stands as of the country's top rookies ... named SEC Freshman of the Week on Nov. 28 after three-game performance at the Wooden Legacy ... has notched three career double-double this season - vs. VaTech (11/25), Saint Francis (12/21) and South Carolina (1/7) ... pulled down career-high 14 boards vs. Gamecock duying first career start ... ranks second in the SEC with a 2.6 block-per-game average (41).

C • 6-10 • 270 • So-1L • 16 gp / 16 gs

Quick Notes: Leads the SEC in shooting percentage at 60.6 percent ... named SEC Player of the Week on Dec. 12, averaging 18 points while shooting 73.1 percent from the field in wins over A&M-CC, Denver & SC State ... scored a career-high 25 points vs. A&M-CC (12/5) ... has notched three double-double this season, vs. Northwestern State (11/11), VaTech (11/25) and Arizona (12/17) ... Preseason First Team All-SEC selection.

ATM / 🕀 / 🚯

ļ

HEAD COACH BILLY KENNEDY



& USBWA District VII Coach of the Year Billy Kennedy is in his sixth season as the head coach of the Aggie basketball program. His teams have won five conference titles and made five trips to the postseason.

2016 SEC Coach of the Year

THE KENNEDY FILE

BORN	February 2, 1964
HOMETOWN	Metairie, Louisiana
WIFE	the former Mary Ethredge
CHILDREN	Will, Lexie, Brooks, Anna Cate
HIGH SCHOOL .	Holy Cross High School, 1982
	Southeastern Louisiana University in Social Studies Education, 1986)

HEAD COACHING RECORD

CENTENARY	(2 years)	24-34
1997-98	10-20	
1998-99	14-14	
SOUTHEAST	ERN LOUISI	ANA (6 years) 80-92
1999-00	10-17	
2000-01	8-21	
2001-02	7-20	
2002-03	11-16	
2003-04	20-9	SLC Champs
2004-05	24-9	SLC Champs/NCAA 1 st Rd
MURRAY ST	ATE (5 years) 107-53
2006-07	16-14	•
2007-08	18-13	
2008-09	19-12	
2009-10	31-5	OVC Champs/NCAA 2 nd Rd
2010-11	23-9	OVC Champs/NIT
TEXAS A&M	(6 th year)	108-77
2011-12	14-18	
2012-13	18-15	
2013-14	18-16	CBI Quarterfinals
2014-15	21-12	NIT
2015-16	28-9	NCAA Sweet 16
2016-17	9-7	
TOTAL (19th y	vear)	319-256

2

KENNEDY NOTABLES

• 2016 SEC Coach of the Year, USBWA District VII Coach of the Year & NABC District 21 Coach of the Year

• Led team to 54 wins, two league titles and two trips to postseason in final seasons at Murray State

• His teams have averaged 20.8 wins over his last 12 seasons as a head coach, earning five league titles and making six trips to the postseason (3 NCAA, 2 NIT, 1 CBI)

• His 13th-seeded Racers knocked off No. 4-seed Vanderbilt in the 2010 NCAA Tournament, and came within two points of taking down eventual national finalist Butler

 Named NABC District 19 Coach of the Year and a finalist for the Skip Prosser and Hugh Durham awards following the 2009-10 season

• 13-time Coach of the Year honoree

 Was an assistant on the 1990-91 Texas A&M team under Kermit Davis, Jr.

• FCA's John Lotz "Barnabas" Award winner at the 2011 NCAA Final Four

THE AGGIE RESERVES Quick Notes: Joined the Aggies in December of last season, **Kobie Eubanks** Fort Lauderdale, Fla.

Our Savior New American School [New York]

playing in a total of 17 games as a reserve during his career ... has seen a bigger role on the court in the previous two games, seeing his minutes jump to 7.7 per outing.

points	rebounds
0.7	0.6
assists	minutes
0.2	6.1

G•6-5	• 206 • So-1L • 9 gp / 0 gs		0.2	6.1
				
	Eric Vila	Quick Notes: Scored six points, hitting a pair of 3-point baskets during win over CSUN (11/24) skilled		rebounds
	Girona, Spain	international player who comes to College Station from	2.5	2.1
		Spain played with FC Barcelona before electing to attend	assists	minutes
G•6-11	• 206 • Fr-HS • 14 gp / 0 gs	Texas A&M instead of joining the European professional ranks.	1.1	12.6
		Quick Nation lained the Agging offer playing in Q6 career		-
	J.C. Hampton	Quick Notes: Joined the Aggies after playing in 96 career games during four seasons at Lipscomb University in	points	rebounds
	Gainesville, Ga.	Nashville averaged 29.9 minutes per contest and scored	5.8	1.9
	(East Hall HS / Lipscomb)	1,202 career points (12.5 per game) with 275 assists and 96	assists	minutes
• 6-1 • 19	92 • Sr [Grad]-TR • 16 gp / 12 gs	steals during his time as a Bison poured in a season-best 21 points during a win over Denver (12/7).	2.0	22.6
	Tonny Trocho Moroloo	Quick Notes: Has been steady on the court this season,		
	Tonny Trocha-Morelos	scoring at least 10 points in nine of 16 games, while	points	rebounds
	Cartagena, Colombia (Mayor Jose Celestino Mutis)	hitting double-digit points in five affairs a threat from the	8.6	5.3
		perimeter as well as the paint, Trocha-Morelos hit 30 3-point baskets last season while shooting 34.9 percent from long	assists	minutes
G•6-11•	• 206 • Fr-HS • 16 gp / 13 gs	range.	1.8	25.3
	Mark French	Quick Notes: Finished his prep career at Prestonwood	points	rebounds
	Plano. Texas	Christian Academy in Plano, Texas, and helped the school capture the 2016 TAPPS State Championship spent his	0.0	0.0
	(Prestonwood Christian)	first three years of high school at Briarcrest High School	assists	minutes
6.5.8	• 150 • Fr-HS • 2 gp / 0 gs	in Eads, Tenn.	0.0	1.5
u · J-U ·	130 · 11-113 · 2 6p/ 0 63			
	Kyle Nugent	Quick Notes: Local product who attended nearby College	points	rebounds
20	College Station. Texas	Station High School.	0.0	0.0
	(College Station HS)		assists	minutes
G•6-4	• 180 • Fr-HS • 2 gp / 0 gs		0.0	1.0
	Frank Byers	Quick Notes: Played in eight games last season during his first year in Aggieland (14-15), totaling nine minutes on	points	rebounds
22	Dallas, Texas	the court.	0.0	0.5
	(South Oak Cliff HS)		assists	minutes
G•5-10	• 177 • So-1L • 2 gp / 0 gs		0.0	1.0
		••••••••••••••••••••••••••••••••••••••		
	Caleb Smith	Quick Notes: Scored six points against both Northwestern State (11/11) and American (11/14) to open the season	points	rebounds
23	Wichita, Kan.	attended Notre Dame Prep (Mass.) during his final prep	1.8	1.1
	(Bridgeport HS [Bridgeport, TX])	season after previously playing for Bridgeport High School	assists	minutes
G•6-0•	178 • Fr-HS • 10 gp / 0 gs	in Bridgeport, Texas, and helping lead BHS to the 2015 Texas State 4A Championship.	0.6	8.6
		Quick Notes: Refore transferring to AGM played and		
	Chase Carlton	Quick Notes: Before transferring to A&M, played one season [15-16] at Ranger College under former Texas A&M	points	rebounds
55	Austin, Texas	head coach Billy Gillispie, helping lead the Rangers to a	0.3	0.5
	(Westlake HS / Ranger College)	31-7 overall record on the court and a fourth-place showing	assists	minutes
G•6-1	• 186 • So-TR • 6 gp / 0 gs	in NJCAA Tournament.	1.0	6.8
	T	Quick Notes: Hard-working forward who is considered one		
	Tavario Miller	of the leaders on this season's team gives the Aggies	points	rebounds
Л Э			4.2	3.3
42	Long Island, Bahamas	a physical presence and solid rebounder when he's on	7.2	0.0
42	Long Island, Bahamas (Wheatley HS [Houston])	a physical presence and solid rebounder when hes on the floor has played in 108 games during his career in Aggieland.	assists	minutes 12.6

Setting the Scene

• After playing three of its last four contests away from home the Aggie return to the friendly confines of Reed Arena to host Arkansas Tuesday night.

 \bullet For the long-time Southwest Conference foes, the meeting will be the 154 $^{\rm th}$ all-time on the hardwood but just the seventh as SEC members.

Trends & Superlatives

• Sophomore **Tyler Davis** scored 16 points Saturday at Mississippi State to lead the Aggies, the 11th time he has paced the team in scoring during his two-year career.

• Freshman **Robert Williams** notched a pair of blocked shots at MSU to extend his blocked shot streak to 16 games as well as bringing his team-leading blocked shots total to 41 ... It stands as the longest such streak by an Aggie since Bryan Davis had a 17-game block streak from Nov. 29, 2009 to Feb. 3, 2010.

• In just his third career start last Wednesday vs. LSU, sophomore guard **Chris Collins** set career highs in points (12), assists (8), rebounds (4) and 3-point field goals (2) ... Collins' eight assists were the second most by an Aggie this season, trailing only DJ Hogg's nine against A&M-Corpus Christi (12/5/16).

Aggies Among the SEC & National Leaders (Through 1/14 games)

• The Aggies rank 14th nationally in blocked shots per game with an average of 5.9 per contest.

• On the offensive end, A&M has been efficient, ranking second in the SEC by shooting 47.6 percent from the field as a team as well as second in the SEC in assists with an average of 17.1 per contest ... The Aggies are third in the league with a 1.2 assist-to-turnover ratio.

• Defensively, A&M ranks third field goal percentage defense by allowing opponents to shoot just 39.6 from the field.

• In the SEC rebounding column, A&M leads the conference in rebounding margin at +6.6 and in offensive rebound percentage at 39.7 percent ... The Aggies are 16th nationally in offensive rebounds per game (13.75).

• Nationally, the Aggies rank 23rd in fewest fouls this season (267).

• Rookie **Robert Williams** continues to stand out as one of the SEC's brightest freshman, ranking second in the league (19th nationally) with 41 blocked shots for an average of 2.6 per game.

• Sophomore **Tyler Davis** leads the SEC and ranks 17th nationally in field goal percentage, shooting 60.9 percent from the field ... He also ranks seventh in the SEC in total rebounding at 6.9 per contest while checking at second on the offensive glass at 3.3 offensive rebounds per outing.

• Second-year guard **Admon Gilder** appears throughout the lists of SEC statistical leaders, ranking sixth in steals per game (1.9), eighth assists per game (4.2) and 10th minutes played (31.5).

• Sophomore **DJ Hogg** continues to rank among the SEC's top sharpshooters, checking in at sixth in the league shooting 40.7 percent from long range while making 2.5 3-point baskets per contest, third in the SEC.

Noting Arkansas

• Arkansas is coming off a 92-73 win over Missouri on Saturday in Fayetteville that gave the Razorbacks a 13-4 overall record with a 2-3 mark in SEC games.

• The Razorbacks are 10-2 at Bud Walton Arena this season but just 1-2 in road games.

• Senior forward Moses Kingsley, who was named SEC Preseason Player of the Year, is enjoying a solid campaign as he averages 11.6 points, 8.4 rebounds and 2.7 blocks per contest ... The Abuja, Nigeria, native ranks second in the SEC in rebounding and first in blocked shots.

• Senior guard Dusty Hannahs leads team in scoring at 14.2 points per outing, while shooting 43.2 percent from the field and 36.0 percent from 3-point range ... The Texas Tech transfer paces the SEC and ranks 10th nationally by shooting 91.2 percent from the free throw line.

• Veteran head coach Mike Anderson is in his sixth season at the helm in Fayetteville ... Anderson's Razorbacks went 16-16 last season with a 9-9 SEC record that saw them finish in a tie for eighth in the league.

• The Razorbacks were picked to finish in fifth in a preseason poll of media that cover the SEC.

• Razorback associate head coach Melvin Watkins served as the 18th head coach in Texas A&M men's basketball history from 1998-2004 ... In six seasons on the Aggie bench, Watkins compiled a 60-112 (.349) record.

Up Next After the Arkansas Game

Texas A&M continues its two-game homestand at Reed Arena by hosting Georgia at 11 a.m. on Saturday ... The game is slated to be televised on ESPN2.





SERIES HISTORY: ARKANSAS

Arkansas leads 98-55 A&M streak: Lost 1

• Wednesday will be the seventh SEC contest between the Aggies & Razorbacks ... the two schools shared a spot in the Southwest Conference from 1915 until 1991 when the Razorbacks joined the SEC.

• The two schools have faced off 153 previous times on the hardwood during the series, which dates back to the 1923-24 season ... Arkansas stands out as the sixth-most common opponent in A&M men's basketball history.

• Texas A&M is winless during its last eight trips to Fayetteville, having last won at Arkansas on March 1, 1986.

• Last season the two schools split a pair of meetings with each team winning on its home court.

• A&M's Billy Kennedy is 3-4 all-time as a head coach against the Razorbacks ... his lone meeting against Arkansas prior to his tenure at A&M came during the 1997-98 season while the head coach at Centenary ... the Gents fell in Fayetteville 61-48.

• Kennedy's head coaching counterpart, Arkansas' Mike Anderson, is 3-9 all-time against the Aggies.

SERIES RECORDS

In College Station (since '45):	A&M leads, 30-21
At Reed Arena:	
In Fayetteville (since '45):	Arkansas leads, 37-10
At Bud Walton Arena:	Arkansas lead 3-0
Longest Texas A&M Win Strea	
Largest A&M Win:	26 (108-82, 2/10/73)
Billy Kennedy vs Arkansas:	

LAST 10 MEETINGS (A&M TRAILS 4-6)

Date	A	AM/Op R	kSite		Score
1991	J23	-/ 2	Fayetteville	L	88-113
1991	F23	-/ 3	College Station	L	72-111
1991	M8	-/ 5	Dallas	L	61-108
2010	D18	25/-	Dallas (OT)	W	71-62
2013	J6		College Station	W	69-51
2013	M9		Fayetteville	L	62-73
2014	J8		College Station	W	69-53
2015	F24	-/ 18	Fayetteville	L	75-81
2016	J8	20/-	College Station	W	92-69
2016	J27	5/-	Fayetteville	L	71-74

TALE OF THE TAPE

3

A&M		ARK
73.4	points/game	
67.7	opp. points/game	73.3
+5.7	scoring margin	+8.9
.476	field goal %	
.396	opp. field goal %	
.327		
	free throw %	
39.6	rebounds	38.0
+6.6	rebound margin	+2.3
17.1	assists	15.5
14.3	turnovers	12.2
5.4	steals	7.6
5.9	blocks	5.2

NATIONAL POLLS

AP TOP 25

UAI	N. 9J		
1	Baylor (55)	15-0	1,608
2	Kansas (8)	14-1	1,517
3	Villanova (1)	15-1	1,499
4	UCLA (1)	16-1	1,433
5	Gonzaga	15-0	1,366
6	Kentucky		
7	Duke	14-2	1,173
8	Creighton	15-1	1,111
9	Florida State	15-1	1,071
10	West Virginia		
11	North Carolina	14-3	902
12	Butler		
13	Oregon	15-2	
14	Louisville		
15	Xavier		
16	Arizona	15-2	634
17	Purdue	14-3	584
18	Wisconsin		
19	Virginia	12-3	580
20	Notre Dame	14-2	468
21	Saint Mary's	14-1	
22	Cincinnati	13-2	256
23	Florida	12-3	252
24	Minnesota		
25	USC		
25	Kansas State		

Others receiving votes: Seton Hall 11, South Carolina 7, Iowa State 7, Indiana 6, Virginia Tech 6, Maryland 5, SMU 5, Clemson 4, UNC Wilmington 3, VCU 3, Wichita St 2, Dayton 2, Nevada 2

USA TODAY COACHES POLL

(141 0)

(JAI	N. 9)		
1	Baylor (22)	15-0	783
2	Kansas (9)	14-1	756
3	Villanova (1)	15-1	727
4	UCLA	16-1	691
5	Gonzaga	15-0	690
6	Kentucky	13-2	651
7	Duke	14-2	557
8	Creighton	15-1	517
9	West Virginia	13-2	484
10	Florida State		
11	Oregon	15-2	421
12	North Carolina		
13	Butler	14-2	395
14	Xavier	13-2	373
15	Louisville	13-3	372
16	Arizona	15-2	332
17	Wisconsin	13-3	311
18	Virginia	12-3	308
19	Purdue	14-3	254
20	Notre Dame	14-2	228
21	Saint Mary's	14-1	220
22	Cincinnati	13-2	145
23	Florida	12-3	
24	Minnesota	15-2	
25	USC	15-2	30

Others receiving votes: South Carolina 18, Kansas State 15, Indiana 15, UNC Wilmington 12, New Mexico State 10, California 7, Virginia Tech 5, SMU 4, Maryland 4, Clemson 4, Seton Hall 3, Wichita St 2, Iowa State 2, Northwestern 2, Dayton 1, Miami 1, Oakland 1

A&M'S RANKING WEEK-BY-WEEK

DATE	<u>AP</u>	<u>USAT</u>
Preseason	RV	RV
Nov. 14	^{RV}	RV
Nov. 21	/	RV
Nov. 28	/	RV
Dec. 5	/	RV
Dec. 12	/	RV
Dec. 19	/	/
Dec. 26	/	/
Jan. 2	/	/
Jan. 9	/	/

Williams Reviving Aggies' Block Party

Billed as one of the SEC's most athletic rookies, Robert Williams has wasted little time making his presence felt on the court for the Maroon & White and one of his biggest statistical impacts has come in the blocked shots column.

• As a team last season, the Aggies collected 133 blocks in 37 games for an average of 3.59 blocks per game ... This season in 16 games, A&M has 95 blocks for an average of 5.9 per game.

• Williams has 41 blocks in 16 games (2.6 per game) to rank seventh nationally in block percentage [13.0] on kenpom.com (through Jan. 14 games). The metric is the percentage of opponents' two-point shots that are blocked by the player while he is on the court.

• The rookie from Vivan, La., notched five swats against Northwestern St. during his first collegiate game to become the first Aggie to notch five blocks in a game since Keith Davis vs. Sam Houston St. on Dec. 7, 2011.

 Williams also collected a two swats last time out against Mississippi State to give him a blocked shot in 16straight games, the longest streak by an Aggie since Bryan Davis had a 17-game block streak from Nov. 29, 2009 to Feb. 3, 2010.

Career Stats - Texas A&M vs. Arkansas

Six Aggies have faced off vs. the Razorbacks during their collegiate career, led by Tavario Miller who has played four games against Arkansas.

Ć							Frank B	yers											
Season 2015-16 TOTAL	<u>gp-gs</u> 1-0 1-0	min/avg 1/1.0 1/1.0	Total <u>fg-fga</u> 0-0 0-0	pct .000 .000	3-Point fg-fga 0-0 0-0	pct .000 .000	F-Throw ft-fta 0-0 0-0	s pct .000 .000	off 0 0	Rebou def 0 0	unds tot 0 0	avg 0.0 0.0	pf 0 0	fo 0 0	ast 0 0	to 0 0	bik 0 0	stl 0 0	Scoring pts avg 0 0.0 0 0.0
							Tyler D	avis											
Season 2015-16 TOTAL	gp-gs 2-2 2-2	min/avg 45/22.5 45/22.5	Total <u>fg-fga</u> 3-9 3-9	pct .333 .333	3-Point fg-fga 0-0 0-0	pct .000 .000	F-Throw ft-fta 12-19 12-19	s .632 .632	off 7 7	Rebou def 7 7	unds tot 14 14	avg 7.0 7.0	pf 7 7	fo 0 0	ast 2 2	to 3 3	blk 2 2	stl 2 2	Scoring pts avg 18 9.0 18 9.0
							Admon (Gilder											
Season 2015-16 TOTAL	gp-gs 2-0 2-0	min/avg 40/20.0 40/20.0	Total fg-fga 4-7 4-7	pct .571 .571	3-Point fg-fga 3-5 3-5	pct .600 .600		s pct 1.000 1.000	off 0 0	Rebou def 5 5	unds tot 5 5	avg 2.5 2.5	pf 6 6	fo 0 0	ast 2 2	to 3 3	bik 0 0	sti 0 0	Scoring <u>pts</u> avg 13 6.5 13 6.5
							DJ Ho	gg											
Season 2015-16 TOTAL	gp-gs 2-0 2-0	min/avg 32/16.0 32/16.0	Total <u>fg-fga</u> 4-14 4-14	pct .286 .286	3-Point fg-fga 1-8 1-8	pct .125 .125	F-Throw ft-fta 1-2 1-2	s pct .500 .500	off 2 2	Rebou def 2 2	unds tot 4 4	avg 2.0 2.0	pf 2 2	fo 0 0	ast 1 1	to 0 0	blk 0 0	stl 2 2	Scoring pts avg 10 5.0 10 5.0
							Tavario I	Viller											
Season 2013-14 2014-15 2015-16 TOTAL	gp-gs 1-0 1-0 2-0 4-0	min/avg 2/2.0 5/5.0 20/10.0 27/6.8	Total fg-fga 0-0 0-0 2-5 2-5	.000 .000 .400 .400	3-Point fg-fga 0-0 0-0 0-0 0-0	pct .000 .000 .000 .000		s .000 .000 1.000 1.000	off 1 0 2 3	Rebou def 0 0 6 6 6	unds tot 1 0 8 9	avg 1.0 0.0 4.0 2.3	pf 0 2 8 10	fo 0 0 1 1	ast 0 0 0 0	to 0 2 2 4	blk 0 0 1 1	sti 0 0 1 1	Scoring pts avg 0 0.0 0 0.0 6 3.0 6 1.5
						Tor	iny Troch	a-More	elos										
Season 2014-15 2015-16 TOTAL	<u>ap-as</u> 1-0 2-0 3-0	min/avg 10/10.0 37/18.5 47/15.7	Total <u>fg-fga</u> 0-2 5-12 5-14	.000 .417 .357	3-Point fg-fga 0-0 0-1 0-1	pct .000 .000 .000	F-Throw ft-fta 0-0 1-2 1-2	s .000 .500 .500	off 1 5 6	Rebou def 1 7 8	unds tot 2 12 14	avg 2.0 6.0 4.7	pf 2 4 6	fo 0 0 0	ast 0 1 1	to 0 0 0	bik 0 1 1	stl 0 1 1	Scoring pts avq 0 0.0 11 5.5 11 3.7

A&M Takes Aim at Another 20-Win Sesaon; Would be 10th in 13 Years

A 79-77 overtime victory over Kentucky on Feb. 20 of last season stood out as the team's 20th win of the season. The Aggies would go on to win a school-record 28 victories on their run to the Sweet 16.

The 20-win season was the 15th in program history and the second in a row for Billy Kennedy's Aggies. Texas A&M has won 20 or more games in nine of the last 12 seasons.

Davis Named SEC Player of the Week (Dec. 12)

For the first time during his already impressive career Texas A&M center Tyler Davis was named SEC Player of the Week on Dec. 12

A 6-foot-10, 270-pound, Davis sophomore averaging 18 points and eight rebounds while shooting 73.1 percent from the field in wins over A&M-Corpus Christi, Denver and South Carolina State.

Davis scored a career-high 25 points during a victory over A&M-Corpus Christi, converting 9-of-12 field goal attempts and 7-of-9 chances at the free throw line. The Aggie big man hit the 20-point plateau for the second time during the week and his career with 22 points during the win over South Carolina State as he converted 8-of-9 shots from the field and notched his third consecutive game with eight boards.

Williams Named SEC Freshman of the Week (Nov. 28)

After making a splash on the national scene with an impressive three-game showing at the Wooden Legacy, Texas A&M's Robert Williams was named SEC Men's Basketball Freshman of the Week on Nov. 28.

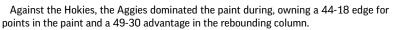
The 6-foot-9, 237-pound forward from Vivan, La., averaged 12 points, 6.7 rebounds and 2.7 blocks while leading the Aggies to victories over CSUN and Virginia Tech before a near upset of No. 14 UCLA during the Wooden Legacy title game. Williams shot an impressive 56 percent from the field during the tournament as well as 88.9 percent from the free throw line while averaging 19.7 minutes on the court.

Additionally, Williams led the entire tournament field with eight blocked shots while adding five assists and four steals. He hit double-digit scoring during all three games in Southern California and collected his first career double-double by setting career highs in both points (13) and rebounds (10) in the Aggies' come-frombehind victory over the Hokies during the Wooden semifinals.

Come-From-Behind Victory Highlights Aggies' Run at Wooden Legacy

During their runner-up showing at the 2016 Wooden Legacy the Aggies received national praise for an impressive come-from-behind effort over a solid Virginia Tech squad.

Texas A&M trailed by 17 during the second half (53-36) before it outscored the Hokies 32-12 during the game's final 14:04 to complete the comeback, which stands out as the biggest come-from-behind win of the Billy Kennedy era at A&M.



Kennedy Hits 100 Wins at A&M

Aggie head coach Billy Kennedy has enjoyed successful coaching stops at Centenary (1997-99), Southeastern Louisiana (1999-05), Murray State (2006-11) and now Texas A&M (2011-).

The sixth-year Aggie coach eclipsed another coaching milestone as the season-opening win over Northwestern State gave him 100 victories for his tenure at Texas A&M. Only Shelby Metcalf, who guided the Aggies to 438 wins from 1963 to 1990, has claimed more victories while guiding the Texas A&M men's basketball program than Kennedy.

On Jan. 30 of last season, when the Aggies earned a 72-62 victory over No. 14 lowa State, Kennedy hit another career milestone as he captured his 300th victory as a collegiate head coach.

TEXAS A&M A	LL-TIME COAC	HING WINS
Rk Coache	Years	Wins at A&M
1. Shelby Metcalf	1963-1990	
2. BILLY KENNEDY	2011-Present	108
3. Mark Turgeon	2007-2011	97
4. Bob Rogers	1957-63	90
5. D.X. Bible	1920-27	90

Davis Named Preseason First Team All-SEC & to Kareem Abdul-Jabbar Award Watch List

After playing a prominent role in the Aggies' success as a freshman a year ago and standing out as one of the SEC's top big men, sophomore center Tyler Davis was honored as a First Team Preseason All-SEC selection as well as garnering as spot on the watch list for the 2017 Kareem Abdul-Jabbar Center of the Year Award.

The Plano, Texas, native averaged 11.3 points and 6.2 rebounds per contest while shooting 65.5 percent from the floor and pacing the team with 41 blocked shots. Along with teammate DJ Hogg, Davis garnered SEC All-Freshman honors at the conclusion of the season.

By mid-February, the watch list of 20 players for the 2017 Kareem Abdul-Jabbar Center of the Year Award will be narrowed down to just 10. In March, five finalists will be presented to Mr. Abdul-Jabbar and the Hall of Fame's selection committee. The winner of the 2017 Kareem Abdul-Jabbar Award will be presented at the ESPN College Basketball Awards Show presented by Wendy's in Los Angeles, Calif., on Friday, April 7, 2017.

A&M QUICK FACTS

Location College Station, Texas 77842
Founded 1872 (opened 1876)
Enrollment
Nickname
Colors Maroon (Pantone 505) and White
Conference
National Affiliation NCAA Division I
Home Court Reed Arena (12,989)
Home Court Record 232-79 (18 th season)
All-Time Record
President Michael K. Young (BYU `73)
Director of AthleticsScott Woodward (LSU `85)
Compliance Officer David Batson
Faculty Representative Dr. Thomas Adair
Head Coach Billy Kennedy (SE Louisiana `86)
Record at A&M 108-77 (6 th season)
Overall Record
Assistant Coaches
Amir Abdur-Rahim (Southeastern Louisiana `04)
Isaac Chew (Avila University `99)
Ulric Maligi (Howard `06)
Special Assistant Don Maestri (Southern Miss `68)
Strength Coach Darby Rich (Alabama `92)
Dir./Student-Athlete Dev Barry Davis (A&M `76)
Ast. AD/Basketball Peter Warden (Texas A&M `05)
Video Coordinator Alex Lloyd (Pamona `04)
Athletic Trainer Matt Doles (New Mexico `99)
Academic Advisor Paul Stoltzfus (Appalachian St. '07)
2015-16 Record 28-9, 13-5 SEC (T-1 st)
Lettermen Returning/Lost 8 / 7
Starters Returning/Lost $1/4$

POSTSEASON HISTORY

NCAA Appearances
NIT Appearances 7 (1979, 82, 85, 86, 94, 05, 15) All-Time NIT Record 6-6 CBI Appearances 1 (2014) All-Time CBI Record 1-1

2016 Postseason NCAA (Sweet 16)

MEDIA POLICIES

MID-WEEK INTERVIEWS: Players generally are available for short interviews before practice. All player interviews must be arranged <u>with 24 hours ad-vance notice</u> through the SID Office (979-862-5451). Coach Kennedy is available on a weekly basis. Contact SID office for schedule.

POSTGAME INTERVIEWS: For home games, players will be brought to the interview room. Coach Kennedy will enter the room after the player interviews are completed. Additional players may be available outside the locker room. For road games, A&M will use whatever space is available. <u>THE LOCKER ROOM IS</u> <u>CLOSED AT ALL TIMES.</u>

CREDENTIALS: Please request credentials for A&M home games at least one week prior to the game via www.sportssystems.com/seccredentials. If time permits, credentials will be mailed. Otherwise, credentials will be delivered to local hotels or will be available at the SID Office or the loading dock entrance of Reed Arena.

PREGAME MEALS: Pregame meals as well as water and coffee are available in the media hospitality room near the loading dock are available throughout all games.

STATISTICAL TRENDS

2016-17 Record When...

2016-17 Record V			
Leading at Halftime	Total	Home	A/N
Leading at Halftime	8-1	7-0	1-1
Trailing at Halftime	1-5	0-1	1-4
Tied at Halftime			
Lead w/5:00 Left	8-1	7-1	1-0
Trail w/5:00 Left	1-6	0-1	1-5
Bench Outscores Opp	7-2	7-0	0-2
Bench Outscored			
Same Bench Points			
Shooting 50%+ FG			
Shooting Under 50%		b-U	1-1
Shooting 45%+ FG			
Shooting Under 45%			
Shooting 40%+FG			
Shooting Under 40% FG		7-0 ∩_2	2-4 0-1
Opp. Shoots 50%+ FG			
Opp. Under 50% FG			
Opp. Shoots 45%+ FG			
Opp. Under 45% FG			
Opp. Shooting 40%+ FG		Z-U	0-5
Opp. Under 40% FG			
Att. 20+ 3-Pt. FG			
Att. Under 20 3-Pt. FG	4-5	2-1	2-4
More FTA than Opp	8-2	7-1	1-1
Fewer/Same FTA than Opp			
Outrebounding/Same Opp.			
Outrebounded by Opp			
15+ Offensive Rebounds			
15+ Second Chance Pts			
15+ Assists			
More/Same TO than Opp			
Fewer TO than Opp	6-1	5-0	1-1
15 or Fewer Turnovers	9-3	7-1	2-2
Opp. 12+ Turnovers	6-2	5-0	1-2
More Pt. off TO than Opp	7-1	6-0	1-1
More than 30 Points in Paint	9-5	7-2	2-3
10+ Fast Break Points	2-1	2-1	0-0
Scoring 80+ Points			
Scoring 70-79 Points			
Scoring 60-69 Points			
Scoring 50-59 Points	0-1	0-0	0-1
Scoring 49 or Less			
Opp. Scores 80+ Points			
Opp. Scores 70-79 Points		U-U + +	1.0-1
Opp. Scores 60-69 Points			
Opp. Scores 59 or Less	J-2 //_0	2-1 //_0	1-1 0_0
Overtime Games	0-0	0-0	0-0
vs. Ranked Teams	0-2	0-0	0-2
vs. RPI Top 50 (NCAA.com 1/11)	1-5	0-1	1-4
Day Games			
Night Games			
Sunday Games			
Monday Games			
Tuesday Games			
Wednesday Games			
Thursday Games			
Friday Games			
Saturday Games			
After a Loss	4-2	3-0	1-2

Games Decided by...

0-5 Points or OT	1-0	0-0	1-0
6-10 Points	1-4	1-1	0-3
11-15 Points	0-1	0-0	0-1
16-19 Points	1-0	1-0	0-0
20+ Points	6-1	5-0	1-1

Reed Arena Success

• The Aggies are 7-2 this season on their home court last year (17-1 last year) and are now 232-79 (.746) all-time in 18 seasons at Reed Arena ... the Aggies were 41-41 in the first six years at Reed and are 191-38 since.

- \bullet In the last three seasons, Texas A&M is 55-10 (.846) on its home floor.
- A&M has won 101 of its last 119 home games against unranked opponents (39 of last 52 in league play).

• Texas A&M are 6-1 in non-conference games at Reed Arena this season and 142-14 (.910) all-time in non-conference games inside the facility, which hosted its first basketball game in the fall of 1998 ... a loss to Rice on Dec. 22, 2011, snapped A&M's 67-game non-conference home win streak at Reed Arena (which dated back to the start of the 2005-06 season) and 80-game regular-season, non-conference home win streak (which dated back to 2003), both school records.

HOME IMPROVEMENTS UNDER KENNEDY			
Season	Home Record	Winning %	
2011-12	11-7	.611	
2012-13	12-6	.667	
2013-14	17-3	.850	
2014-15	14-4	.778	
2015-16	17-1	.944	
2016-17	7-2	.750	
Totals	78-23	.772	

Texas A&M Germany-Bound for 2017 State Farm Armed Forces Classic

In a move that honors Texas A&M University's strong traditions and connection with the United States military, the Aggie men's basketball team has been selected to take part in the 2017 State Farm Armed Forces Classic, facing West Virginia on Nov. 10, 2017, at Ramstein Air Base in Germany.



The Armed Forces Classic – a series of Division I men's college basketball games that are televised from United States military bases around Veteran's Day as a morale event for service members – is scheduled to continue for the foreseeable future. The Armed Forces Classic is owned and operated by ESPN Events, a division of ESPN.

UPCOMING ARMED FORCES CLASSICS

Date	Venue
Nov 10, 2017	Ramstein Air Base, Germany
Nov 9, 2018	Fort Bliss, Texas
Nov 8, 2019	Joint Base Elmendorf-Richardson, Alaska
Nov 13, 2020	Marine Corps Base Camp Lejeune, N.C.

Billy Kennedy: Program Builder

Even before taking over the helm of the Texas A&M men's basketball program prior to the 2011-12 campaign, Billy Kennedy had the reputation of a program builder. Following his first head coaching job at Centenary, Kennedy assumed the job at his alma mater Southeastern Louisiana and in years four and five of his tenure helped the Lions capture back-to-back Southland Conference Championships and make an appearance in the 2005 NCAA Tournament.

At Murray State, Kennedy and the Racers also won back-to-back league titles in seasons four and five of his tenure. His team made a trip to the 2010 NCAA Tournament where they downed fourth-seeded Vanderbilt.

Kennedy's impressive career has left him with a spot on an elite list of just 26 active NCAA Division-I coaches to lead three different programs to the NCAA Tournament.

Coach	Current School	NCAA School
Lon Kruger	Oklahoma	
Tubby Smith	Memphis	1
Steve Alford	UCLA	
John Beilein	Michigan	
Cliff Ellis	Coastal Carolina	
Larry Eustachy	Colorado State	
Fran McCaffery	lowa	
Rick Pitino	Louisville	
Dana Altman	Oregon	
Mike Anderson	Arkansas	
Rick Barnes	Tennessee	
Brad Brownell	Clemson	
John Calipari	Kentucky	
Mike Davis	Texas Southern	
Tim Floyd	UTEP	
Mark Gottfried	NC State	
Bob Huggins	West Virginia	
BILLY KENNEDY	TEXAS A&M	
Thad Matta	Ohio State	
Dan Monson	Long Beach State	
Bill Self	Kansas	
Mark Turgeon	Maryland	
Bruce Weber	Kansas State	
Frank Haith	Tulsa	

Rebuilding the Roster Means Youthful Aggies

• Among all schools in high-major conferences, Texas A&M is only one of four schools nationally to lose three all-conference players from last season *(excludes honorable mention selections).*

Arizona [Pac-12] - Ryan Anderson (1st Team), Kaleb Tarczewski (2nd Team) & Gabe York (2nd Team)

Michigan State [Big 10] - Denzel Valentine (1st Team), Bryn Forbes (2nd Team), Matt Costello (3rd Team) **Oklahoma [Big 12] -** Buddy Hield (1st Team), Isaiah Cousins (3rd Team), Ryan Spangler (3rd Team)

Texas A&M [SEC] - Jalen Jones (1st Team), Alex Caruso (2nd Team) & Danuel House (2nd Team)

• Texas A&M averages 1.27 years of experience per player, the 302nd most in all of college basketball (351 teams) and 55th among high-major conferences (75 teams) , according to kenpom.com.

• By comparison, the 2015-16 Aggies ranked 143rd at 1.82 years' experience per player.

The Departed: Replacing Four Senior Starters

Last season was one for the Aggie basketball record books and much of the firepower and leadership that powered the team came from four outstanding senior starters who no longer don the Maroon & White.

Three of the departed senior starters -- Jalen Jones, Alex Caruso and Danuel House -- garnered All-SEC accolades, with Jones earning first team distinction and House being selected an honorable mention All-American by the *Associated Press*. Caruso, meanwhile, stands out as A&M's all-time leader in assists (649) and steals (276) and ended his career as the only player in SEC history to score 1,000 points with at least 500 rebounds, 600 assists and 250 steals.

For his part, Anthony Collins made an impression during his lone season in Aggieland after transferring from South Florida as he made all 37 starts at the point guard spot while dishing out 155 assists and collecting 38 steals. He ranked 24th nationally with a 2.92 assist-to-turnover ratio.

(Alex Ca	ruso												
			Total		3-Point		F-Throw	s		Rebou	nds								Scori	ng
Season	gp-gs	min/avg	fg-fga	pct	fg-fga	pct	ft-fta	pct	off	def	tot	avg	pf	fo	ast	to	blk	stl	pts	avg
2012-13	33-17	815/24.7	62-166	.373	13-49	.265	45-75	.600	25	82	107	3.2	93	4	112	75	15	61	182	5.5
2013-14	34-33	1013/29.8	103-224	.460	24-72	.333	76-111	.685	15	107	122	3.6	91	5	170	84	28	69	306	9.0
2014-15	33-33	1038/31.5	106-229	.463	26-71	.366	63-92	.685	24	126	150	4.5	67	1	182	100	2	69	301	9.1
2015-16	37-37	1067/28.8	111-221	.502	28-76	.368	51-65	.785	40	94	134	3.6	92	0	185	87	14	77	301	8.1
TOTAL	137-120	3933/28.7	382-840	.455	91-268	.340	235-343	.685	104	409	513	3.7	343	10	649	346	59	276	1090	8.0
							Anthony (Collins	ò											
			Total		3-Point		F-Throw	s		Rebou	nds								Scorir	ng
Season	qp-qs	min/avq	fq-fqa	pct	fg-fga	pct	ft-fta	pct	off	def	tot	avg	pf	fo	ast	to	blk	stl	pts	avg
2015-16	37-37	950/25.7	52-138	.377	28-62	.452	34-39	.872	7	47	54	1.5	72	0	155	53	4	38	166	4.5
TOTAL	37-37	950/25.7	52-138	.377	28-62	.452	34-39	.872	7	47	54	1.5	72	Ō	155	53	4	38	166	4.5
							Danuel H	louse												
		1	Total		3-Point		F-Throw	s		Rebou	nds								Scorir	ng
Season	gp-gs	min/avg	fg-fga	pct	fg-fga	pct	ft-fta	pct	off	def	tot	avg	pf	fo	ast	to	blk	stl	pts	avg
Season 2014-15	gp-gs 26-23	min/avg 845/32.5	fg-fga 125-300	pct .417	fg-fga 62-155	pct .400	ft-fta 72-112	pct .643	off 22	def 76	tot 98	avg 3.8	pf 42	fo 0	ast 55	to 50	blk 16	stl 17	pts 384	
	26-23	~											_						384	
2014-15	26-23 36-34	845/32.5	125-300	.417	62-155	.400	72-112	.643	22	76	98	3.8	42	0	55	50	16	17	384	14.8 15.6
2014-15 2015-16	26-23 36-34	845/32.5 1114/30.9	125-300 185-467	.417 .396	62-155 75-243	.400 .309	72-112 118-165 190-277	.643 .715 .686	22 40	76 132	98 172	3.8 4.8	42 51	0 0	55 77	50 64	16 11	17 19	384 563	14.8 15.6
2014-15 2015-16	26-23 36-34	845/32.5 1114/30.9	125-300 185-467	.417 .396	62-155 75-243	.400 .309	72-112 118-165	.643 .715 .686	22 40	76 132	98 172	3.8 4.8	42 51	0 0	55 77	50 64	16 11	17 19	384 563	14.8 15.6
2014-15 2015-16	26-23 36-34	845/32.5 1114/30.9	125-300 185-467	.417 .396	62-155 75-243	.400 .309	72-112 118-165 190-277	.643 .715 .686	22 40	76 132	98 172 270	3.8 4.8	42 51	0 0	55 77	50 64	16 11	17 19	384 563	14.8 15.6 15.3
2014-15 2015-16	26-23 36-34	845/32.5 1114/30.9	125-300 185-467 310-767	.417 .396	62-155 75-243 137-398	.400 .309	72-112 118-165 190-277 Jalen Jo	.643 .715 .686	22 40	76 132 208	98 172 270	3.8 4.8	42 51	0 0	55 77	50 64	16 11	17 19	384 563 947	14.8 15.6 15.3
2014-15 2015-16 TOTAL	26-23 36-34 62-57	845/32.5 1114/30.9 1959/31.6	125-300 185-467 310-767 Total	.417 .396 .404	62-155 75-243 137-398 3-Point	.400 .309 .344	72-112 118-165 190-277 Jalen Jo	.643 .715 .686	22 40 62	76 132 208 Rebou	98 172 270 nds	3.8 4.8 4.4 avg 6.6	42 51 93	0 0 0	55 77 132 ast 25	50 64 114	16 11 27	17 19 36 stil 30	384 563 947 Scorin	14.8 15.6 15.3
2014-15 2015-16 TOTAL	26-23 36-34 62-57	845/32.5 1114/30.9 1959/31.6 min/avg	125-300 185-467 310-767 Total fg-fga	.417 .396 .404	62-155 75-243 137-398 	.400 .309 .344	72-112 118-165 190-277 Jalen Jo F-Throw ft-fta	.643 .715 .686 ones	22 40 62	76 132 208 Rebou	98 172 270 nds tot	3.8 4.8 4.4	42 51 93	0 0 0	55 77 132 ast	50 64 114	16 11 27 blk	17 19 36 stl 30 22	384 563 947 Scorir pts 426	14.8 15.6 15.3 ng avg
2014-15 2015-16 TOTAL Season 2014-15	26-23 36-34 62-57 <u>qp-qs</u> 31-31	845/32.5 1114/30.9 1959/31.6 min/avg 892/28.8	125-300 185-467 310-767 Total fg-fga 148-329	.417 .396 .404	62-155 75-243 137-398 3-Point fg-fga 12-40	.400 .309 .344	72-112 118-165 190-277 Jalen Jo F-Throw ft-fta 118-162	.643 .715 .686 ones s pct .728	22 40 62 off 59	76 132 208 Rebou def 147	98 172 270 nds tot 206	3.8 4.8 4.4 avg 6.6	42 51 93 pf 79	0 0 0	55 77 132 ast 25	50 64 114 to 45	16 11 27 blk	17 19 36 stil 30	384 563 947 Scorin pts 426 504	14.8 15.6 15.3 ng avg 13.7

REED ARENA ATTENDANCE RECORDS

13,000-plus Crowds, All-Time (19)

	, · · · •		
1.	13,888	vs. LSU	1/9/16
2.	13,717	vs. Texas	2/27/10
3.	13,657	vs. Kansas	2/15/10
4.	13,648	vs. Texas Tech	1/30/10
5.	13,584	vs. Oklahoma State	2/16/08
6.	13,555	vs. Texas	1/30/08
7.	13,300	vs. Texas	1/31/11
8.	13,203	vs. Missouri	3/3/07
9.	13,196	vs. Texas	2/5/07
10.	13,187	vs. Oklahoma State	1/20/07
11.	13,176	vs. Texas	3/1/06
12.	13,158	vs. Oklahoma	
13.	13,151	vs. St. Joseph's (NIT)	3/23/05
14.	13,136	vs. Texas Tech	
15.	13,051	vs. Baylor	2/24/07
16.	13,048	vs. Oklahoma	1/27/07
17.	13,021	vs. Baylor	2/6/10
18.	13,016	vs. Oklahoma State	
19.	13,007	vs. Missouri	3/7/09

Top 10 Season Average Records

	Average	Year	Games	Record
1.	10,343	2007-08	20	16-4
2.	9,889	2009-10	16	15-1
3.	9,812	2006-07	19	18-1
4.	9,438	2008-09	18	16-2
5.	9,000	2010-11	17	15-2
6.	8,956	2015-16	18	17-1
7.	8,148	2004-05	20	17-3
8.	7,962	2005-06	18	16-2
	7,587	2016-17	9	7-2
9.	7,383	2011-12	18	11-7
10.	7,107	2014-15	17	14-4

Record by Year

TOTAL	232-79 (.746)
2016-17	7-2
2015-16	
2014-15	
2013-14	
2012-13	
2011-12	
2010-11	
2009-10	
2008-09	
2007-08	
2006-07	
2005-06	
2004-05	
2003-04	
2002-03	
2001-02	
2000-01	7-7
1999-00	
1998-99	

CAREER DOUBLE-DOUBLES

TYLER DAVIS

Season (3) / Career (5)

- 11/11/16 vs NW State (16 points / 10 rebounds)
- 11/25/16 vs Virginia Tech (12 points / 10 rebounds)
- 12/17/16 vs Arizona (21 points / 10 rebounds)
- 1/16/16 vs SE Louisiana (18 points / 12 rebounds)
- 1/20/16 vs Kentucky (15 points / 12 rebounds)

D.J. HOGG

Season (1) / Career (1)

• 11/25/16 vs Virginia Tech (17 points / 10 rebounds)

TONNY TROCHA-MORELOS

Season (0) / Career (1)

• 1/2/16 vs Arkansas (10 points / 10 rebounds)

ROBERT WILLIAMS

Season (3) / Career (3)

- 1/7/16 at South Carolina (12 points / 14 rebounds)
- 12/21/16 vs Saint Francis (10 points / 10 rebounds)
- 11/25/16 vs Virginia Tech (13 points / 10 rebounds)

HONORS & AWARDS THIS SEASON



TYLER DAVIS

- SEC Player of the Week (12/12)
- 1st Preseason All-SEC (Media & Coaches)
- Naismith Trophy Preseason Watch List
- Kareem Abdul-Jabbar Center of the Year Award Watch List



ROBERT WILLIAMS

SEC Freshman of the Week (11/28)

Texas A&M Announces Nationally-Ranked Signing Class

The Texas A&M men's basketball program continues to draw some of the top talent from the Lone Star State to Aggieland as head coach Billy Kennedy has announced the signing of four outstanding student-athletes to National Letters of Intent.

The Aggies' 2017 class is ranked as high as 14th nationally by 247Sports and Scout.com

2017 TEXA	IS A&N	I RECRU	ITING (CLASS (AS OF 11/16)	
<u>Name</u>	Pos.	<u>Ht.</u>	Wt.	<u>Hometown</u>	
Jay Jay Chandler	G	6-4	175	Katy, Texas	
Savion Flagg	G/F	6-7	200	Alvin, Texas	
Isiah Jasey	С	6-9	220	Killeen, Texas	
T.J. Starks	G	6-2	185	Lancaster, Texas	



JAY JAY CHANDLER

G • Katy, Texas (Cinco Ranch HS) 4-Star Prospect (247 Sports, ESPN, Rivals, Scout)

4-Star Prospect (247 Sports, ESPN, Rivals

ESPN - No. 8 Prospect in TX

A consensus four-star prospect, Chandler is regarded as the eighth-best recruit in the state of Texas by ESPN. The 6-foot-4 guard was named Class 6A All-State by the Texas Association of Basketball Coaches after leading the Cougars in scoring at 19.4 points per contest as a junior. He also averaged 7.2 rebounds, 3.5 assists and 2.5 steals per game while shooting 49 percent from the field last season.

SAVION FLAGG

G/F • 6-7 • Alvin, Texas (Alvin HS)

4-Star Prospect (247 Sports, ESPN, Rivals, Scout)

ESPN - No. 3 Prospect in TX (73rd overall)

A member of ESPN's elite Top 100 list, Flagg is regarded as a consensus four-start prospect who is rated as the fourth best prospect in the state of Texas by ESPN as well as the 73rd overall prospect nationally. Additionally, he is regarded as the 55th recruit nationally by Scout and No. 57 by Rivals.

T.J. STARKS

G • 6-2 • Lancaster, Texas (Lancaster HS)

4-Star Prospect (247 Sports, Rivals, Scout)

247 Sports - No. 8 Prospect in TX (97th overall)

Described as an attacking, offensive-minded point guard, Starks is regarded as a four-star prospect by 247 Sports, Rivals and Scout with Scout regarding him as the top point guard prospect in the state of Texas.

ISIAH JASEY

F/C • 6-9 Killeen, Texas (Sunrise Christian [Wichita, Kan.])

4-Star Prospect (ESPN)

3-Star Prospect (247 Sports, Rivals, Scout)

ESPN - No. 7 Prospect in TX

Jasey is regarded as a four-star recruit by ESPN, which slots him as the eighth-best prospect in the Lone Star State. The 6-foot-9 center is considered an immediate impact player on the defensive end with his ability to rebound and block shots.

THE LAST TIME

Scored 100 Points	
Shot 60 Percent From the Field	
Shot Under 30 Percent From the Field	
Shot 50 Percent From 3-Point Range (more than 10 attempts) 57.9% at South Carolina, 1/7/17	
Did Not Make a 3-Pointer0-for-13 vs Hartford, 1/3/15	
Had 40 Free Throw Attempts	
Made 30 Free Throws	
Had 50 Rebounds	
Had 30 Assists	
Had 15 Steals	
Had 10 Blocked Shots	
Had Four Players Score in Double Figures	
Had Five Players Score in Double Figures	
Had Two Players Score 20 PointsAlex Caruso (25) & Danuel House (20) vs UNI, 3/20/16	
Had 30 Fouls	
Had 30 Turnovers	

Won on a (true) Buzzer Beater 79-77 (OT) on a put-back by Tyler Davis vs Kentucky, 2/20/16

a Texas A&M Player...

·····	
Had a Double Double	Robert Williams at South Carolina, 1/7/17
Had a Triple Double	Bernard King (20 pts/10 reb/10 ast) vs Texas Tech, 1/9/02
Scored 40 Points	
Scored 30 Points	
Made 5 Three-Pointers	
Had 20 Rebounds	
Had 15 Rebounds	
Had 10 Assists	
Had 5 Steals	
Had 5 Blocks	
Made 10 Field Goals	
Had 20 Field Goal Attempts	
Made 10 Free Throws	
Had 15 Free Throw Attempts	
an Opposing Team	

an Opposing Team...

Scored 100 Points	100 (100-58) by Kentucky, 1/3/17
Shot 60 Percent From the Field	
Shot Under 30 Percent From the Field	
Had 40 Free Throw Attempts	
Made 30 Free Throws	
Had 50 Rebounds	
Had 30 Assists	
Had 15 Steals	
Had 10 Blocked Shots	
Had 30 Fouls	
Had 30 Turnovers	

an Opposing Player...

Had a Triple Double	Royce White of Iowa State (10 pts./18 reb./10 ast.), 1/7/12
Scored 40 Points	
Scored 30 Points	
Made 5 Three-Pointers	
Had 20 Rebounds	
Had 15 Rebounds	
Had 10 Assists	
Had 5 Steals	5, Keith Hornsby of LSU, 2/13/16
Had 5 Blocks	

OVERTIME GAMES

Overall Overtime Record	35-49 (0-0 This Season)
Home Overtime Record	
Reed Arena Overtime Record	
Road Overtime Record	
Double Overtime Record	7-12
Triple Overtime Record	0-2
Triple Overtime Record	0-1
Five-Overtime Record	0-1
Postseason Overtime Record	1-3
Last OT Played (1 OT)vs UNI @NCAA 1st Rd [Oklahor	na City] (W, 92-88, 5/20/16)
Last Double OT (2 OT) vs UNI @NCAA 1st Rd [Oklahon	na City] (W, 92-88, 5/20/16)
Last Triple OT (4 OT)vs Tenn	essee (L, 85-93, 2/23/13)

FREE-THROW PROFICIENCY

Player	1+1	3-Pt.	Crunch (4 gms)
Byers	0-0		0-0
Carlton	0-1	0-0	0-0
Collins	0-0		0-0
Davis	5-10	9-17	0-2
Eubanks	0-0	0-1	0-0
French	0-0		0-0
Gilder			
Hampton		1-2	0-0
Hogg	0-3		0-1
Miller			0-0
Nugent	0-0		0-0
Smith	0-1		0-0
Trocha-Morelos			0-0
Vila	0-3		0-0
Williams			0-0
A&M	13-29 (.448)	22-44 (.500)	2-6 (.333)
Opponent	11-18 (.611)	19-21 (.905)	11-14 (.786)

KEY: 1+1, first free throw of one-and-one; 3-Pt., free throw to complete 3-point (or 4-point) play; Crunch, free throws in final two minutes of games within 10 points and in overtime.

TEXAS A&M MISCELLANEOUS STATISTICS (SEASON / CAREER)

Player 10+ Points 20+ Points 30+ Points 10+ Reb. 15+ Reb. 10+ Assists Dunks 3-Pt. Plays Double-Doubles Byers -/- <th>Points</th> <th></th> <th>Assists</th>	Points		Assists
Carlton - / - <		/ -	
Collins 1 / 1 - / - <	- / -	/ -	- / -
Davis 11 / 32 3 / 3 - / - 3 / 5 - / - - / - 4 / 16 9 / 27 3 / 5 Eubanks - / - - / 1 - / - - / - - / - - / - - / - - / - - / - - / - - / - - / - - / - - / - - / - - / -	- / -	/-	- / -
Eubanks - / - <	- / -	/-	1 / 1
French - / - <t< th=""><th>7 / 11</th><th>11 7 / 18</th><th>1/1</th></t<>	7 / 11	11 7 / 18	1/1
Gilder 10 / 22 - / - - / - - / - - / - 4 / 7 4 / 9 - / - Hampton 3 / 64 1 / 18 - / 1 - / - - / - - / 1 - / - - / 1 Hogg 11 / 18 3 / 4 - / - 1 / 1 - / - - / - 3 / 9 2 / 3 1 / 1	- / -	/1	- / -
Hampton 3 / 64 1 / 18 - / 1 - / - - / 1 - / - - / 1 Hogg 11 / 18 3 / 4 - / - 1 / 1 - / - 3 / 9 2 / 3 1 / 1	- / -	/-	- / -
Hogg 11 / 18 3 / 4 - / - 1 / 1 - / / - 3 / 9 2 / 3 1 / 1	3/3	3 2/2	9 / 12
	1 / 1	1 - / -	2/2
Miller -/2 -/- -/- -/1 -/- 5/21 1/2 -/-	6/8	8 4/8	5/5
	- / 1	1 2/5	- / -
Nugent - / / / / / / / / -	- / -	/-	- / -
Smith - / - <th< th=""><th>- / -</th><th>/-</th><th>- / -</th></th<>	- / -	/-	- / -
Trocha-Morelos 6 / 16 - / / - 2 / 3 - / / - 7 / 25 1 / 7 - / 1	2 / 4	4 4/7	3 / 6
Vila -////////-	- / -	/-	- / -
Williams 11 / 11 - / / - 3 / 3 - / / - 24 / 24 4 / 4 3 / 3	- / -	- 4/4	1/1

RESULTS AND LEADERS

RECORD	OVERALL	HOME	AWAY	NEUTRAL
ALL GAMES	9-7	7-2	0-3	2-2
CONFERENCE				0-0
NON-CONFERENCE		6-1		2-2

DATE	OPPONENT	RESULT	SCORE	ATT.	HIGH POINTS	HIGH REBOUNDS	HIGH ASSISTS
NOV. 11	NORTHWESTERN STATE	W	72-44	7,539	Davis-16	Davis-10	Gilder-5
NOV. 14	AMERICAN	W	76-53	6,043	Davis-17	Hogg-9	Gilder-5
NOV. 18	SOUTHERN CALIFORNIA	L	65-63	8,749	Hogg-17	Davis-8	Gilder, Hampton-4
Nov. 24 †	vs. CSUN	W	95-73	3,816	Hogg-17	Gilder, Miller, Williams-7	Gilder-5
Nov. 25 †	vs. Virginia Tech	W	68-65	5,163	Hogg-17	Davis, Hogg, Williams-10	Gilder-7
Nov. 27 †	vs. #14 UCLA	L	74-67	4,221	Gilder-17	Trocha-Morelos-9	Hogg, Williams-4
DEC. 5	TAMU-CORPUS CHRISTI	W	86-69	6,275	Davis-25	Davis-8	Hogg-9
DEC. 7	DENVER	W	80-58	6,306	Hampton-21	Davis-8	Gilder-5
DEC. 10	SOUTH CAROLINA STATE	W	83-76	6,934	Davis-22	Davis-8	Gilder, Hogg-4
Dec. 17	vs. #19 Arizona	L	67-63	8,777	Davis-23	Davis, Trocha-Morelos-10	Trocha-Morelos-6
DEC. 21	ST. FRANCIS	W	81-58	9,207	Hogg-15	Williams-10	Hogg-5
DEC. 29 *	TENNESSEE	L	73-63	9,199	Hogg-21	Trocha-Morelos-12	Gilder, Hampton-3
Jan. 3 *	at #4 Kentucky	L	100-58	23,455	Davis, Gilder-13	Gilder-6	Five players-2
Jan. 7 *	at South Carolina	L	79-68	14,249	Hogg-25	Williams-14	Gilder-4
JAN. 11 *	LSU	W	92-62	8,033	Gilder, Trocha-Mirelos-14	Hogg, Miller-7	Collins-8
Jan. 14 *	at Mississippi State	L	67-59	8,588	Davis-16	Hogg, Trocha-Morelos-8	Trocha-Morelos-4
JAN. 17 *	ARKANSAS						
JAN. 21 *	GEORGIA						
Jan. 25 *	at Ole Miss						
Jan. 28 !	at West Virginia						
JAN. 31 *	VANDERBILT						
Feb. 4 *	at LSU						
FEB. 8 *	MISSOURI						
Tob 11 *	at Florida						

ILD. U	MISSOON
Feb. 11 *	at Florida
Feb. 16 *	at Vanderbilt
FEB. 18 *	AUBURN
Feb. 22 *	at Arkansas
FEB. 25 *	ALABAMA
Feb. 28 *	at Missouri

MAR 4 * KENTUCKY

† - Wooden Legacy (Fullerton/Anaheim, Calif.); * - SEC Conference Game; ! - SEC Tournament (Nashville, Tenn.)

ATTENDA	NCE					GAN	٩E		Т	OTALS	5		AVG/C	AME														
HOME						9			6	68,285			7,5	87														
SEC HOME						2				17,232			8,6	16														
AWAY						3			4	6,292			15,4	131														
NEUTRAL.						4				21,977			5,4	94														
OVERALL.						16	ò		1	36,554	1		8,5	35														
Margin	1	2	3	4	5	6	7	8	9	10	11	12	13	14	15	16	17	18	19	20	21	22	23	24	25	25+	30+	35+
Victory	-	1	-	-	-	-	1	-	-	-	-	-	-	-	-	-	1	-	-	-	-	2	2	-	-	1	1	-
Defeat	-	1	-	1	-	-	1	1	-	1	1	-	-	-	-	-	-	-	-	-	-	-	-	-	-	-	-	1
		Win:								Loss							oad/l										ral Lo	

2016-17 SEASON STATISTICS - ALL GAMES

	RECO	RD:			0	/ERA	LL	н	OME		A	WAY	,		NEU	TR/	۱L					
	ALL G	AMES				9-7			7-2			0-3			2.	-2		_				
		RENC				1-4			1-1			0-3				-0						
	NON-C	CONFE	RENC	E		8-3			6-1			0-0			2.	-2						
					T																	
	2				Total		3-Poir		F-Thro			Rebou										
##	Player	gp-gs	min	avg	fg-fga	fg%	3fg-fga	3fg%	ft-fta	ft%	off	def	tot	avg	pf	dq	a	to	blk	stl	pts	avg
34	Tyler Davis	16-16	374			.606	0-1	.000	53-85	.624	52	58	110	6.9	42	0	22	40	16	6	219	13.7
01	DJ Hogg	16-16	479	29.9	80-182	.440	37-91	.407	13-25	.520	22	62	84	5.3	32	0	54	48	17	15	210	13.1
03	Admon Gilder	16-15	489	30.6	69-149	.463	19-56	.339	32-44	.727	17	50	67	4.2	38	1	63	39	6	29	189	11.8
44	Robert Williams	16-3	339	21.2	73-117	.624	0-5	.000	24-39	.615	36	56	92	5.8	28	1	18	27	41	8	170	10.6
10	Tonny Trocha-Morelos	16-13	405	25.3	51-120	.425	14-47	.298	21-32	.656	31	54	85	5.3	24	0	29	14	11	6	137	8.6
05	JC Hampton	16-12	361	22.6	25-67	.373	18-46	.391	25-29	.862	3	27	30	1.9	29	0	32	19	0	5	93	5.8
42	Tavario Miller	16-1	201	12.6	26-51	.510	0-0	.000	15-31	.484	20	33	53	3.3	26	0	6	10	2	3	67	4.2
02	Eric Vila	14-0	177	12.6	11-39	.282	4-18	.222	9-15	.600	3	27	30	2.1	12	0	16	8	0	9	35	2.5
12	Chris Collins	13-4	186	14.3	10-23	.435	5-17	.294	3-4	.750	1	15	16	1.2	17	0	19	12	1	3	28	2.2
23	Caleb Smith	10-0	86	8.6	7-17	.412	1-5	.200	3-5	.600	1	10	11	1.1	6	0	6	3	0	2	18	1.8
00	Kobie Eubanks	9-0	55	6.1	3-15	.200	0-12	.000	0-3	.000	3	2	5	0.6	4	0	2	3	1	0	6	0.7
33	Chase Carlton	6-0	41	6.8	1-3	.333	0-1	.000	0-1	.000	0	3	3	0.5	8	0	6	1	0	1	2	0.3
22	Frank Byers	2-0	2	1.0	0-0	.000	0-0	.000	0-0	.000	0	1	1	0.5	0	0	0	0	0	0	0	0.0
11	Mark French	2-0	3	1.5	0-2	.000	0-1	.000	0-0	.000	0	0	0	0.0	1	0	0	1	0	0	0	0.0
20	Kyle Nugent	2-0	2	1.0	0-0	.000	0-0	.000	0-0	.000	0	0	0	0.0	0	0	0	0	0	0	0	0.0
	Team										31	16	47					4				
	Total	16	3200		439-922	.476	98-300	.327	198-313	.633	220	414	634	39.6	267	2	273	229	95	87 ⁻	1174	73.4
	Opponents	16	3200		377-952	.396	125-356	.351	204-278	.734	194	334	528	33.0	290	9	215	188	52	105 ′	1083	67.7

2016-17 SEASON STATISTICS - SEC GAMES ONLY

	RECO	RD:			ov	ERA	LL	н	ОМЕ		A	WAY	,	I	NEU	TRA	L	_				
	ALL G	AMES				1-4			1-1			0-3			0	-0						
	CONFE	ERENC	E			1-4			1-1			0-3			0	-0						
	NON-C	CONFE	RENC	E		0-0			0-0			0-0			0	-0						
					Total		3-Poir	nt	F-Thro	WC		Rebou	unds									
##	Player	gp-gs	min	avg	fg-fga	fg%	3fg-fga	3fg%	ft-fta	ft%	off	def	tot	avg	pf	dq	а	to	blk	stl	pts	avg
01	DJ Hogg	5-5	159	31.8	27-59	.458	11-24	.458	7-11	.636	7	23	30	6.0	9	0	12	26	4	5	72	14.4
03	Admon Gilder	5-4	140	28.0	18-43	.419	3-12	.250	14-19	.737	6	15	21	4.2	12	1	12	13	0	7	53	10.6
34	Tyler Davis	5-5	116	23.2	22-40	.550	0-0	.000	9-13	.692	9	17	26	5.2	16	0	5	19	2	1	53	10.6
44	Robert Williams	5-3	111	22.2	23-40	.575	0-2	.000	4-14	.286	13	18	31	6.2	13	1	2	13	13	1	50	10.0
10	Tonny Trocha-Morelos	5-2	134	26.8	13-40	.325	6-22	.273	6-9	.667	11	19	30	6.0	12	0	9	6	7	3	38	7.6
05	JC Hampton	5-1	90	18.0	6-16	.375	5-12	.417	11-12	.917	1	6	7	1.4	7	0	9	7	0	2	28	5.6
12	Chris Collins	4-4	112	28.0	7-12	.583	4-8	.500	2-2	1.000	0	9	9	2.3	8	0	14	7	0	1	20	5.0
42	Tavario Miller	5-1	65	13.0	7-12	.583	0-0	.000	4-8	.500	5	13	18	3.6	10	0	2	5	1	1	18	3.6
33	Chase Carlton	2-0	8	4.0	1-1	1.000	0-0	.000	0-0	.000	0	1	1	0.5	1	0	1	0	0	0	2	1.0
02	Eric Vila	3-0	25	8.3	0-3	.000	0-2	.000	2-2	1.000	1	4	5	1.7	2	0	3	0	0	0	2	0.7
23	Caleb Smith	3-0	17	5.7	1-3	.333	0-1	.000	0-0	.000	0	1	1	0.3	0	0	2	1	0	0	2	0.7
00	Kobie Eubanks	3-0	23	7.7	1-2	.500	0-1	.000	0-0	.000	1	0	1	0.3	2	0	1	2	0	0	2	0.7
	Team										10	4	14					4				
	Total	5	1000		126-271	.465	29-84	.345	59-90	.656	64	130	194	38.8	92	2	72	103	27	21	340	68.0
	Opponents	5	1000		128-303	.422	37-108	.343	88-116	.759	55	97	152	30.4	92	1	71	50	19	44	381	76.2

TEXAS A&M / OPPONENT GAME-BY-GAME STATS

		TOT/	4 <i>L</i> -	3-PTI	RS			REBOUN	DS							
Date	Texas A&M/Opponent	FG-FGA	Pct	3FG-FGA	Pct	FT-FTA	Pct	Off-Def-Tot	Avg	PF	Α	то	Blk	Stl	Pts	Avg
N 11	Texas A&M	28-61	.459	5-24	.208	11-22	.500	19-27-46	46.0	19	19	12	9	7	72	72.0
	Northwestern State	12-43	.279	5-13	.385	15-24	.625	9-20-29	29.0	21	8	18	1	7	44	44.0
N 14	Texas A&M	30-56	.536	6-14	.429	10-13	.769	9-26-35	40.5	15	17	14	6	5	76	74.0
	Northwestern State	21-60	.350	7-25	.280	4-7	.571	14-19-33	31.0	15	12	16	1	5	53	48.5
N 18	Texas A&M	24-63	.381	6-23	.261	9-16	.563	15-29-44	41.7	16	13	12	6	7	63	70.3
	USC	24-67	.358	5-26	.192	12-15	.800	17-30-47	36.3	15	10	11	5	6	65	54.0
N 24	Texas A&M	34-64	.531	8-19	.421	19-27	.704	17-29-46	42.8	21	21	12	8	9	95	76.5
	CSUN	24-64	.375	8-21	.381	17-24	.708	14-17-31	35.0	21	15	13	4	7	73	58.8
N 25	Texas A&M	30-65	.462	5-19	.263	3-8	.375	15-34-49	44.0	13	17	13	5	4	68	74.8
	Virginia Tech	22-60	.367	11-28	.393	10-13	.769	6-24-30	34.0	13	12	7	2	4	65	60.0
N 27	Texas A&M	26-65	.400	7-22	.318	8-15	.533	13-23-36	42.7	12	15	12	3	9	67	73.5
	^{#14} UCLA	28-59	.475	12-26	.462	6-13	.462	11-31-42	35.3	14	19	15	8	6	74	62.3
D 5	Texas A&M	31-57	.544	8-20	.400	16-24	.667	10-21-31	41.0	15	21	10	7	7	86	75.3
	A&M-Corpus Christi	28-68	.412	7-20	.350	6-6	1.000	19-20-39	35.9	21	13	16	4	3	69	63.3
D 5	Texas A&M	31-57	.544	8-20	.400	16-24	.667	10-21-31	41.0	15	21	10	7	7	86	75.3
	A&M-Corpus Christi	28-68	.412	7-20	.350	6-6	1.000	19-20-39	35.9	21	13	16	4	3	69	63.3
D 7	Texas A&M	28-56	.500	7-26	.269	17-24	.708	12-26-38	40.6	16	20	4	8	4	80	75.9
	Denver	19-54	.352	10-26	.385	10-15	.667	12-20-32	35.4	21	13	9	1	3	58	62.6
D 10	Texas A&M	28-51	.549	4-20	.200	23-37	.622	14-22-36	40.1	14	19	8	5	3	83	76.7
	South Carolina State	28-64	.438	12-23	.522	8-11	.727	14-18-32	35.0	26	16	8	3	6	76	64.1
D 17	Texas A&M	25-56	.446	3-10	.300	10-17	.588	15-22-37	39.8	20	18	14	3	5	63	75.3
	#19 Arizona	22-55	.400	3-15	.200	20-24	.833	13-22-35	35.0	16	14	9	4	10	67	64.4
D 21	Texas A&M	29-57	.509	10-19	.526	13-20	.650	17-25-42	40.0	14	21	15	8	6	81	75.8
	Saint Francis	21-55	.382	8-25	.320	8-10	.800	10-16-26	34.2	15	12	16	0	4	58	63.8
D 29	Texas A&M	21-61	.344	5-17	.294	16-24	.667	18-26-44	40.3	18	10	16	2	3	63	74.8
	Tennessee	23-58	.397	7-26	.269	20-25	.800	9-28-37	34.4	23	16	10	9	5	73	64.6
J 3	Texas A&M	21-47	.447	6-13	.462	10-17	.588	9-19-28	39.4	23	12	25	7	2	58	73.5
	^{#4} Kentucky	33-63	.524	13-25	.520	21-26	.808.	13-17-30	34.1	16	16	9	3	10	100	67.3
J 7	Texas A&M	27-51	.529	11-19	.579	3-5	.600	12-25-37	39.2	15	16	25	4	3	68	73.1
	South Carolina	28-70	.400	9-25	.360	14-17	.824	17-13-30	33.8	10	14	6	2	11	79	68.1
J 11	Texas A&M	34-60	.567	6-21	.286	18-24	.750	10-37-47	39.7	17	24	15	11	8	92	74.3
	LSU	25-68	.368	3-14	.214	9-18	.500	12-20-32	33.7	22	14	12	0	7	62	67.7
J 11	Texas A&M	23-52	.442	1-14	.071	12-20	.600	15-23-38	39.6	19	10	22	3	5	59	73.4
	Mississippi State	19-44	.432	5-18	.278	24-30	.800	4-19-23	33.0	21	11	13	5	11	67	67.7
TEXA	S A&M	439-922	.476	98-300	.327	198-313	.633	220-414-634	39.6	267	273	229	95	87	1174	73.4
OPPO	NENTS	377-952	.396	125-356	.351	204-278	.734	194-334-528	33.0	290	215	188	52	105	1083	67.7

POINTS - REBOUNDS - ASSISTS

				00	01	02	03	05	10	11
Opponent	Date	Score		EUBANKS,KO	HOGG,DJ	VILA,ERIC	GILDER,ADM	HAMPTON, JC	TROCHA-MOR	FRENCH,MAR
NORTHWESTERN STATE	11/11/16	72-44	W	2-1-0	7-4-3	5-5-3	8-4-5	6-1-2	11-4-1	DNP
AMERICAN	11/14/16	76-53	W	0-2-0	12-9-4	8-3-2	9-5-5	7-2-1	0-1-0	DNP
USC	11/18/16	63-65	L	DNP	17-5-1	0-3-0	8-4-4	2-3-4	15-7-1	DNP
vs CSUN	11/24/16	95-73	W	0-0-0	25-3-3	6-4-2	17-7-5	9-2-1	9-2-2	0-0-0
vs Virginia Tech	11/25/16	68-65	W	DNP	17-10-4	3-0-1	14-3-7	0-4-1	7-5-0	DNP
vs UCLA	11/27/16	67-74	L	DNP	8-6-4	0-0-0	17-5-3	3-1-2	11-9-1	DNP
A&M CORPUS CHRISTI	12/05/16	86-69	W	DNP	7-3-9	4-0-0	17-2-6	2-2-1	13-1-2	DNP
DENVER	12/07/16	80-58	W	2-0-1	5-3-4	5-4-1	7-4-5	21-2-2	15-5-3	0-0-0
SOUTH CAROLINA STATE	12/10/16	83-76	W	0-0-0	15-6-4	0-4-0	16-6-4	3-2-3	9-5-2	DNP
vs Arizona	12/17/16	63-67	L	DNP	10-0-1	0-1-3	13-5-3	2-3-3	0-10-6	DNP
SAINT FRANCIS	12/21/16	81-58	W	0-1-0	15-5-5	2-1-1	10-1-4	10-1-3	9-6-2	DNP
TENNESSEE	12/29/16	63-73	L	DNP	21-5-2	DNP	14-5-3	11-3-3	3-12-1	DNP
at Kentucky	01/03/17	58-100	L	DNP	3-4-2	2-1-1	13-6-2	3-0-0	6-4-2	DNP
at South Carolina	01/07/17	68-79	L	0-1-1	25-6-3	DNP	6-7-4	5-0-3	6-0-1	DNP
LSU	01/11/17	92-62	W	2-0-0	10-7-2	0-3-2	14-2-3	9-3-3	14-6-1	DNP
at Mississippi State	01/14/17	59-67	L	0-0-0	13-8-3	0-1-0	6-1-0	0-1-0	9-8-4	DNP
				12	20	22	23	33	34	42
Opponent	Date	Score		COLLINS,CH	NUGENT,KYL	BYERS, FRAN	SMITH,CALE	CARLTON,CH	DAVIS,TYLE	MILLER, TAV
NORTHWESTERN STATE	11/11/16									
AMERICAN		72-44	W	0-1-0	DNP	DNP	6-1-0	0-0-2	16-10-2	5-7-0
	11/14/16	76-53	W	DNP	DNP	DNP	6-1-1	0-1-0	17-4-1	7-3-1
USC	11/18/16	76-53 63-65	W L	DNP DNP	DNP DNP	DNP DNP	6-1-1 0-1-0	0-1-0 DNP	17-4-1 8-8-3	7-3-1 2-0-0
USC vs CSUN	11/18/16 11/24/16	76-53 63-65 95-73	W L W	DNP DNP 2-1-0	DNP DNP 0-0-0	DNP DNP 0-0-0	6-1-1 0-1-0 0-5-2	0-1-0 DNP 0-1-3	17-4-1 8-8-3 8-4-3	7-3-1 2-0-0 8-7-0
USC vs CSUN vs Virginia Tech	11/18/16 11/24/16 11/25/16	76-53 63-65 95-73 68-65	W L	DNP DNP 2-1-0 0-1-0	DNP DNP 0-0-0 DNP	DNP DNP 0-0-0 DNP	6-1-1 0-1-0 0-5-2 0-1-0	0-1-0 DNP 0-1-3 DNP	17-4-1 8-8-3 8-4-3 12-10-3	7-3-1 2-0-0 8-7-0 2-3-0
USC vs CSUN vs Virginia Tech vs UCLA	11/18/16 11/24/16 11/25/16 11/27/16	76-53 63-65 95-73 68-65 67-74	W L W	DNP DNP 2-1-0 0-1-0 0-0-0	DNP DNP 0-0-0 DNP DNP	DNP DNP 0-0-0 DNP DNP	6-1-1 0-1-0 0-5-2 0-1-0 DNP	0-1-0 DNP 0-1-3 DNP DNP	17-4-1 8-8-3 8-4-3 12-10-3 16-8-1	7-3-1 2-0-0 8-7-0 2-3-0 0-0-0
USC vs CSUN vs Virginia Tech vs UCLA A&M CORPUS CHRISTI	11/18/16 11/24/16 11/25/16 11/27/16 12/05/16	76-53 63-65 95-73 68-65 67-74 86-69	W L W W	DNP DNP 2-1-0 0-1-0 0-0-0 6-2-0	DNP DNP 0-0-0 DNP DNP DNP	DNP DNP 0-0-0 DNP DNP DNP	6-1-1 0-1-0 0-5-2 0-1-0 DNP DNP	0-1-0 DNP 0-1-3 DNP DNP DNP	17-4-1 8-8-3 8-4-3 12-10-3 16-8-1 25-8-0	7-3-1 2-0-0 8-7-0 2-3-0 0-0-0 4-4-1
USC vs CSUN vs Virginia Tech vs UCLA	11/18/16 11/24/16 11/25/16 11/27/16	76-53 63-65 95-73 68-65 67-74 86-69 80-58	W L W W	DNP DNP 2-1-0 0-1-0 0-0-0 6-2-0 0-0-2	DNP DNP 0-0-0 DNP DNP DNP 0-0-0	DNP DNP 0-0-0 DNP DNP DNP 0-1-0	6-1-1 0-1-0 0-5-2 0-1-0 DNP DNP 2-1-0	0-1-0 DNP 0-1-3 DNP DNP DNP DNP	17-4-1 8-8-3 8-4-3 12-10-3 16-8-1 25-8-0 7-8-0	7-3-1 2-0-0 8-7-0 2-3-0 0-0-0 4-4-1 9-3-0
USC vs CSUN vs Virginia Tech vs UCLA A&M CORPUS CHRISTI DENVER SOUTH CAROLINA STATE	11/18/16 11/24/16 11/25/16 11/27/16 12/05/16 12/07/16 12/10/16	76-53 63-65 95-73 68-65 67-74 86-69 80-58 83-76	W W W L W	DNP 2-1-0 0-1-0 0-0-0 6-2-0 0-0-2 0-1-1	DNP DNP 0-0-0 DNP DNP DNP 0-0-0 DNP	DNP DNP 0-0-0 DNP DNP 0-1-0 DNP	6-1-1 0-1-0 0-5-2 0-1-0 DNP DNP 2-1-0 DNP	0-1-0 DNP 0-1-3 DNP DNP DNP DNP DNP	17-4-1 8-8-3 8-4-3 12-10-3 16-8-1 25-8-0 7-8-0 22-8-2	7-3-1 2-0-0 8-7-0 2-3-0 0-0-0 4-4-1 9-3-0 3-1-2
USC vs CSUN vs Virginia Tech vs UCLA A&M CORPUS CHRISTI DENVER	11/18/16 11/24/16 11/25/16 11/27/16 12/05/16 12/07/16	76-53 63-65 95-73 68-65 67-74 86-69 80-58 83-76 63-67	W W W L W W	DNP 2-1-0 0-1-0 0-0-0 6-2-0 0-0-2 0-1-1 0-0-0	DNP DNP 0-0-0 DNP DNP 0-0-0 DNP DNP DNP	DNP DNP 0-0-0 DNP DNP 0-1-0 DNP DNP DNP	6-1-1 0-1-0 0-5-2 0-1-0 DNP 2-1-0 DNP DNP	0-1-0 DNP 0-1-3 DNP DNP DNP DNP	17-4-1 8-8-3 8-4-3 12-10-3 16-8-1 25-8-0 7-8-0 22-8-2 21-10-2	7-3-1 2-0-0 8-7-0 2-3-0 0-0-0 4-4-1 9-3-0 3-1-2 0-2-0
USC vs CSUN vs Virginia Tech vs UCLA A&M CORPUS CHRISTI DENVER SOUTH CAROLINA STATE	11/18/16 11/24/16 11/25/16 11/27/16 12/05/16 12/07/16 12/10/16 12/17/16 12/21/16	76-53 63-65 95-73 68-65 67-74 86-69 80-58 83-76 63-67 81-58	W L W L W W W	DNP 2-1-0 0-1-0 0-0-0 6-2-0 0-0-2 0-1-1 0-0-0 0-1-2	DNP DNP DNP DNP DNP DNP 0-0-0 DNP DNP DNP DNP	DNP DNP O-0-0 DNP DNP DNP 0-1-0 DNP DNP DNP DNP	6-1-1 0-1-0 0-5-2 0-1-0 DNP DNP 2-1-0 DNP DNP 2-0-1	0-1-0 DNP 0-1-3 DNP DNP DNP DNP DNP DNP 0-0-0	17-4-1 8-8-3 8-4-3 12-10-3 16-8-1 25-8-0 7-8-0 22-8-2 21-10-2 14-6-0	7-3-1 2-0-0 8-7-0 2-3-0 0-0-0 4-4-1 9-3-0 3-1-2 0-2-0 9-5-0
USC vs CSUN vs Virginia Tech vs UCLA A&M CORPUS CHRISTI DENVER SOUTH CAROLINA STATE vs Arizona	11/18/16 11/24/16 11/25/16 11/27/16 12/05/16 12/07/16 12/10/16 12/17/16 12/21/16 12/29/16	76-53 63-65 95-73 68-65 67-74 86-69 80-58 83-76 63-67 81-58 63-73	W W W L W W W	DNP 2-1-0 0-1-0 0-0-0 6-2-0 0-0-2 0-1-1 0-0-0 0-1-2 DNP	DNP DNP DNP DNP DNP DNP DNP DNP DNP DNP	DNP DNP O-0-0 DNP DNP DNP O-1-0 DNP DNP DNP DNP DNP	6-1-1 0-1-0 0-5-2 0-1-0 DNP DNP 2-1-0 DNP DNP 2-0-1 0-0-0	0-1-0 DNP 0-1-3 DNP DNP DNP DNP DNP DNP	17-4-1 8-8-3 8-4-3 12-10-3 16-8-1 25-8-0 7-8-0 22-8-2 21-10-2 14-6-0 6-9-1	7-3-1 2-0-0 8-7-0 2-3-0 0-0-0 4-4-1 9-3-0 3-1-2 0-2-0 9-5-0 2-3-0
USC vs CSUN vs Virginia Tech vs UCLA A&M CORPUS CHRISTI DENVER SOUTH CAROLINA STATE vs Arizona SAINT FRANCIS	11/18/16 11/24/16 11/25/16 11/27/16 12/05/16 12/07/16 12/10/16 12/17/16 12/21/16	76-53 63-65 95-73 68-65 67-74 86-69 80-58 83-76 63-67 81-58	W W W U W W W U U U	DNP 2-1-0 0-1-0 0-0-0 6-2-0 0-0-2 0-1-1 0-0-0 0-1-2	DNP DNP DNP DNP DNP DNP 0-0-0 DNP DNP DNP DNP	DNP DNP O-0-0 DNP DNP DNP 0-1-0 DNP DNP DNP DNP	6-1-1 0-1-0 0-5-2 0-1-0 DNP DNP 2-1-0 DNP DNP 2-0-1	0-1-0 DNP 0-1-3 DNP DNP DNP DNP DNP DNP 0-0-0	17-4-1 8-8-3 8-4-3 12-10-3 16-8-1 25-8-0 7-8-0 22-8-2 21-10-2 14-6-0	7-3-1 2-0-0 8-7-0 2-3-0 0-0-0 4-4-1 9-3-0 3-1-2 0-2-0 9-5-0
USC vs CSUN vs Virginia Tech vs UCLA A&M CORPUS CHRISTI DENVER SOUTH CAROLINA STATE vs Arizona SAINT FRANCIS TENNESSEE	11/18/16 11/24/16 11/25/16 11/27/16 12/05/16 12/07/16 12/10/16 12/17/16 12/21/16 12/29/16	76-53 63-65 95-73 68-65 67-74 86-69 80-58 83-76 63-67 81-58 63-73	W W W U W W U U U	DNP 2-1-0 0-1-0 0-0-0 6-2-0 0-0-2 0-1-1 0-0-0 0-1-2 DNP	DNP DNP DNP DNP DNP DNP DNP DNP DNP DNP	DNP DNP O-0-0 DNP DNP DNP O-1-0 DNP DNP DNP DNP DNP	6-1-1 0-1-0 0-5-2 0-1-0 DNP DNP 2-1-0 DNP DNP 2-0-1 0-0-0	0-1-0 DNP 0-1-3 DNP DNP DNP DNP DNP DNP 0-0-0 DNP	17-4-1 8-8-3 8-4-3 12-10-3 16-8-1 25-8-0 7-8-0 22-8-2 21-10-2 14-6-0 6-9-1	7-3-1 2-0-0 8-7-0 2-3-0 0-0-0 4-4-1 9-3-0 3-1-2 0-2-0 9-5-0 2-3-0
USC vs CSUN vs Virginia Tech vs UCLA A&M CORPUS CHRISTI DENVER SOUTH CAROLINA STATE vs Arizona SAINT FRANCIS TENNESSEE at Kentucky	11/18/16 11/24/16 11/25/16 11/27/16 12/05/16 12/07/16 12/10/16 12/17/16 12/21/16 12/29/16 01/03/17	76-53 63-65 95-73 68-65 67-74 86-69 80-58 83-76 63-67 81-58 63-73 58-100	W L W W W W L W L L	DNP 2-1-0 0-1-0 0-0-0 6-2-0 0-0-2 0-1-1 0-0-0 0-1-2 DNP 5-3-1	DNP DNP DNP DNP DNP 0-0-0 DNP DNP DNP DNP DNP DNP DNP	DNP DNP DNP DNP DNP 0-1-0 DNP DNP DNP DNP DNP DNP	6-1-1 0-1-0 0-5-2 0-1-0 DNP 2-1-0 DNP 2-1-0 DNP 2-0-1 0-0-0 2-0-0	0-1-0 DNP 0-1-3 DNP DNP DNP DNP DNP DNP 0-0-0 DNP 0-0-1-1	17-4-1 8-8-3 8-4-3 12-10-3 16-8-1 25-8-0 7-8-0 22-8-2 21-10-2 14-6-0 6-9-1 13-2-2	7-3-1 2-0-0 8-7-0 2-3-0 0-0-0 4-4-1 9-3-0 3-1-2 0-2-0 9-5-0 2-3-0 3-3-1

STARTING LINEUPS

DATE	OPPONENT	1	2	3	4	5	W-L	FIRST OFF BENCH
Nov. 11	NORTHWESTERN STATE	Gilder	Hampton	Hogg	Trocha-Morelos	Davis	1-0	Williams (1 st - 17:01)
Nov. 14	AMERICAN	Gilder	Hampton	Hogg	Trocha-Morelos	Davis	2-0	Williams (1 st - 16:13)
Nov. 18	USC	Gilder	Hampton	Hogg	Trocha-Morelos	Davis	2-1	Vila/Williams (1 st - 13:08)
Nov. 24	vs. CSUN	Gilder	Hampton	Hogg	Trocha-Morelos	Davis	3-1	SmithVila (1 st - 14:19)
Nov. 25	vs. Virginia Tech	Gilder	Hampton	Hogg	Trocha-Morelos	Davis	4-1	Collins/Williams (1 st - 14:01)
Nov. 27	vs. ^{#14} UCLA	Gilder	Hampton	Hogg	Trocha-Morelos	Davis	4-2	Vila/Williams (1 st - 12:35)
Dec. 5	A&M-CORPUS CHRISTI	Gilder	Hampton	Hogg	Trocha-Morelos	Davis	5-2	Williams (1 st - 14:05)
Dec. 7	DENVER	Gilder	Hampton	Hogg	Trocha-Morelos	Davis	6-2	Williams (1 st - 15:51)
Dec. 10	SOUTH CAROLINA STATE	Gilder	Hampton	Hogg	Trocha-Morelos	Davis	7-2	Vila/Williams (1 st - 12:24)
Dec. 17	vs. ^{#19} Arizona	Gilder	Hampton	Hogg	Trocha-Morelos	Davis	7-3	Williams (1 st - 14:16)
Dec. 21	SAINT FRANCIS	Gilder	Hampton	Hogg	Trocha-Morelos	Davis	8-3	Williams (1 st - 15:55)
Dec. 29	TENNESSEE	Gilder	Hampton	Hogg	Trocha-Morelos	Davis	8-4	Williams (1 st - 15:53)
Jan. 3	at #6 Kentucky	Gilder	Collins	Hogg	Miller	Davis	0-1	Hampton, Trocha-Morelos (1st - 15:57)
Jan. 7	at South Carolina	Gilder	Collins	Hogg	Williams	Davis	0-1	Trocha-Morelos (1 st - 14:54)
Jan. 11	LSU	Gilder	Collins	Hogg	Williams	Davis	1-1	Trocha-Morelos (1 st - 15:14)
Jan. 14	at Mississippi State	Collins	Hogg	Trocha-Morelos	Williams	Davis	0-1	Hampton (1 st - 15:54)

Starting Combinations: 4

1st Off Bench Leader: Williams (11), Vila (4), Trocha-Morelos (3), Hampton (2), Smith (2), Collins (1) // (i) - indicates injury substitution

TECHNICALS / FOUL OUTS

DATE	OPPONENT	RESULT	A&M TECH (1)	OPP TECH (0)	A&M DQ (2)	OPP DQ (6)
Nov. 11	NW STATE	W, 72-44	_	_	_	Joseph (2 nd , 5:10)
Nov. 14	AMERICAN	W, 76-53	_	_	_	
Nov. 18	USC	L, 65-63	_	_	_	
Nov. 24	vs CSUN	W, 95-73	-	-	_	Johns (2 nd , 12:28)
Nov. 25	vs Virginia Tech	W, 68-65	_	_	_	
Nov. 27	vs #14 UCLA	L, 74-67	Williams (2 nd , 13:20)	_	_	-
Dec. 5	A&M-CORPUS CHRISTI	W, 86-69	_	_	_	Thomas (2 nd , 2:46)
Dec. 7	DENVER	W, 80-58	_	_	_	Amigo (2 nd , 9:23); Mackey (2 nd , 6:40)
Dec. 10	SOUTH CAROLINA ST	W, 83-76	_	_	_	Riley (2 nd , 1:56)
Dec. 17	vs #19 Arizona	L, 67-63	_	_	_	-
Dec. 21	SAINT FRANCIS	W, 81-58	_	_	_	-
Dec. 29	TENNESSEE	L, 73-63	_	_	_	_
Jan. 3	at #6 Kentucky	L, 100-58	_	_	Gilder (2 nd , 9:42)	_
Jan. 7	at South Carolina	L, 79-68	_	_	_	_
Jan. 11	LSU	W, 92-62	_	_	_	_
Jan. 14	at Mississippi State	L, 67-59	_	_	Williams (2 nd , 0:34)	_

SEASON SUPERLATIVES

TEXAS A&M

TEAM GAME HIGHS

Points	95	vs CSUN (11/24/16)
Field Goals Made	34	vs LSU (1/11/17)
		vs CSUN (11/24/16)
Field Goal Att.	65	vs UCLA (11/27/16)
		vs Virginia Tech (11/25/16)
Field Goal Pct	.567 (34-60)	vs LSU (1/11/17)
3-Point FG Made	11	vs South Carolina (1/7/17)
3-Point FG Att.	26	vs Denver (12/7/16)
3-Pt FG Pct	.579 (11-19)	vs Saint Francis (12/21/16)
Free Throws Made	23	vs SC State (12/10/16)
Free Throw Att.	37	vs SC State (12/10/16)
Free Throw Pct	.769 (10-13)	vs American (11/14/16)
Rebounds	49	vs Virginia Tech (11/25/16)
Assists	24	vs LSU (1/11/17)
Steals	9	vs UCLA (11/27/16)
		vs CSUN (11/24/16)
Blocked Shots	11	vs LSU (1/11/17)
Turnovers	25	vs South Carolina (1/7/17)
		vs Kentucky (1/3/17)
Fouls	23	vs Kentucky (1/3/17)

TEAM GAME LOWS

Points	58	vs Kentucky (1/3/17)
Field Goals Made	21	vs Kentucky (1/3/17)
		vs Tennessee (12/29/16)
Field Goal Att.	47	vs Kentucky (1/3/17)
Field Goal Pct	.344 (21-61)	vs Tennessee (12/29/16)
3-Point FG Made	1	vs Mississippi State (1/14/17)
3-Point FG Att.	10	vs Arizona (12/17/16)
3-Pt FG Pct	.071 (1-14)	vs Mississippi State (1/14/17)
Free Throws Made	3	vs South Carolina (1/7/17)
		vs Virginia Tech (11/25/16)
Free Throw Att.	5	at South Carolina (1/7/17)
Free Throw Pct	.375 (3-8)	vs Virginia Tech (11/25/16)
Rebounds	28	vs Kentucky (1/3/17)
Assists	10	vs Mississippi State (1/14/17)
		vs Tennessee (12/29/16)
Steals	2	vs Kentucky (1/3/17)
Blocked Shots	2	vs Tennessee (12/29/16)
Turnovers	4	vs Denver (12/7/16)
Fouls	12	vs UCLA (11/27/16)

PLAYER GAME HIGHS

Points	25	DJ Hogg vs South Carolina (1/7/17)
		Tyler Davis vs A&M Corpus Christi (12/5/16)
		DJ Hogg vs CSUN (11/24/16)
Field Goals Made	9 tl	hree times, last by DJ Hogg vs South Carolina (1/7/17)
Field Goal Att.	18	DJ Hogg vs UCLA (11/27/16)
FG Pct (min 5 made)	1.000 (6-	6) Tonny Trocha-Morelos vs Denver (12/7/16)
	(5-5)	Robert Williams vs South Carolina State (12/10/16)
3-Point FG Made	7	DJ Hogg vs South Carolina (1/7/17)
3-Point FG Att.	11	DJ Hogg vs USC (11/18/16)
3-Pt FG Pct (min 5 made)	0.778 (7-	9) DJ Hogg vs South Carolina (1/7/17)
Free Throws Made	7	Admon Gilder vs LSU (1/11/17)
		Tyler Davis vs A&M Corpus Christi (12/5/16)
Free Throw Att.	13	Tyler Davis vs SC State (12/10/16)
FT Pct (min 5 made)	1.000 (6-	6) JC Hampton vs LSU (1/11/17)
Rebounds	14	Robert Williams vs South Carolina (1/7/17)
Assists	9	DJ Hogg vs A&M Corpus Christi (12/5/16)
Steals	4	Admon Gilder vs USC (11/18/16)
Blocked Shots	5	Robert Williams vs Northwestern State (11/11/16)

OPPONENTS

TEAM GAME HIGHS

Points	100	Kentucky (1/3/17)
Field Goals Made	33	Kentucky (1/3/17)
Field Goal Att.	70	South Carolina (1/7/17)
Field Goal Pct	.524 (33-63)	UCLA (11/27/16)
3-Point FG Made	13	Kentucky (1/3/17)
3-Point FG Att.	28	Virginia Tech (11/25/16)
3-Pt FG Pct	.522 (12-23)	SC State (12/10/16)
Free Throws Made	24	Mississippi State (1/14/17)
Free Throw Att.	30	Mississippi State (1/14/17)
Free Throw Pct	1.000 (6-6)	A&M Corpus Christi (12/5/16)
Rebounds	47	USC (11/18/16)
Assists	19	UCLA (11/27/16)
Steals	11	Mississippi State (1/14/17)
		South Carolina (1/7/17)
Blocked Shots	9	Tennessee (12/29/16)
Turnovers	18	Northwestern State (11/11/16)
Fouls	26	SC State (12/10/16)

TEAM GAME LOWS

Points	44	Northwestern State (11/11/16)
Field Goals Made	12	Northwestern State (11/11/16)
Field Goal Att.	43	Northwestern State (11/11/16)
Field Goal Pct	.279 (12-43)	Northwestern State (11/11/16)
3-Point FG Made	3	LSU (1/11/17)
		Arizona (12/17/16)
3-Point FG Att.	13	Northwestern State (11/11/16)
3-Pt FG Pct	.192 (5-26)	USC (11/18/16)
Free Throws Made	4	American (11/14/16)
Free Throw Att.	6	A&M Corpus Christi (12/5/16)
Free Throw Pct	.462 (6-13)	UCLA (11/27/16)
Rebounds	23	Mississippi State (1/14/17)
Assists	8	Northwestern State (11/11/16)
Steals	3	Denver (12/7/16)
		A&M Corpus Christi (12/5/16)
Blocked Shots	0	LSU (1/11/17)
		Saint Francis (12/21/16)
Turnovers	6	South Carolina (1/7/17)
Fouls	10	South Carolina (1/7/17)

PLAYER GAME HIGHS

Points	26	Malik Monk of Kentucky (1/3/17)
Field Goals Made	9	Eric Eaves of SC State (12/10/16)
Field Goal Att.	16 thre	e times, last by Sindarius Thornwell of South Carolina (1/7/17)
FG Pct (min 5 made)	.750 (6-8)	Rakym Felder of South Carolina (1/7/17)
3-Point FG Made	6	twice, last by Edward Stephens vs SC State (12/10/16)
3-Point FG Att.	11	twice, last by Edward Stephens vs SC State (12/10/16)
3-Pt FG Pct (min 3 made)	1.000 (3-3)	Rakym Felder of South Carolina (1/7/17)
	(3-3)	Isaiah Briscoe of Kentucky (1/3/17)
Free Throws Made	11	Lamar Peters of Mississippi State (1/14/17)
Free Throw Att.	11	Lamar Peters of Mississippi State (1/14/17)
FT Pct (min 6 made)	1.000 (11-11	.) Lamar Peters of Mississippi State (1/14/17)
	(8-8)	Lamonte Turner of Tennessee (12/29/16)
	(6-6)	Rawle Alkins of Arizona (12/17/16)
Rebounds	11	Elijah Stewart of USC (11/18/16)
Assists	10	Lonzo Ball of UCLA (11/27/16)
Steals	5	Lamar Peters of Mississippi State (1/14/17)
		Sindarius Thornwell of South Carolina (1/7/17)
		Kadeem Allen of Arizona (12/17/16)
Blocked Shots	6	Grant Williams of Tennessee (12/29/16)

ATM / 🕀 / 🛟

Game #1: A&M 72, Northwestern St. 44 (College Station) 11/11

Northwestern State 44 • 0-1															
Total 3-Ptr Rebounds															
##	Player		FG-FGA	FG-FGA	FT-FTA	Off	Def	Tot	PF	TP	A	то	Blk	Stl	Min
00	Tra'von Joseph	*	1-2	0-0	0-0	0	1	1	5	2	2	0	0	1	16
01	Iziahiah Sweeney	*	1-3	0-0	0-0	2	2	4	2	2	0	1	0	0	21
03	Devonte Hall	*	0-3	0-1	1-2	0	1	1	1	1	2	1	0	2	23
20	Ishmael Lane	*	3-10	0-0	2-4	2	2	4	1	8	1	5	1	0	24
23	Zeek Woodley	*	2-9	2-5	4-6	0	1	1	1	10	1	0	0	1	24
02	Josh Boyd		1-5	1-2	4-6	0	1	1	4	7	1	6	0	0	17
10	Reginald Kissoonlal		2-2	2-2	0-0	1	1	2	1	6	0	1	0	1	12
15	Malik Metoyer		0-2	0-0	2-2	0	2	2	2	2	0	1	0	0	15
21	Sabri Thompson		0-3	0-1	2-4	1	3	4	0	2	1	0	0	2	17
34	Jordan Bell		0-1	0-1	0-0	0	3	3	0	0	0	1	0	0	10
40	Tanner Hamilton		2-3	0-1	0-0	1	1	2	2	4	Ō	1	Õ	0	12
44	Bailey Walker		0-0	0-0	0-0	0	0	0	2	0	0	1	0	0	9
	Team					2	2	4	_	-				-	
	Totals		12-43	5-13	15-24	9	20	29	21	44	8	18	1	7	200
FG % 1st Half: 5-23 21.7% 2nd half: 7-20 35.0% Game: 12-43 27.9% Deadball 3FG % 1st Half: 4 04.0% 2nd half: 1-3 33.3% Game: 5-13 38.5% Rebounds FT % 1st Half: 7-8 35.0% 2nd half: 8-16 50.0% Game: 15-24 62.5% 4															
			Total	3-Ptr		Ret	วดมท	ds							
##	Player		EG-EGA	FG-FGA	FT-FTA	Off	Def	Tot	PF	TP	A	то	Blk	Sti	Min
01	DJ Hogg	*	3-8	1-5	0-0	2	2	4	2	7	3	1	1	2	25
03	Admon Gilder	*	3-7	2-4	0-0	2	2	4	2	8	5	3	0	0	24
05	JC Hampton	*	2-3	0-1	2-2	0	1	1	1	6	2	3	0	0	22
10	Tonny Trocha-Morelos		5-6	0-1	1-2	1	3	4	1	11	1	1	1	1	19
34	Tyler Davis	*	5-11	0-1	6-10	7	3	10	1	16	2	1	1	0	21
00	Kobie Eubanks		1-4	0-3	0-1	1	0	1	0	2	0	0	0	0	4
02	Eric Vila		2-7	1-5	0-1	1	4	5	2	5	3	Ő	õ	1	21
12	Chris Collins		0-2	0-2	0-0	0	1	1	3	0	0	2	0	0	8
23	Caleb Smith		2-4	1-2	1-2	0	1	1	2	6	0	0	0	1	13
33	Chase Carlton		0-0	0-0	0-1	0	Ō	0	1	0	2	0	0	1	10
42	Tavario Miller		2-4	0-0	1-3	3	4	7	3	5	0	0	1	1	13
44	Robert Williams		3-5	0-0	0-0	1	6	7	1	6	1	1	5	Ō	20
	Team		55		00	1	ŏ	1	-	0	-	-	5	Ū	20
	Totals		28-61	5-24	11-22	19	27	46	19	72	19	12	9	7	200
FG % 1st Half: 12-27 44.4% 2nd half: 16-34 47.1% Game: 28-61 45.9% Deadball 3FG % 1st Half: 1-9 11.1% 2nd half: 4-15 26.7% Game: 5-24 20.8% Rebounds FT % 1st Half: 8-13 61.5% 2nd half: 3-9 33.3% Game: 11-22 50.0% S Officials: Doug Shows, Byron Jarrett, Nathan Bemis Technical fouls: Northwestern State-None. Texas A&M-None. Attendance: 7539															
Sco	re by periods	1st	2nd Te	otal					In	o	ff	2nd	F	ast	
	thwestern State	21		14			Point		Paint	Τ/	0 0	Chanc	e Br	eak	Bench
	as A&M	33		72			NWS		8	1		7		0	21
		55	55 1				TAM	U	42	2	2	21	1	8	24

Game #3: USC 65, A&M 63 (College Station)

			Total	3-Ptr		Reb	our	ids _							
##	Player		FG-FGA	FG-FGA	FT-FTA	Off	Def	Tot	PF	TP	Α	то	Blk	Stl	Min
00	Shaqquan Aaron	*	2-7	0-3	0-0	0	0	0	2	4	1	2	1	1	19
04	Chimezie Metu	*	5-9	0-0	4-5	4	5	9	2	14	1	2	1	0	29
11	Jordan McLaughlin	*	6-13	1-4	0-0	1	4	5	2	13	4	1	0	0	35
25	Bennie Boatwrighrt	*	3-13	1-8	2-2	3	3	6	1	9	0	3	0	1	31
30	Elijah Stewart	*	4-14	2-6	1-2	5	6	11	4	11	2	2	1	0	33
01	Charles Buggs		0-0	0-0	0-0	0	1	1	2	0	0	1	0	0	5
02	Jonah Mathews		0-1	0-1	0-0	0	1	1	0	0	0	0	0	1	11
03	Harrison Henderson		0-0	0-0	0-0	0	0	0	0	0	0	0	0	0	1
22	De'Anthony Melton		3-7	1-4	1-2	2	4	6	0	8	2	0	1	3	23
31	Nick Rakocevic		1-3	0-0	4-4	0	0	0	2	6	0	0	1	0	13
	Team					2	6	8							
	Totals		24-67	5-26	12-15	17	30	47	15	65	10	11	5	6	200
	5 % 1st Half: 13-40 32.5%	2	i half: 11	-27 40.7		ne: 2		,	.8%						eadba
				-27 40.7			5-26).0%						eboun
			i half: 11			ne: 1			.0%						0
Te	xas A&M 63 • 2-1														

USC 65 • 3-0

10	AG AG 1 05 V 2-1														
			Total	3-Ptr		Reb	oun	ds							
##	Player		FG-FGA	FG-FGA	FT-FTA	Off	Def	Tot	PF	TP	Α	то	Blk	Stl	Min
01	DJ Hogg	*	6-16	5-11	0-0	3	2	5	1	17	1	1	2	1	35
03	Admon Gilder	*	2-10	0-5	4-7	0	4	4	3	8	4	1	0	4	39
05	JC Hampton	*	1-6	0-3	0-1	0	3	3	2	2	4	1	0	0	30
10	Tonny Trocha-Morelos	*	6-14	1-2	2-4	3	4	7	0	15	1	0	1	1	30
34	Tyler Davis	*	3-5	0-0	2-3	2	6	8	4	8	3	4	2	1	24
02	Eric Vila		0-1	0-0	0-0	0	3	3	1	0	0	3	0	0	8
23	Caleb Smith		0-1	0-0	0-0	0	1	1	0	0	0	0	0	0	7
42	Tavario Miller		1-1	0-0	0-0	0	0	0	1	2	0	0	0	0	10
44	Robert Williams		5-9	0-2	1-1	2	5	7	4	11	0	2	1	0	17
	Team					5	1	6							
	Totals		24-63	6-23	9-16	15	29	44	16	63	13	12	6	7	200
FG % 1st Half: 10-29 34.5% 2nd half: 14-34 41.2% Game: 24-63 38.1% Deadball 3FG % 1st Half: 2-8 25.0% 2nd half: 4-15 26.7% Game: 6-23 26.1% Rebounds FT % 1st Half: 7-10 70.0% 2nd half: 2-6 33.3% Game: 9-16 56.3% 1															
Officials: Mike Reed, Mike Scypher, Randy McCall Technical fouls: USC-None. Texas A&M-None. Attendance: 8749															
See	na hu naulada d	-	2 T.						T	~	cc	2	-		

Score by periods	1st	2nd	Total		In	Off	2nd	Fast	
USC	31	34	65	Points USC	Paint	T/0	Chance	Break	1
Texas A&M	29	34	63	TAMU	32 30	8	21	6	

Game #2: A&M 76, American 53 (College Station)

	nerican 53 • 0-2														
			Total	3-Ptr		Reb	oun	ds							
##	Player		FG-FGA	FG-FGA	FT-FTA	Off	Def	Tot	PF	TP	А	то	Blk	Stl	Min
00	Sa'eed Nelson	*	4-8	0-2	4-7	1	1	2	3	12	5	2	0	2	31
02	Delante Jones	*	8-16	2-5	0-0	3	4	7	0	18	1	7	0	0	32
03	James Washington	ז א I	3-11	2-6	0-0	1	1	2	0	8	0	0	0	1	24
13	Leon Tolksdorf	*	1-5	1-5	0-0	2	2	4	2	3	0	1	1	1	26
23	Mark Gasperini	*	3-11	0-1	0-0	1	1	2	4	6	1	2	0	1	22
04	Alex Paquin		0-0	0-0	0-0	0	0	0	0	0	1	0	0	0	5
20	Charlie Jones		1-2	1-1	0-0	1	5	6	1	3	3	0	0	0	23
21	Jalen Rhea		1-5	1-5	0-0	1	0	1	1	3	0	2	0	0	17
22	Matt Cimino		0-1	0-0	0-0	0	2	2	4	0	1	1	0	0	9
35	Andrija Matic		0-1	0-0	0-0	2	2	4	0	0	0	1	0	0	11
	Team					2	1	3							
	Totals		21-60	7-25	4-7	14	19	33	15	53	12	16	1	5	200
3FG FT	% 1st Half: 2-11 1	8.2% 2n 0.0% 2n		-14 35.7 -3 66.7	% Gan		7-25 4-7	28 57	.0% .0% .1%						eadball ebounds 2
			Total	3-Ptr			oun								
##	Player		FG-FGA	FG-FGA		Off	Def	Totl	PF	TP	A	то	BIL	Stll	Min
01			E 44												
	DJ Hogg	*	5-11	2-3	0-1	2	7	9	1	12	4	4	1	2	31
03	Admon Gilder	*	4-7	2-3 0-2	0-1 1-1	2 2	7 3	9 5	1 3	12 9	4 5	4 4	1 2	2 1	31 29
03 05	Admon Gilder JC Hampton	*	4-7 2-5	2-3 0-2 2-5	0-1 1-1 1-2	2 2 0	7 3 2	9 5 2	1 3 2	12 9 7	4 5 1	4 4 0	1 2 0	2 1 0	31 29 27
03 05 10	Admon Gilder JC Hampton Tonny Trocha-Mor	* * elos *	4-7 2-5 0-4	2-3 0-2 2-5 0-2	0-1 1-1 1-2 0-0	2 2 0	7 3 2 1	9 5 2 1	1 3 2 2	12 9 7 0	4 5 1 0	4 4 0 0	1 2 0 1	2 1 0 0	31 29 27 18
03 05 10 34	Admon Gilder JC Hampton Tonny Trocha-Mor Tyler Davis	*	4-7 2-5 0-4 6-7	2-3 0-2 2-5 0-2 0-0	0-1 1-1 1-2 0-0 5-6	2 2 0 0 2	7 3 2 1 2	9 5 2 1 4	1 3 2 2 2	12 9 7 0 17	4 5 1 0 1	4 4 0 0 2	1 2 0 1	2 1 0 0 1	31 29 27 18 20
03 05 10 34 00	Admon Gilder JC Hampton Tonny Trocha-Mor Tyler Davis Kobie Eubanks	* * elos *	4-7 2-5 0-4 6-7 0-0	2-3 0-2 2-5 0-2 0-0 0-0	0-1 1-1 1-2 0-0 5-6 0-0	2 2 0 0 2 0	7 3 2 1 2 2	9 5 2 1 4 2	1 3 2 2 2 0	12 9 7 0 17 0	4 5 1 0 1 0	4 4 0 0 2 0	1 2 0 1 0	2 1 0 0 1 0	31 29 27 18 20 1
03 05 10 34 00 02	Admon Gilder JC Hampton Tonny Trocha-Mor Tyler Davis Kobie Eubanks Eric Vila	* * elos *	4-7 2-5 0-4 6-7 0-0 3-5	2-3 0-2 2-5 0-2 0-0 0-0 2-2	0-1 1-1 1-2 0-0 5-6 0-0 0-0	2 2 0 2 0 2 0 0	7 3 2 1 2 2 3	9 5 2 1 4 2 3	1 3 2 2 2 0 1	12 9 7 0 17 0 8	4 5 1 0 1 0 2	4 4 0 2 0 1	1 2 0 1 0 0 0	2 1 0 1 0 0	31 29 27 18 20 1 17
03 05 10 34 00 02 23	Admon Gilder JC Hampton Tonny Trocha-Mor Tyler Davis Kobie Eubanks Eric Vila Caleb Smith	* * elos *	4-7 2-5 0-4 6-7 0-0 3-5 3-4	2-3 0-2 2-5 0-2 0-0 0-0 2-2 0-0	0-1 1-1 1-2 0-0 5-6 0-0 0-0 0-0 0-0	2 2 0 0 2 0 0 0 0	7 3 2 1 2 2 3 1	9 5 2 1 4 2 3 1	1 3 2 2 2 0 1 1	12 9 7 0 17 0 8 6	4 5 1 0 1 0 2 1	4 0 0 2 0 1	1 2 0 1 0 0 0 0	2 1 0 1 0 0 1 0 0	31 29 27 18 20 1 17 16
03 05 10 34 00 02 23 33	Admon Gilder JC Hampton Tonny Trocha-Mor Tyler Davis Kobie Eubanks Eric Vila Caleb Smith Chase Carlton	* * elos *	4-7 2-5 0-4 6-7 0-0 3-5 3-4 0-1	2-3 0-2 2-5 0-2 0-0 0-0 2-2 0-0 0-0	0-1 1-1 1-2 0-0 5-6 0-0 0-0 0-0 0-0 0-0	2 2 0 2 0 2 0 0 0 0 0	7 3 2 1 2 2 3 1 1	9 5 2 1 4 2 3 1 1	1 3 2 2 2 0 1 1 1	12 9 7 0 17 0 8 6 0	4 5 1 0 1 0 2 1 0	4 0 2 0 1 0 1	1 2 0 1 0 0 0 0 0	2 1 0 1 0 0 1 0 1 0	31 29 27 18 20 1 17 16 7
03 05 10 34 00 02 23 33 42	Admon Gilder JC Hampton Tonny Trocha-Mor Tyler Davis Kobie Eubanks Eric Vila Caleb Smith Chase Carlton Tavario Miller	* * elos *	4-7 2-5 0-4 6-7 0-0 3-5 3-5 3-4 0-1 3-5	2-3 0-2 2-5 0-2 0-0 0-0 2-2 0-0 0-0 0-0 0-0	0-1 1-1 1-2 0-0 5-6 0-0 0-0 0-0 0-0 0-0 1-1	2 2 0 2 0 0 0 0 0 0 1	7 3 2 1 2 2 3 1 1 2	9 5 2 1 4 2 3 1 1 3	1 3 2 2 2 0 1 1 1 2	12 9 7 0 17 0 8 6 0 7	4 5 1 0 1 0 2 1 0 1	4 0 0 2 0 1 0 1 1	1 2 0 1 0 0 0 0 0 0 0	2 1 0 1 0 0 1 0 0 1 0 0	31 29 27 18 20 1 17 16 7 14
03 05 10 34 00 02 23 33	Admon Gilder JC Hampton Tonny Trocha-Mor Tyler Davis Kobie Eubanks Eric Vila Caleb Smith Chase Carlton Tavario Miller Robert Williams	* * elos *	4-7 2-5 0-4 6-7 0-0 3-5 3-4 0-1	2-3 0-2 2-5 0-2 0-0 0-0 2-2 0-0 0-0	0-1 1-1 1-2 0-0 5-6 0-0 0-0 0-0 0-0 0-0	2 2 0 2 0 0 0 0 0 0 1 0	7 3 2 1 2 2 3 1 1 2 2 3 2 2 2	9 5 2 1 4 2 3 1 1 3 2	1 3 2 2 2 0 1 1 1	12 9 7 0 17 0 8 6 0	4 5 1 0 1 0 2 1 0	4 0 2 0 1 0 1	1 2 0 1 0 0 0 0 0	2 1 0 1 0 0 1 0 1 0	31 29 27 18 20 1 17 16 7
03 05 10 34 00 02 23 33 42	Admon Gilder JC Hampton Tonny Trocha-Mor Tyler Davis Kobie Eubanks Eric Vila Caleb Smith Chase Carlton Tavario Miller	* * elos *	4-7 2-5 0-4 6-7 0-0 3-5 3-5 3-4 0-1 3-5	2-3 0-2 2-5 0-2 0-0 0-0 2-2 0-0 0-0 0-0 0-0	0-1 1-1 1-2 0-0 5-6 0-0 0-0 0-0 0-0 0-0 1-1	2 2 0 2 0 0 0 0 0 0 0 1	7 3 2 1 2 2 3 1 1 2	9 5 2 1 4 2 3 1 1 3	1 3 2 2 2 0 1 1 1 2	12 9 7 0 17 0 8 6 0 7	4 5 1 0 1 0 2 1 0 1 2	4 0 0 2 0 1 0 1 1	1 2 0 1 0 0 0 0 0 0 0	2 1 0 1 0 0 1 0 0 1 0 0	31 29 27 18 20 1 17 16 7 14

Score by periods American Texas A&M 1st 2nd Total 20 33 53 41 35 76 Off 2nd Fast T/O Chance Break Bench 14 17 2 6 21 12 9 31 In Points Paint AMERIC 22 TAMU 44

Game #4: A&M 95, CSUN 73 (Fullerton, CA)

Texas A&M 95 • 3-1

		Total	3-Ptr		Pot	oun	de							
	Disusa		FG-FGA					PF	TP		то	Blk	CHI	Min
##	Player					-					-			
01	DJ Hogg f	9-12	3-4	4-5	2	1	3	2	25	3	1	0	2	18
10	Tonny Trocha-Morelos f		1-2	2-2	1	1	2	0	9	2	0	1	0	18
34	Tyler Davis c	2-3	0-0	4-6	1	3	4	1	8	3	3	2	0	19
03	Admon Gilder g	7-11	1-3	2-2	3	4	7	2	17	5	1	1	3	27
05	JC Hampton g	3-5	3-5	0-0	0	2	2	3	9	1	0	0	0	18
00	Kobie Eubanks	0-1	0-1	0-0	0	0	0	1	0	0	0	0	0	4
02	Eric Vila	2-6	0-1	2-2	1	3	4	1	6	2	1	0	2	22
11	Mark French	0-1	0-0	0-0	0	0	0	1	0	0	1	0	0	2
12	Chris Collins	1-2	0-1	0-0	0	1	1	1	2	0	0	0	0	8
20	Kyle Nugent	0-0	0-0	0-0	0	0	0	0	0	0	0	0	0	1
22	Frank Byers	0-0	0-0	0-0	0	0	0	0	0	0	0	0	0	1
23	Caleb Smith	0-2	0-1	0-1	0	5	5	1	0	2	1	0	0	19
33	Chase Carlton	0-1	0-1	0-0	0	1	1	4	0	3	0	0	0	12
42	Tavario Miller	3-9	0-0	2-6	5	2	7	3	8	0	3	0	0	16
44	Robert Williams	4-6	0-0	3-3	2	5	7	1	11	0	1	4	2	15
	Team				2	1	3							
	Totals	34-64	8-19	19-27	17	29	46	21	95	21	12	8	9	200
FG	6 % 1st Half: 20-34 58.8% 2n	d half: 14	-30 46.7	% Gan	ne: 3	4-64	53	.1%					ſ	Deadball
			-7 28.6			3-19		.1%					R	ebounds
FT	% 1st Half: 7-8 87.5% 2n	d half: 12	-19 63.2	% Gan	ne: 1	9-27	70	.4%						4
cs	UN 73 • 2-3													

			Total	3-Ptr		Reb	oun	ds							
##	Player		FG-FGA	FG-FGA	FT-FTA	Off	Def	Tot	PF	TP	Α	то	Blk	Stl	Min
02	Rakim Lubin	f	2-5	0-0	0-0	1	0	1	4	4	0	1	0	0	12
45	Dylan Johns	с	2-4	0-0	0-0	1	0	1	5	4	2	1	2	0	12
00	Kendall Smith	g	3-9	1-5	0-2	1	2	3	0	7	4	4	0	2	27
03	Darin Johnson	g	1-6	1-2	2-2	2	4	6	1	5	1	3	0	1	22
22	Aaron Parks	g	1-6	0-2	6-7	1	2	3	1	8	0	1	0	0	19
01	Micheal Warren		5-8	4-6	5-5	1	2	3	1	19	1	2	2	1	23
04	Tavrion Dawson		6-11	1-2	1-2	3	0	3	2	14	1	1	0	1	28
05	Mahamad Kaba-Camara		1-1	0-0	0-0	0	1	1	3	2	0	0	0	0	14
10	Jason Richardson		1-2	0-0	1-2	0	0	0	1	3	0	0	0	1	8
23	Jerron Wilbut		2-7	1-3	2-2	0	3	3	2	7	3	0	0	1	17
24	Reggie Theus Jr.		0-4	0-1	0-2	0	1	1	1	0	3	0	0	0	16
42	Blair Orr		0-1	0-0	0-0	1	0	1	0	0	0	0	0	0	2
	Team					3	2	5							
	Totals		24-64	8-21	17-24	14	17	31	21	73	15	13	4	7	200
FC	6 % 1st Half: 9-28 32.1%	5 2nd	i half: 15	-36 41.7	% Gan	ne: 2	4-64	37	.5%					0	Deadball
	6 % 1st Half: 2-6 33.3%			-15 40.0			3-21		.1%					R	ebounds
FT	% 1st Half: 8-9 88.9%	5 2no	i half: 9	-15 60.0	9% Gan	ne: 1	7-24	70	.8%						4
Teci Atte	cials: Ted Valentine, Eric Cu Inical fouls: Texas A&M-Nor Indance: 3816 In 1 of the 2016 Wooden Le	e. CSI	JN-None.												
	re by periods	1st		otal					In	0		2nd		st	
Tex	as A&M	53		95			Poin		Paint 40	T/ 2		hance 24		eak 1	Bench 27
CSL	JN	28	45 7	73			CSU		26	1		11		5	45

11/24

11/25

Game #5: A&M 68, Virginia Tech 65 (Fullerton, CA)

Tex	kas A&M 68 ● 4-1														
			Total	3-Ptr		Ref	oun	ds							
##	Player			FG-FGA	FT-FTA		Def		PF	TP	А	то	Blk	Stl	Min
01	DJ Hogg	f	7-13	3-5	0-1	2	8	10	2	17	4	2	1	0	34
10	Tonny Trocha-Morelos	i f	3-10	0-3	1-2	2	3	5	1	7	0	2	0	0	21
34	Tyler Davis	c	6-10	0-0	0-2	3	7	10	2	12	3	1	3	Õ	29
03	Admon Gilder	a	6-12	1-4	1-2	1	2	3	4	14	7	3	0	1	37
05	JC Hampton	q	0-5	0-3	0-0	0	4	4	2	0	1	2	0	0	22
02	Eric Vila		1-1	1-1	0-0	0	0	0	0	3	1	1	0	1	7
12	Chris Collins		0-2	0-2	0-0	0	1	1	1	0	0	1	0	0	13
23	Caleb Smith		0-0	0-0	0-0	0	1	1	1	0	0	1	0	0	6
42	Tavario Miller		1-1	0-0	0-0	0	3	3	0	2	Ō	0	Õ	Õ	10
44	Robert Williams		6-11	0-1	1-1	5	5	10	0	13	1	0	1	2	21
	Team					2	0	2	-		_	-	-	_	
	Totals		30-65	5-19	3-8	15	34	49	13	68	17	13	5	4	200
	% 1st Half: 2-4 50.0% ginia Tech 65 • 4-1	o 2n		1-4 25.0	0% Gar		3-8		.5%						1
			Total	3-Ptr			oun								
##	Player		FG-FGA	FG-FGA	FT-FTA	Off	Def			TP	A		Blk		Min
02	Khadim Sy	f	1-2	0-0	0-0	1	2	3	3	2	0	0	0	0	9
05	Justin Robinson	g	4-10	1-3	5-6	0	1	1	1	14	5	2	0	0	36
10	Justin Bibbs	g	0-4	0-2	2-2	0	1	1	1	2	2	0	0	1	28
13	Ahmed Hill	g	6-14	6-11	0-0	0	5	5	2	18	0	0	1	1	29
15	Chris Clarke	g	1-6	0-1	1-2	2	7	9	2	3	3	2	0	1	24
04	Seth Allen		4-10	2-6	0-1	0	2	2	0	10	2	2	0	0	28
32	Zach LeDay		4-11	0-2	0-0	2	3	5	3	8	0	1	1	1	35
42	Ty Outlaw		2-3	2-3	2-2	0	1	1	1	8	0	0	0	0	11
	Team					1	2	3							
3FG	Totals % 1st Half: 12-30 40.0% % 1st Half: 7-15 46.7% % 1st Half: 7-8 87.5%	2n	d half: 10 d half: 4	11-28 -30 33.3 -13 30.8 3-5 60.0	3% Gar 3% Gar	6 ne: 2 ne: 1 ne: 1	1-28	39	.7% .3%	65	12	7	2		200 Deadball ebounds
Offic Tech Atter Gam Sem Sco Texa	ials: Tom Eades, Mike Greei inical fouls: Texas A&M-Non ndance: 5163 e 6 of the 2016 Wooden Lei ifinals re by periods as A&M	nsteir e. Vir gacy <u>1st</u> 25	n, Earl Wa ginia Tech 2nd T 43	lton n-None. otal 68			Point	s	In Paint 44	0 T/ 1	io d	2nd Chanc 12	e Br	ast eak 4	Bench 18
Virg	inia Tech	38	27	65			VT		18	1	0	2		4	26

Game #7: A&M 86, A&M-Corpus Christi 69 (College Station) 12/5

			Total	3-Ptr		Reb	ooun	ds							
#	Player		FG-FGA	FG-FGA	FT-FTA	Off	Def	Tot	PF	TP	Α	то	Blk	Stl	Min
12	Cole Martinez	*	5-8	4-7	0-0	1	1	2	2	14	0	2	0	0	25
13	Joseph Kilgore	*	2-11	0-3	4-4	3	3	6	0	8	2	2	0	0	31
)4	Ehab Amin	*	5-16	0-4	0-0	3	0	3	0	10	3	2	0	1	30
.4	Elijah Schmidt	*	3-4	1-1	0-0	2	2	4	3	7	0	1	1	1	15
25	Rashawn Thomas	*	6-15	0-0	0-0	4	3	7	5	12	5	7	2	0	28
0	Kyle Brown		0-0	0-0	0-0	0	0	0	0	0	0	0	0	0	2
0	Perry Francois		0-0	0-0	0-0	0	2	2	1	0	1	0	0	0	14
.1	Kareem South		4-8	1-2	2-2	1	2	3	2	11	1	0	0	0	24
.2	Jake Kocher		2-5	1-3	0-0	0	2	2	3	5	1	2	0	0	17
12	Alex Holcombe		1-1	0-0	0-0	0	3	3	5	2	0	0	1	1	14
	Team					5	2	7							
	Totals		28-68	7-20	6-6	19	20	39	21	69	13	16	4	3	200
BFG	6 % 1st Half: 14-33 42.4% 6 % 1st Half: 3-12 25.0% 7 % 1st Half: 2-2 100.0	2nc		-35 40.0 -8 50.0 -4 100	% Gan	ne:	8-68 7-20 6-6	35	.2% .0% 00.0						Deadba eboun 0,1

Texas A&M 86 • 5-2

			Total	3-Ptr		Reb	oun	ds							
##	Player		FG-FGA	FG-FGA	FT-FTA	Off	Def	Tot	PF	TP	Α	то	Blk	Stl	Min
01	DJ Hogg	*	2-10	1-7	2-3	0	3	3	4	7	9	2	3	1	33
03	Admon Gilder	*	6-12	4-6	1-2	0	2	2	0	17	6	4	1	3	36
05	JC Hampton	*	1-2	0-1	0-0	0	2	2	4	2	1	2	0	0	22
10	Tonny Trocha-Morelos	*	5-11	2-4	1-4	1	0	1	0	13	2	1	0	0	28
34	Tyler Davis	*	9-12	0-0	7-9	3	5	8	2	25	0	1	2	0	30
02	Eric Vila		1-2	0-1	2-2	0	0	0	2	4	0	0	0	1	10
12	Chris Collins		2-2	1-1	1-2	1	1	2	0	6	0	0	0	1	12
42	Tavario Miller		1-2	0-0	2-2	1	3	4	2	4	1	0	0	0	12
44	Robert Williams		4-4	0-0	0-0	1	4	5	1	8	2	0	1	1	17
	Team					3	1	4							
	Totals		31-57	8-20	16-24	10	21	31	15	86	21	10	7	7	200
3FC FT Offic Tech	W 1st Half: 16-31 51.6% % 1st Half: 5-13 38.5% % 1st Half: 8-10 80.0% cials: Olandis Poole, Brian She Shincal fouls: A&M Corpus Christ ndance: 6275 6275	2nc 2nc	l half: 8- erry Ogles	-7 42.9 14 57.1	% Gan .% Gan	ne: 3 ne: 8 ne: 1	3-20	40	.4% .0% .7%						Deadball Lebounds 3

Score by periods 1st 2nd Total In Off 2nd Fast Paint T/O Chance Break Bench 24 11 13 5 18 40 19 14 8 22

A&M Corpus Christi	33	36	69	AMCC	Paint	1/0	C
Texas A&M	45	41	86	TAMU	24 40	19	

Game #6: #14 UCLA 74, A&M 67 (Anaheim, CA)

Texas A&M 67 • 4-2

те	xas A&M 67 • 4-2														
			Total	3-Ptr		Reb	oun	ds .							
##	Player		FG-FGA	FG-FGA	FT-FTA	Off	Def	Tot	PF	TP	Α	то	Blk	Stl	Min
01	DJ Hogg	f	4-18	0-8	0-0	2	4	6	3	8	4	2	0	1	36
34	Tyler Davis	f	7-13	0-0	2-5	5	3	8	2	16	1	3	0	3	27
10	Tonny Trocha-Morelos	с	4-8	3-6	0-0	4	5	9	1	11	1	1	0	0	30
03	Admon Gilder	q	6-12	3-6	2-3	0	5	5	2	17	3	4	0	3	37
05	JC Hampton	q	1-5	1-2	0-0	0	1	1	2	3	2	1	0	2	33
02	Eric Vila	5	0-1	0-0	0-2	0	0	0	0	0	0	0	0	0	9
12	Chris Collins		0-0	0-0	0-0	0	0	0	0	0	0	0	0	0	1
42	Tavario Miller		0-0	0-0	0-0	0	0	0	0	0	0	0	0	0	4
44	Robert Williams		4-8	0-0	4-5	2	1	3	2	12	4	1	3	0	23
	Team					0	4	4							
	Totals		26-65	7-22	8-15	13	23	36	12	67	15	12	3	9	200
FT	6 % 1st Half: 3-10 30.0% 6 % 1st Half: 5-7 71.4% 7 KA 74 • 7-0		d half: 4 d half: 3	-12 33.3 -8 37.5		ne: 7 ne: 8			.8% .3%					R	ebounds 2,1
			Total	3-Ptr		Reb	oun	ds							
##	Player		FG-FGA	FG-FGA	FT-FTA	Off	Def	Tot	PF	TP	Α	то	Blk	Stl	Min
22	T1 Leaf	f	6-9	1-1	0-1	3	6	9	3	13	0	2	1	1	32
40	Thomas Welsh	c	3-7	0-0	0-0	1	7	8	4	6	0	0	1	0	27
02	Lonzo Ball	q	6-14	4-9	0-0	1	4	5	1	16	10	5	3	1	36
10	Isaac Hamilton	q	7-15	3-8	0-0	1	6	7	2	17	2	3	1	1	30
20	Bryce Alford	q	3-7	2-5	5-6	1	2	3	1	13	3	0	0	2	32
03	Aaron Holiday		2-3	2-3	1-4	0	2	2	0	7	3	4	0	1	23
13	Ike Anigbogu		1-3	0-0	0-0	1	1	2	3	2	0	1	2	0	12
14	Gyorgy Goloman		0-1	0-0	0-2	0	1	1	0	0	1	0	0	0	8
	Team					3	2	5							
	Totals		28-59	12-26	6-13	11	31	42	14	74	19	15	8	6	200
3FG	5 % 1st Half: 15-31 48.4% 5 % 1st Half: 5-14 35.7% 7 % 1st Half: 0-2 0.0%	2nd	d half: 13 d half: 7 d half: 6	-12 58.3 -11 54.5	3% Gan	ne: 2 ne: 1 ne: 6	2-26	46.							Deadball Lebounds 3
	cials: Tom Eades, Ted Valent														
Tech Atte Garr Char Lonz	nnical fouls: Texas A&M-Rob ndance: 4221 he 11 of the 2016 Wooden Le mpionship Game zo Ball named Wooden Legad	ert W egacy	illiams. UC												
Tech Atte Garr Char Lonz	nnical fouls: Texas A&M-Rob ndance: 4221 ne 11 of the 2016 Wooden Lu mpionship Game	ert Wi egacy cy MV 1st	P 2nd Te	CLA-None.					In	01		2nd		ist	
Tech Atte Garr Char Lonz	nnical fouls: Texas A&M-Rob ndance: 4221 e 11 of the 2016 Wooden L mpionship Game zo Ball named Wooden Legac re by periods as A&M	ert W egacy cy MV	P 2nd T(33 (CLA-None.			Point		In Paint 32	01 T/- 22	0 0		e Bre		Bench 12

Game #8: A&M 80, Denver 58 (College Station)

				Total	3-Ptr		Ret	ooun	ds							
##	Player			FG-FGA	FG-FGA	FT-FTA	Off	Def	Tot	PF	TP	А	то	Blk	Stl	Min
02	Joe Rosga		*	7-11	4-7	6-7	1	3	4	0	24	3	1	0	2	33
05	Jake Pemberton		*	2-9	1-6	0-0	0	1	1	1	5	4	2	0	1	27
13	C.J. Bobbitt		*	2-8	1-3	0-0	2	1	3	2	5	2	0	0	0	28
15	Thomas Neff		*	1-5	1-4	0-0	0	0	0	2	3	0	1	0	0	18
14	Daniel Amigo		*	2-7	1-1	2-4	0	2	2	5	7	0	3	0	0	16
00	Ade Murkey			1-1	1-1	0-1	0	0	0	0	3	0	1	0	0	7
03	Bradley George			0-2	0-1	0-0	3	0	3	2	0	0	1	0	0	12
11	Jake Krafka			1-2	1-2	0-0	0	6	6	1	3	2	0	0	0	12
12	Luke Neff			0-1	0-1	0-0	0	0	0	0	0	0	0	0	0	3
14	Duke Douglas			2-4	0-0	2-3	2	0	2	2	6	2	0	1	0	19
22	Josiah Dunn			0-0	0-0	0-0	0	1	1	0	0	0	0	0	0	1
24	Christian Mackey			0-0	0-0	0-0	1	0	1	5	0	0	0	0	0	12
25	Emil Knighton			0-0	0-0	0-0	0	0	0	0	0	0	0	0	0	1
32	Abiola Akintola			1-4	0-0	0-0	1	1	2	1	2	0	0	0	0	11
	Team						2	5	7							
	Totals			19-54	10-26	10-15	12	20	32	21	58	13	9	1	3	200
3FG	% 1st Half: 8-29 % 1st Half: 4-13 % 1st Half: 3-5	30.8%	2nc		-25 44.0 13 46.2 10 70.0	% Gan	ne: 1 ne: 1 ne: 1	0-26	38	.2% .5% .7%						Deadbal ebound 2

Texas A&M 80 • 6-2

Attendance: 6306

Ie	xas A&M 80 • 6-2														
			Total	3-Ptr		Reb	oun	ds							
##	Player		FG-FGA	FG-FGA	FT-FTA	Off	Def	Tot	PF	TP	Α	то	Blk	Stl	Min
01	DJ Hogg	*	2-6	1-4	0-0	0	3	3	1	5	4	1	2	0	26
03	Admon Gilder	*	3-8	1-5	0-0	0	4	4	2	7	5	2	1	1	26
05	JC Hampton	*	7-10	5-7	2-2	0	2	2	2	21	2	0	0	1	25
10	Tonny Trocha-Morelos	*	6-6	0-0	3-4	1	4	5	1	15	3	0	0	0	19
34	Tyler Davis	*	2-5	0-0	3-3	6	2	8	3	7	0	0	0	0	12
00	Kobie Eubanks		1-5	0-4	0-0	0	0	0	1	2	1	0	1	0	12
02	Eric Vila		1-5	0-3	3-5	0	4	4	2	5	1	0	0	1	17
11	Mark French		0-1	0-1	0-0	0	0	0	0	0	0	0	0	0	1
12	Chris Collins		0-2	0-2	0-0	0	0	0	1	0	2	0	0	0	11
20	Kyle Nugent		0-0	0-0	0-0	0	0	0	0	0	0	0	0	0	1
22	Frank Byers		0-0	0-0	0-0	0	1	1	0	0	0	0	0	0	1
23	Caleb Smith		0-1	0-0	2-2	1	0	1	1	2	0	0	0	0	3
42	Tavario Miller		4-5	0-0	1-4	1	2	3	0	9	0	0	0	0	20
44	Robert Williams		2-2	0-0	3-4	2	3	5	2	7	2	1	4	1	26
	Team					1	1	2							
	Totals		28-56	7-26	17-24	12	26	38	16	80	20	4	8	4	200
FC	6 % 1st Half: 12-25 48.0%	2nd	i half: 16	-31 51.6	6% Gan	ne: 2	8-56	50	.0%					0	Deadball
3FC	6 % 1st Half: 3-13 23.1%			-13 30.8		ne: 1			.9%					R	ebounds
F	Г % 1st Half: 7-9 77.8%	2nd	d half: 10	-15 66.7	'% Gan	ne: 1	7-24	70	.8%						3
	cials: Tony Greene, Byron Jarr nnical fouls: Denver-None, Tex														

Score by periods
 1st
 2nd
 Total

 23
 35
 58

 In
 Off Points
 2nd Point
 Fast DFN

 12
 4
 11
 0

 TAMU
 30
 16
 15
 10
 Bench 14 25 Denver Texas A&M 34 46 **80**

11/27

12/7

12/21

Game #9: A&M 83, South Carolina State 76 (College Station) 12/10

So	uth Carolina State 76	• 2	-7												
			Total	3-Ptr		Reb	oun	ds							
##	Player		FG-FGA	FG-FGA	FT-FTA	Off	Def	Tot	PF	TP		то	Blk	Stl	Min
01	Edward Stephens	*	6-14	6-11	0-0	0	3	3	4	18	3	1	0	0	35
02	Tashombe Riley	*	5-12	0-2	0-0	1	0	1	5	10	0	0	0	1	22
03	Greg Mortimer	*	4-9	2-4	0-0	1	1	2	1	10	6	0	0	2	27
22	Eric Eaves	*	9-13	2-4	3-3	1	7	8	1	23	2	1	1	1	37
24	Ian Kinard	*	2-5	0-0	4-6	7	1	8	4	8	1	4	1	1	26
05	Ozante Fields		0-2	0-0	0-0	0	2	2	5	0	0	1	0	0	8
10	James Richardson		0-1	0-0	0-0	0	0	0	1	0	0	0	1	0	4
11	Janai Raynor Powell		2-4	2-2	1-2	1	1	2	0	7	4	1	0	1	19
21	David Bottenberg		0-2	0-0	0-0	0	1	1	1	0	0	0	0	0	10
35	Damani Applewhite		0-2	0-0	0-0	0	0	0	4	0	0	0	0	0	12
	Team					3	2	5							
	Totals		28-64	12-23	8-11	14	18	32	26	76	16	8	3	6	200
3FG FT	i % 1st Half: 11-32 34.4% i % 1st Half: 7-14 50.0% i % 1st Half: 2-4 50.0% xas A&M 83 • 7-2	2nc	i half: 6	i-9 55.6 i-7 85.7	6% Gan	ne: 2 ne: 1 ne: 8	2-23 3-11	52 72	.2% .7%						Deadball ebounds 3
			Total	3-Ptr		Reb	oun	ds							
##	Player				FT-FTA	Off				TP	Α		Blk		Min
##	DJ Hogg	*	6-11	3-8	0-2	2	4	6	3	15	4	0	0	0	33
	DJ Hogg Admon Gilder	*	6-11 6-11	3-8 1-5	0-2 3-4	2	4 5	6 6	3 4	15 16	4	0	0	0 2	33 30
01 03 05	DJ Hogg Admon Gilder JC Hampton	*	6-11 6-11 0-5	3-8 1-5 0-4	0-2 3-4 3-4	2 1 0	4 5 2	6 6 2	3 4 1	15 16 3	4 4 3	0 1 0	0 1 0	0 2 0	33 30 34
01 03	DJ Hogg Admon Gilder JC Hampton Tonny Trocha-Morelos	*	6-11 6-11 0-5 3-5	3-8 1-5 0-4 0-1	0-2 3-4 3-4 3-3	2 1 0 1	4 5 2 4	6 6 2 5	3 4 1 0	15 16 3 9	4 4 3 2	0 1 0 0	0 1 0 0	0 2 0 0	33 30 34 28
01 03 05	DJ Hogg Admon Gilder JC Hampton Tonny Trocha-Morelos Tyler Davis	*	6-11 6-11 0-5 3-5 8-9	3-8 1-5 0-4 0-1 0-0	0-2 3-4 3-4 3-3 6-13	2 1 0 1 6	4 5 2 4 2	6 6 2 5 8	3 4 1 0 4	15 16 3 9 22	4 4 3 2 2	0 1 0 0	0 1 0 0	0 2 0 0	33 30 34 28 26
01 03 05 10 34 00	DJ Hogg Admon Gilder JC Hampton Tonny Trocha-Morelos Tyler Davis Kobie Eubanks	*	6-11 6-11 0-5 3-5 8-9 0-1	3-8 1-5 0-4 0-1 0-0 0-1	0-2 3-4 3-4 3-3 6-13 0-0	2 1 0 1 6 0	4 5 2 4 2 0	6 2 5 8 0	3 4 1 0 4 0	15 16 3 9 22 0	4 4 3 2 2 0	0 1 0 0 1 0	0 1 0 0 1 0	0 2 0 0 0 0	33 30 34 28 26 3
01 03 05 10 34 00 02	DJ Hogg Admon Gilder JC Hampton Tonny Trocha-Morelos Tyler Davis Kobie Eubanks Eric Vila	*	6-11 6-11 0-5 3-5 8-9 0-1 0-2	3-8 1-5 0-4 0-1 0-0 0-1 0-1	0-2 3-4 3-4 3-3 6-13 0-0 0-0	2 1 0 1 6 0 0	4 5 2 4 2 0 4	6 2 5 8 0 4	3 4 1 0 4 0 0	15 16 3 9 22 0 0	4 3 2 2 0 0	0 1 0 1 1 0 2	0 1 0 1 1 0 0	0 2 0 0 0 0 1	33 30 34 28 26 3 9
01 03 05 10 34 00 02 12	DJ Hogg Admon Gilder JC Hampton Tonny Trocha-Morelos Tyler Davis Kobie Eubanks Eric Vila Chris Collins	*	6-11 6-11 0-5 3-5 8-9 0-1 0-2 0-0	3-8 1-5 0-4 0-1 0-0 0-1 0-1 0-0	0-2 3-4 3-4 3-3 6-13 0-0 0-0 0-0	2 1 0 1 6 0 0 0	4 5 2 4 2 0 4 1	6 2 5 8 0 4 1	3 4 1 0 4 0 0 0 1	15 16 3 9 22 0 0 0	4 4 3 2 2 0 0 1	0 1 0 1 0 2 0	0 1 0 1 0 0 1 0 1	0 2 0 0 0 0 1 0	33 30 34 28 26 3 9 4
01 03 05 10 34 00 02 12 42	DJ Hogg Admon Gilder JC Hampton Tonny Trocha-Morelos Tyler Davis Kobie Eubanks Eric Vila Chris Collins Tavario Miller	*	6-11 6-11 0-5 3-5 8-9 0-1 0-2 0-0 0-2	3-8 1-5 0-4 0-1 0-0 0-1 0-1 0-0 0-0	0-2 3-4 3-3 6-13 0-0 0-0 0-0 3-4	2 1 0 1 6 0 0 0 0 1	4 5 2 4 2 0 4 1 0	6 2 5 8 0 4 1	3 4 1 0 4 0 0 1 1	15 16 3 9 22 0 0 0 3	4 4 3 2 2 0 0 1 2	0 1 0 1 0 2 0 0	0 1 0 1 0 0 1 0 1 0	0 2 0 0 0 0 1 0 0	33 30 34 28 26 3 9 4 12
01 03 05 10 34 00 02 12	DJ Hogg Admon Gilder JC Hampton Tonny Trocha-Morelos Tyler Davis Kobie Eubanks Eric Vila Chris Collins Tavario Miller Robert Williams	*	6-11 6-11 0-5 3-5 8-9 0-1 0-2 0-0	3-8 1-5 0-4 0-1 0-0 0-1 0-1 0-0	0-2 3-4 3-4 3-3 6-13 0-0 0-0 0-0	2 1 0 1 6 0 0 0 1 2	4 5 2 4 2 0 4 1 0 0 4 1 0 0	6 2 5 8 0 4 1 1 2	3 4 1 0 4 0 0 0 1	15 16 3 9 22 0 0 0	4 4 3 2 2 0 0 1	0 1 0 1 0 2 0	0 1 0 1 0 1 0 1	0 2 0 0 0 0 1 0	33 30 34 28 26 3 9 4
01 03 05 10 34 00 02 12 42	DJ Hogg Admon Gilder JC Hampton Tonny Trocha-Morelos Tyler Davis Kobie Eubanks Eric Vila Chris Collins Tavario Miller Robert Williams Team	*	6-11 6-11 0-5 3-5 8-9 0-1 0-2 0-0 0-2 5-5	3-8 1-5 0-4 0-1 0-0 0-1 0-1 0-1 0-0 0-0 0-0	0-2 3-4 3-3 6-13 0-0 0-0 0-0 3-4 5-7	2 1 0 1 6 0 0 0 1 2 1	4 5 2 4 2 0 4 1 0 4 1 0 0 0 0	6 2 5 8 0 4 1 1 2 1	3 4 1 0 4 0 0 1 1 1 0	15 16 3 9 22 0 0 0 3 15	4 4 3 2 2 0 0 1 2 1	0 1 0 1 0 2 0 0 4	0 1 0 1 0 0 1 0 1 0 2	0 2 0 0 0 1 0 0 0	33 30 34 28 26 3 9 4 12 21
01 03 05 10 34 00 02 12 42	DJ Hogg Admon Gilder JC Hampton Tonny Trocha-Morelos Tyler Davis Kobie Eubanks Eric Vila Chris Collins Tavario Miller Robert Williams	*	6-11 6-11 0-5 3-5 8-9 0-1 0-2 0-0 0-2	3-8 1-5 0-4 0-1 0-0 0-1 0-1 0-0 0-0	0-2 3-4 3-3 6-13 0-0 0-0 0-0 3-4	2 1 0 1 6 0 0 0 1 2 1	4 5 2 4 2 0 4 1 0 4 1 0 0 0 0	6 2 5 8 0 4 1 1 2	3 4 1 0 4 0 0 1 1 1 0	15 16 3 9 22 0 0 0 3	4 4 3 2 2 0 0 1 2 1	0 1 0 1 0 2 0 0	0 1 0 1 0 0 1 0 1 0	0 2 0 0 0 0 1 0 0	33 30 34 28 26 3 9 4 12 21
01 03 05 10 34 00 02 12 42 44 FG 3FG FT	DJ Hogg Admon Gilder JC Hampton Tonny Trocha-Morelos Tyler Davis Kobie Eubanks Eric Vila Chris Collins Tavario Miller Robert Williams Team	* * * 2nd 2nd 2nd	6-11 6-11 0-5 3-5 8-9 0-1 0-2 0-0 0-2 5-5 28-51 thalf: 9- thalf: 0- thalf: 17	3-8 1-5 0-4 0-1 0-0 0-1 0-1 0-0 0-0 0-0 0-0	0-2 3-4 3-3 6-13 0-0 0-0 0-0 0-0 3-4 5-7 23-37 % Gan	2 1 0 1 6 0 0 0 1 2 1	4 5 2 4 2 0 4 1 0 0 0 22 22 8-51 1-20	6 6 2 5 8 0 4 1 1 2 1 3 6 54 20	3 4 1 0 4 0 1 1 1 0 14 .9%	15 16 3 9 22 0 0 0 3 15	4 4 3 2 2 0 0 1 2 1	0 1 0 1 0 2 0 0 4	0 1 0 1 0 0 1 0 1 0 2	0 2 0 0 1 0 0 0 3	33 30 34 28 26 3 9 4 12 21

Score by periods 1st 2nd Total		In	In Off	
South Carolina State 31 45 76	Points			
Texas A&M 48 35 83	SCSUM TAMU			SCSUM 24 6 17 14 TAMU 48 8 15 9

Game #11: A&M 81, Saint Francis (College Station)

Sa	int Francis 58 • 3-8														
			Total	3-Ptr		Ret	oun	ds							
##	Player		FG-FGA	FG-FGA	FT-FTA	Off	Def	Tot	PF	TP	Α	то	Blk	Stl	Min
03	KING, Jamaal	*	3-8	2-6	0-0	0	0	0	4	8	3	1	0	1	18
04	GASKINS, JR., Randall	*	2-5	1-1	0-0	2	1	3	1	5	2	1	0	1	27
11	BLACKMON, Isaiah	*	1-6	1-4	0-0	0	0	0	2	3	2	0	0	0	15
13	BRAXTON, Keith	*	4-6	2-4	1-1	0	2	2	1	11	2	2	0	2	28
32	NEBO, Josh	*	5-12	0-0	1-1	3	4	7	3	11	0	3	0	0	29
00	UMEZURIKE, Ifeanyi		0-0	0-0	0-0	0	0	0	1	0	1	2	0	0	11
02	MEREDITH, Scott		1-6	1-6	0-0	0	4	4	0	3	1	1	0	0	18
05	WALLACE, Daniel		0-0	0-0	2-2	0	2	2	0	2 2 3	0	0	0	0	6
14	WOLFORD, Andre		0-1	0-1	2-3	0	0	0	0	2	0	0	0	0	5
15	BAKER, Deon		1-1	0-0	1-1	0	0	0	0	3	0	0	0	0	3
21	MCKEITHEN, Tre		0-0	0-0	0-0	1	0	1	1	0	0	1	0	0	3
22	KLEBON, Michael		0-0	0-0	0-0	0	0	0	0	0	0	0	0	0	3
23	ANGELOU, Georgios		2-4	1-3	0-0	0	0	0	2	5	1	0	0	0	15
24	FOREHAND, Jordan		0-1	0-0	0-0	0	0	0	0	0	0	0	0	0	3
30	KUZAVAS, Deivydas		1-1	0-0	0-0	1	1	2	0	2	0	3	0	0	8
33	WRENCHER, Patrick		1-4	0-0	1-2	1	0	1	0	3	0	0	0	0	8
	Team					2	2	4				2			
	Totals		21-55	8-25	8-10	10	16	26	15	58	12	16	0	4	200
3FG	% 1st Half: 2-13 15.4%	2nc		-26 53.8 -12 50.0 -6 83.3	% Gan		1-55 3-25 3-10	32	.2% .0% .0%						Deadball ebounds 1

Texas A&M 81 • 8-3

Total 3-Ptr Rebounds ## Plage FG-FGA FG-FGA FT-FTA Off Def Tot PF TP A TO Blk St Min 01 DJ Hogq * 5-88 5-7 0-2 0 5 5 1 15 5 3 3 0 23 03 Admon Gilder * 3-6 1-2 2-2 0 1 1 1 0 0 0 16 10 Tonny Trocha-Morelos 3-6 1-2 2-2 2 4 6 2 9 2 0 0 1 0 0 0 1 0 0 0 1 0 0 0 0 0 0 1 0 </th <th>IC.</th> <th>Xas Adri 01 • 0-5</th> <th></th>	IC.	Xas Adri 01 • 0-5														
01 DJ Hogg * 5-8 5-7 0-2 0 5 1 1 5 3 3 0 23 03 Admon Gilder * 3-6 2-2 2-2 0 1 1 1 10 3 1 0 0 16 05 JC Hampton * 2-2 2-2 4-4 0 1 1 1 0 0 16 10 Torny Trocha-Morelos * 3-6 1-2 2-2 2 4 6 2 9 0 0 1 0 1 1 0 4 1 1 1 0 1 0 0 1 0 0 0 1 0 0 0 1 1 0 0 0 0 0 1 0 0 0 0 0 1 0 0 0 0 0 0 1 1				Total	3-Ptr		Ret	ooun	ds							
03 Admon Gilder * 3-6 2-2 2-2 0 1 1 1 0 4 2 0 2 2 2 05 JC Hampton * 2-2 2-2 2-4 4 0 1 1 1 0 4 2 0 1 2 0 1 1 1 10 4 2 0 0 1 1 1 10 4 2 0 2 2 0 1 1 1 1 10 0 1 1 10 0 1 1 0 1 1 10 0 1 1 10 0 1 1 0 0 1 0 1 0 0 1 0 1 0 0 1 0 0 1 0 1 1 0	##	Player		FG-FGA	FG-FGA	FT-FTA	Off	Def	Tot	PF	TP	Α	то	Blk	Stl	Min
05 JC Hampton * 2-2 2-2 4-4 0 1 1 1 0 0 16 10 Tonny Trocha-Morelos * 3-6 1-2 2-2 2 4 6 2 9 2 0 0 1 15 34 Tyler Davis * 5-8 0-0 4+5 4 2 6 2 9 2 0 0 1 15 02 Eric Vila 1-5 0-2 0-0 0 1 1 0 0 0 0 0 1 0 0 0 0 0 1 0	01	DJ Hogg	*	5-8	5-7	0-2	0	5	5	1	15	5		3	0	23
10 Tonny Trocha-Morelos * 3-6 1-2 2-2 2 4 6 2 9 2 0 0 1 25 34 Tyler Davis * 5-8 0-0 4-5 4 2 6 3 14 0 4 1 0 1 0 1 0 0 1 0 0 1 0 0 0 1 0 0 0 1 0 0 1 0 0 0 1 0 0 0 1 0 0 1 0 0 0 1 0 0 1 0 0 0 1 0 0 0 0 1 0	03	Admon Gilder	*			2-2	0	1								
34 Tyler Davis * 5-8 0-0 4-5 4 2 6 3 14 0 4 1 0 17 00 Kobie Eubanks 0-2 0-2 0-2 0-2 1 0 1 0 0 4 1 0 17 00 Kobie Eubanks 0-2 0-2 0-2 0-2 0 1 1 0 0 1 0 0 1 0 0 1 0 0 1 0 0 1 0 0 1 0 0 1 0 0 1 0 0 1 0	05		*										1			
00 Kobie Eubanks 0-2 0-2 0-2 1 0 1 0 0 1 0 0 1 0 0 1 0 0 1 0 0 1 0 0 1 0 0 1 0 0 1 0 0 1 0 0 1 0 0 0 1 0 0 0 1 1 0 0 0 1 1 0 0 0 1 1 0 0 0 1 1 0 0 0 0 1 1 0 0 0 0 1 1 0 0 0 0 0 1 1 0 0 0 0 0 1	10	Tonny Trocha-Morelos	*	3-6	1-2	2-2	2		6		9		0	0	1	25
02 Eric Vila 1-5 0-2 0-0 0 1 1 0 2 1 0 0 0 1 12 Chris Collins 0-1 0-1 0-0 0 1 1 2 2 2 2 1 1 0 0 0 1 1 23 Caleb Smith 1-2 0-1 0-0 0 <td>34</td> <td></td> <td>*</td> <td></td> <td></td> <td></td> <td>4</td> <td></td> <td></td> <td></td> <td></td> <td></td> <td></td> <td></td> <td></td> <td></td>	34		*				4									
23 Caleb Smith 1-2 0-1 0-0 1 0 1<	00	Kobie Eubanks		0-2	0-2	0-2	1	0	1	0		0	1	0	0	8
23 Caleb Smith 1-2 0-1 0-0 1 0 1<	02	Eric Vila		1-5	0-2	0-0	0	1	1		2	1		0	0	15
33 Chase Carlton 0-0 0-0 1 21 44 Robert Williams 5-9 0-0 0-0 0 0 1 0 0 1 21 12 Team 29-57 10-19 13-20 17 25 42 14 81 21 15 8 6 200 FG % 1st Half: 13-27 48.1% 2nd half: 16-30 53.3% Game: 29-57 50.9% Deadball Rebounds 2 2 3'G % 1st Half: 13-16 13.3% 2nd half: 0-4 0.0% Game: 10-19 52.6% K Deadball 2 2 Officials: Brian Shey, Tim Gattis, Marc Ellard Textincia fouls: Saint Francis-None. Texas A&M-None. Hatendance: 9207 Secore by periods 1st 2nd <	12				0-1						0					
42 Tavario Miller 4-8 0-0 1-3 2 3 5 3 9 0 1 0 1 21 Team 5-9 0-0 0-0 5 5 10 0 1 4 1 25 Totals 29-57 10-19 13-20 17 25 42 14 81 21 15 8 6 200 FG % 1st Half: 13-27 48.1% 2nd half: 16-30 53.3% Game: 29-57 50.9% Deadball FG % 1st Half: 13-16 81.3% 2nd half: 0-4 40.0% Game: 10-19 50.9% Deadball FG % 1st Half: 13-16 81.3% 2nd half: 0-4 40.0% Game: 10-19 50.9% Deadball Rebounds FT % 1st Half: 13-16 81.3% 2nd half: 0-4 40.0% Game: 10-19 50.9% 2 Deadball Vertical Structure 0-4 0.0% Game: 10-19 20 50.9% 2 Deadball	23			1-2	0-1	0-0	0		0					0		
44 Robert Williams 5-9 0-0 0-0 5 5 10 0 10 3 1 4 1 25 Team 29-57 10-19 13-20 17 25 10 0 10 3 1 4 1 25 Totals 29-57 10-19 13-20 17 25 42 14 81 21 15 8 6 200 FG % 1st Half: 12-12 58.3% 2nd half: 16-30 53.3% Game: 29-57 50.9% Deadball Rebounds FF % 1st Half: 12-12 58.3% 2nd half: 0-4 0.0% Game: 13-20 65.0% Deadball Officials: Brian Shey, Tim Gattis, Marc Ellard Technical rouls: Saint Francis-None. Texas A&M-None. Attendance: 207 70 Chance Fast Saint Francis 19 39 58 70 Paint 70 Chance Break Bench Stu-M	33													0		
Team 1 3 2 5 1 6 10 Totals 29-57 10-19 13-20 17 25 42 14 81 21 15 8 6 200 FG % 1st Half: 13-20 53.3% Game: 29-57 0.0% Beadball Deadball 3FG % 1st Half: 13-12 8.3% 2nd half: 6-7 42.9% Game: 10-19 52.6% Deadball Deadball SF % 1st Half: 13-16 81.3% 2nd half: 0-4 0.0% Game: 10-19 52.6% Deadball Rebounds 2 Officials: Brian They, Tim Gattis, Marc Ellard Game: 13-20 65.0% 2 2 2 2 2 2 2 2 2 2 2 2 2 3 2 5 2 2 2 2 2 2 2 2 2 2 2 2 2 2	42				0-0											
Totals 29-57 10-19 13-20 17 25 42 14 81 21 15 8 6 200 FG % 1st Half: 13-27 48.1% 2nd half: 16-30 53.3% Game: 29-57 50.9% Deadball FG % 1st Half: 71-2 32.6% Game: 10-19 52.6% Rebounds FT % 1st Half: 13-16 81.3% 2nd half: 0-4 0.0% Game: 13-20 65.0% 2 Officials: Brian Shey, Tim Gattis, Marc Ellard 0.40% Game: 13-20 65.0% 2 Attendance: 2007 Score by periods 1st 2nd Total Saint Francis 19 39 58 Points Paint 7/0 Chance Fast Study 47 27 7 7 7 7 7 7	44	Robert Williams		5-9	0-0	0-0		5	10	0	10	3	1	4	1	25
FG % 1st Half: 13-27 48.1% 2nd half: 16-30 53.3% Game: 29-57 50.9% Deadball Deadball 3FG % 1st Half: 172 58.3% 2nd half: 3-7 42.9% Game: 10-19 52.6% Deadball Rebounds 2F7 % 1st Half: 13-16 6.3% 0.0% Game: 10-19 52.6% Rebounds 2 Officials: Brian Shey, Tim Gattis, Marc Ellard Technical fouls: Saint Francis-None. Texas A&M-None. Attendance: 9207 Score by periods 1st 2nd Total Site Site Points Fast Fast Saint Francis 19 39 58 SFU-M 18 16 10 7 20								2								
3FG % 1st Half: 7-12 58.3% 2nd half: 3-7 42.9% Game: 10-19 52.6% Rebounds FT % 1st Half: 13-16 81.3% 2nd half: 0-4 0.0% Game: 13-20 65.0% 2 Officials: Brian Shey, Tim Gattis, Narc Ellard Technical Foulis: Saint Francis-None. Total None. None. None. Attendance: 9207 Score by periods 1st 2nd Total Points In Off 2nd Fast Saint Francis 19 39 58 SFU-M 18 16 10 7 20		Totals		29-57	10-19	13-20	17	25	42	14	81	21	15	8	6	200
Saint Francis 19 39 58 Points Paint T/O Chance Break Bench Staint Francis 4C 2F 91 SFU-M 18 16 10 7 20	3FG FT Offic Tech	3 % 1st Half: 7-12 58.3% 7 % 1st Half: 13-16 81.3% cials: Brian Shey, Tim Gattis nnical fouls: Saint Francis-Ne	6 2nd 6 2nd	d half: 3 d half: 0 : Ellard	-7 42.9	% Gan	ne: 1	0-19	52	.6%						ebounds
Samt Francis 19 39 30 SFU-M 18 16 10 7 20	Sco	re by periods														
	Sair	nt Francis														
	Tex	as A&M	46	35 8	31											

18

Game #10: #19 Arizona 67, A&M 63 (Houston)

Ar	izona 67 • 10-2													
			Total	3-Ptr		Rebo	ounds	5.						
##	Player		FG-FGA	FG-FGA	FT-FTA	Off D	Def To	ot	PF T	A	TO	Blk	Stl	Min
01	Rawle Alkins	*	3-12	0-3	6-6	3	2	5	2 1	2 6	3	0	2	37
02	Kobi Simmons	*	4-10	0-3	6-9	2	3	5	2 14	1 3	2	0	0	37
05	Kadeem Allen	*	0-6	0-3	2-3	1	6	7	2	2 4	3	0	5	36
10	Lauri Markkanen	*	5-10	3-5	4-4	3	4	7	1 1	7 0	0	0	2	37
14	Dusan Ristic	*	8-12	0-0	2-2	2	3	5	4 1	3 0	0	1	1	26
21	Chance Comanche		1-3	0-0	0-0	0	0	0	2	2 0	0	0	0	12
25	Keanu Pinder		1-2	0-1	0-0	1	3	4	3	2 1	1	3	0	15
	Team					1	1	2						
	Totals		22-55	3-15	20-24	13 2	22 3	15	16 6	7 14	9	4	10	200
3FC	6 % 1st Half: 14-29 48.3% 6 % 1st Half: 2-8 25.0% 7 % 1st Half: 11-12 91.7%	2nd	d half: 1	-26 30.8 -7 14.3 -12 75.0	3% Gan	ne: 22 ne: 3 ne: 20	-15	40.0 20.0 83.3	0%					Deadball ebounds 1

Texas A&M 63 • 7-3

			Total	3-Ptr		Reb	ooun	ıds							
##	Player		FG-FGA	FG-FGA	FT-FTA	Off	Def	Tot	PF	TP	Α	то	Blk	Stl	Min
01	DJ Hogg	*	4-10	2-5	0-0	0	0	0	3	10	1	5	0	1	26
03	Admon Gilder	*	5-10	1-2	2-2	2	3	5	3	13	3	1	0	2	39
05	JC Hampton	*	0-3	0-1	2-2	2	1	3	2	2	3	2	0	0	22
10	Tonny Trocha-Morelos	*	0-5	0-2	0-0	4	6	10	4	0	6	3	0	0	35
34	Tyler Davis	*	8-14	0-0	5-10	4	6	10	2	21	2	1	2	0	33
02	Eric Vila		0-1	0-0	0-1	0	1	1	1	0	3	0	0	2	17
12	Chris Collins		0-0	0-0	0-0	0	0	0	0	0	0	0	0	0	1
42	Tavario Miller		0-2	0-0	0-0	1	1	2	1	0	0	0	0	0	4
44	Robert Williams		8-11	0-0	1-2	1	2	3	4	17	0	2	1	0	23
	Team					1	2	3							
	Totals		25-56	3-10	10-17	15	22	37	20	63	18	14	3	5	200
3FG	6 % 1st Half: 10-28 35.7% 6 % 1st Half: 2-7 28.6% 7 % 1st Half: 6-9 66.7%	2nc		-28 53.6 -3 33.3 -8 50.0	3% Gan	ne: 2 ne: 3 ne: 1	3-10	30	.6% .0% .8%						Deadball Lebounds 1,1
Tech	cials: Tony Padilla, Mike Reed, nnical fouls: Arizona-None. Tex ndance: 8777			è.											

Score by periods	1st	2nd	Total		In	Off	2nd	Fast	
Arizona	41	26	67	Points ARIZ	Paint	T/0	Chance	Break	В
Texas A&M	28	35	63	TAMU	32	18 16	13	2	

Game #12: Tennessee 73, A&M 63 (College Station)

	nnessee 73 • 8-5; 1-0	-	Total	3-Ptr		Ret	ooun	ds							
##	Player		FG-FGA	FG-FGA	FT-FTA	Off	Def	Tot	PF	TP	A	то	Blk	Stl	Min
01	Lamonte Turner	*	2-6	2-5	8-8	0	4	4	4	14	4	2	1	2	22
02	Grant Williams	*	4-7	0-1	4-5	2	3	5	2	12	0	0	6	1	31
03	Robert Hubbs III	*	3-10	0-2	0-0	2	1	3	0	6	2	1	0	1	29
11	Kyle Alexander	*	1-1	0-0	3-4	0	5	5	1	5	0	0	1	0	15
23	Jordan Bowden	*	2-4	2-4	0-0	0	0	0	2	6	1	1	0	0	13
00	Jordan Bone		0-3	0-1	0-0	0	0	0	0	0	1	0	0	0	8
05	Admiral Schofield		2-3	0-0	0-0	1	3	4	4	4	0	0	0	0	7
12	Kwe Parker		0-2	0-2	0-0	0	1	1	1	0	1	0	0	0	11
15	Detrick Mostella		5-14	3-9	0-0	1	3	4	1	13	4	2	0	1	31
21	Lew Evans		0-0	0-0	3-4	0	1	1	5	3	0	0	0	0	14
25	Shembari Phillips		4-8	0-2	2-4	1	5	6	3	10	3	4	1	0	19
	Team					2	2	4							
	Totals		23-58	7-26	20-25	9	28	37	23	73	16	10	9	5	200
3FG	% 1st Half: 2-11 18.2%	2nd	half: 12 half: 5- half: 15	15 33.3	% Gan	ne: 2 ne: 2 ne: 2	7-26	26	.7% .9% .0%						Deadball ebounds 5

Texas A&M 63 • 8-4; 0-1 SEC

I e	kas A&M 63 • 8-4; 0-1	SE	C												
			Total	3-Ptr		Reb	ooun	ds							
##	Player		FG-FGA	FG-FGA	FT-FTA	Off	Def	Tot	PF	TP	Α	то	Blk	Stl	Min
01	DJ Hogg	*	7-16	3-7	4-6	0	5	5	2	21	2	4	0	0	34
03	Admon Gilder	*	5-13	0-3	4-5	3	2	5	3	14	3	5	0	2	37
05	JC Hampton	*	2-5	2-3	5-6	1	2	3	2	11	3	0	0	0	30
10	Tonny Trocha-Morelos	*	1-9	0-4	1-3	4	8	12	4	3	1	1	1	0	34
34	Tyler Davis	*	3-9	0-0	0-2	4	5	9	3	6	1	4	0	1	31
23	Caleb Smith		0-0	0-0	0-0	0	0	0	0	0	0	0	0	0	6
42	Tavario Miller		1-3	0-0	0-0	1	2	3	1	2	0	0	0	0	14
44	Robert Williams		2-6	0-0	2-2	1	2	3	3	6	0	2	1	0	14
	Team					4	0	4							
	Totals		21-61	5-17	16-24	18	26	44	18	63	10	16	2	3	200
3FG FT Offic Tech	W 1st Half: 10-32 31.3% % 1st Half: 3-8 37.5% % 1st Half: 6-8 75.0% idals: Doug Shows, Joe DeRosanical Fouls: Tennessee-None. nical fouls: Tennessee-None. ndance: 9199	2nc 2nc a, Le	l half: 10 ee Cassell	-9 22.2 -16 62.5	% Gan	ne: 2 ne: ! ne: 1	5-17	29	.4% .4% .7%						Deadball ebounds 2

Score by periods	1st	2nd	Total		In	Off	2nd	Fast	
Tennessee	29	44	73	Points	Paint	T/0	Chance	Break	Bench
Texas A&M	29	34	63	TAMU	24 32	6	18	ь 12	30 8

12/17

12/29

1/3

Game #13: Kentucky 100, A&M 58 (Lexington, KY)

			Total	3-Ptr		Reb	ound	ds .							
#	Player		FG-FGA	FG-FGA	FT-FTA	Off D	Def '	Tot	PF	TP	Α	то	Blk	Stl	Min
1	DJ Hogg	f	1-7	1-3	0-0	1	3	4	0	3	2	7	0	0	28
2	Tavario Miller	f	1-2	0-0	1-2	1	2	3	3	3	1	2	0	0	15
4	Tyler Davis	с	4-6	0-0	5-6	1	1	2	3	13	2	7	1	0	24
3	Admon Gilder	g	5-13	2-3	1-3	2	4	6	5	13	2	1	0	2	29
2	Chris Collins	g	2-3	1-1	0-0	0	3	3	3	5	1	3	0	0	22
2	Eric Vila		0-0	0-0	2-2	1	0	1	1	2	1	0	0	0	10
5	JC Hampton		1-3	1-2	0-0	0	0	0	3	3	0	2	0	0	18
0	Tonny Trocha-Morelos		2-5	1-3	1-2	1	3	4	3	6	2	1	2	0	26
3	Caleb Smith		1-2	0-1	0-0	0	0	0	0	2	0	0	0	0	7
3	Chase Carlton		0-0	0-0	0-0	0	1	1	1	0	1	0	0	0	4
4	Robert Williams		4-6	0-0	0-2	0	2	2	1	8	0	0	4	0	17
	Team					2	0	2				2			
	Totals		21-47	6-13	10-17	9	19	28	23	58	12	25	7	2	200
FT	% 1st Half: 3-6 50.0% % 1st Half: 4-8 50.0%	2nd	I half: 6	-7 42.9 -9 66.7		ne: 6 ne: 1()-17	58	.2% .8%					R	ebour 4
FT (ei	% 1st Half: 4-8 50.0%	2nd	Total	-9 66.7 3-Ptr	'% Gan	Reb)-17 ound	58 ds	.8%	тр	•	то	DIL		4
FT (ei #	% 1st Half: 4-8 50.0% ntucky 100 • 12-2, 2-0 Player	2nd	Total	-9 66.7 3-Ptr FG-FGA	7% Gan	Reb Off E	ound	58 ds Tot	.8%	TP			Blk	Stl	4 Mir
FT (ei # 3	% 1st Half: 4-8 50.0% ntucky 100 • 12-2, 2-(<u>Player</u> Edrice Adebayo	2nd)	Total FG-FGA 4-6	-9 66.7 3-Ptr FG-FGA 0-0	FT-FTA	Reb Off I	0-17 ound <u>Def</u>	58 ds Tot 3	.8% PF 0	10	1	2	3	Stl 3	4 <u>Mir</u> 23
FT (e) # 3 2	% 1st Half: 4-8 50.0% htucky 100 • 12-2, 2-0 Player Edrice Adebayo Wenyen Gabriel	2nd) f	Total FG-FGA 4-6 1-4	-9 66.7 3-Ptr FG-FGA 0-0 1-2	7% Gan FT-FTA 2-2 2-2	Reb Off I 2	0-17 ound 0ef 2 2	58 ds Tot 3 4	.8% PF 0 3	10 5	1 0	2 0	3 0	Stl 3 0	4 <u>Mir</u> 23
FT (e) # 3 2 0	% 1st Half: 4-8 50.0% htucky 100 • 12-2, 2-(Player Edrice Adebayo Wenyen Gabriel De'Aaron Fox	2nc) f f g	Total FG-FGA 4-6 1-4 5-9	-9 66.7 3-Ptr FG-FGA 0-0 1-2 0-1	7% Gan FT-FTA 2-2 2-2 5-8	Reb Off I 2 1	0-17 ound 0ef 2 2 4	58 ds Tot 3 4 5	.8% PF 0 3 0	10 5 15	1 0 6	2 0 3	3 0 0	Stl 3 0 2	4 Mir 23 23
FT (e) # 3 2 0 5	% 1st Half: 4-8 50.0% htucky 100 • 12-2, 2-0 Player Edrice Adebayo Wenyen Gabriel De'Aaron Fox Malik Monk	2nd) f g g	Total FG-FGA 4-6 1-4 5-9 8-11	-9 66.7 3-Ptr FG-FGA 0-0 1-2 0-1 5-7	 FT-FTA 2-2 2-2 5-8 5-5 	Reb Off I 2 1 0	0-17 ound 0ef 2 2 4 1	58 ds Tot 3 4 5 1	.8% PF 0 3 0 1	10 5 15 26	1 0 6 0	2 0 3	3 0 0	Stl 3 0 2 1	4 Mir 23 23 28 24
FT (e) # 3 2 0 5 3	% 1st Half: 4-8 50.0% htucky 100 • 12-2, 2-(Player Edrice Adebayo Wenyen Gabriel De'Aaron Fox Malik Monk Isaiah Briscoe	2nc) f f g	Total FG-FGA 4-6 1-4 5-9 8-11 5-9	-9 66.7 3-Ptr FG-FGA 0-0 1-2 0-1 5-7 3-3	7% Gan FT-FTA 2-2 2-2 5-8	Reb Off I 2 1	0-17 ound 0ef 2 2 4	58 ds Tot 3 4 5 1 1	.8% PF 0 3 0	10 5 15 26 13	1 0 6	2 0 3	3 0 0	Stl 3 0 2 1 1	4 Mir 23 23 28 24 28
FT (e) # 3 2 0 5 3 1	% 1st Half: 4-8 50.0% htucky 100 • 12-2, 2-0 Player Edrice Adebayo Wenyen Gabriel De'Aaron Fox Malik Monk Isaiah Briscoe Sacha Killeya-Jones	2nd) f g g	Total FG-FGA 4-6 1-4 5-9 8-11	-9 66.7 3-Ptr FG-FGA 0-0 1-2 0-1 5-7	 FT-FTA 2-2 2-2 5-8 5-5 0-0 	Reb Off I 1 2 1 0 1	0-17 ound 0ef 2 2 4 1 0	58 ds Tot 3 4 5 1	.8% PF 0 3 0 1 3	10 5 15 26 13 2	1 0 6 0 7	2 0 3 1 0	3 0 0 0	Stl 3 0 2 1	4 Mir 23 23 28 24 28
FT (e) # 3 2 0 5 3 1 0	% 1st Half: 4-8 50.0% htucky 100 • 12-2, 2-0 Player Edrice Adebayo Wenyen Gabriel De'Aaron Fox Malik Monk Isaiah Briscoe Sacha Killeya-Jones Jonny David	2nd) f g g	Total FG-FGA 4-6 1-4 5-9 8-11 5-9 1-3	-9 66.7 3-Ptr FG-FGA 0-0 1-2 0-1 5-7 3-3 0-0	 Gan FT-FTA 2-2 2-2 5-8 5-5 0-0 0-0 	Reb Off I 2 1 0 1 2	0-17 0und 0ef 2 2 4 1 0 0	58 ds Tot 3 4 5 1 1 2	.8% PF 0 3 0 1 3 1	10 5 15 26 13	1 0 6 0 7 0	2 0 3 1 0 1	3 0 0 0 0 0	Stl 3 0 2 1 1 0	4 Mir 23 23 28 24 28 24 28
FT (ei # 3 2 0 5 3 1 0 1	% 1st Half: 4-8 50.0% htucky 100 • 12-2, 2-(Player Edrice Adebayo Wenyen Gabriel De'Aaron Fox Malik Monk Isaiah Briscoe Sacha Killeya-Jones Jonny David Mychal Mulder	2nd) f g g	Total FG-FGA 4-6 1-4 5-9 8-11 5-9 1-3 1-1	-9 66.7 3-Ptr FG-FGA 0-0 1-2 0-1 5-7 3-3 0-0 1-1	 Gan FT-FTA 2-2 2-2 5-8 5-5 0-0 0-0 2-2 	Reb Off I 1 2 1 0 1 2 0	0-17 0 und 0 ef 2 2 4 1 0 0 0 0	58 ds Tot 3 4 5 1 1 2 0	.8% PF 0 3 0 1 3 1 0	10 5 15 26 13 2 5	1 0 6 0 7 0 0	2 0 3 1 0 1 0	3 0 0 0 0 0	Stl 3 0 2 1 1 0 0	4 Mir 23 28 24 28 24 28 24 28 24 28 24 28 24 28 24 28 24 28 24 28 24 28 24 28 24 28 24 28 28 24 28 28 28 28 28 28 28 28 28 28 28 28 28
FT (e) (** 3 2 0 5 3 1 0 1 4	% 1st Half: 4-8 50.0% htucky 100 • 12-2, 2-0 Player Edrice Adebayo Wenyen Gabriel De'Aaron Fox Malik Monk Isaiah Briscoe Sacha Killeya-Jones Jonny David Mychal Mulder Tai Wynyard	2nd) f g g	Total FG-FGA 4-6 1-4 5-9 8-11 5-9 1-3 1-1 1-3 1-1	-9 66.7 3-Ptr FG-FGA 0-0 1-2 0-1 5-7 3-3 0-0 1-1 1-3	 FT-FTA 2-2 2-2 5-8 5-5 0-0 0-0 2-2 2-2 2-2 	Reb Off I 1 2 1 0 1 2 0 1 2 0 1	0-17 0 ound 0 of 0 1	58 ds Tot 3 4 5 1 1 2 0 2	.8% PF 0 3 0 1 3 1 0 1	10 5 15 26 13 2 5 5	1 0 0 7 0 0 0	2 0 3 1 0 1 0 1	3 0 0 0 0 0 0 0	Stl 3 0 2 1 1 0 0 0	4 Min 23 23 28 24 28 24 28 6 2 28 6 28 4
FT (e) (*** 3 2 0 5 3 1 0 1 4 5 5	% 1st Half: 4-8 50.0% htucky 100 • 12-2, 2-(Player Edrice Adebayo Wenyen Gabriel De'Aaron Fox Malik Monk Isaiah Briscoe Sacha Killeya-Jones Jonny David Mychal Mulder	2nd) f g g	Total FG-FGA 4-6 1-4 5-9 8-11 5-9 1-3 1-1 1-3 0-0	-9 66.7 FG-FGA 0-0 1-2 0-1 5-7 3-3 0-0 1-1 1-3 0-0	 FT-FTA 2-2 2-2 5-8 5-5 0-0 0-0 2-2 2-2 0-0 	Reb Off I 1 2 1 0 1 2 0 1 2 0 1 0	0-17 0 ef 2 2 4 1 0 0 1 0	58 ds Tot 3 4 5 1 1 2 0 2 0	.8% PF 0 3 0 1 3 1 0 1 2	10 5 15 26 13 2 5 5 0	1 0 6 0 7 0 0 0 0 0	2 0 3 1 0 1 0 1 0	3 0 0 0 0 0 0 0 0	Stl 3 0 2 1 1 0 0 0 0 0	4 Min 23 23 28 24 28 6 24 28 6 24 28 6 24 28 6 24 28 6 24 28 6 24 28 4 13
FT (e) (**********************************	% 1st Half: 4-8 50.0% htucky 100 • 12-2, 2-(Player Edrice Adebayo Wenyen Gabriel De'Aaron Fox Malik Monk Isaiah Briscoe Sacha Killeya-Jones Jonny David Mychal Mulder Tai Wynyard Isaac Humphries	2nd) f g g	Total FG-FGA 4-6 1-4 5-9 8-11 5-9 1-3 1-1 1-3 0-0 3-6	-9 66.7 3-Ptr FG-FGA 0-0 1-2 0-1 5-7 3-3 0-0 1-1 1-3 0-0 0-0 0-0	 Gan FT-FTA 2-2 2-2 5-8 5-5 0-0 0-0 2-2 0-0 2-4 	Reb Off I 1 2 1 0 1 2 0 1 0 1 2 0 1 0 2	Def 2 2 4 1 0 0 0 1 0 4	58 ds Tot 3 4 5 1 1 2 0 2 0 6	.8% PF 0 3 0 1 3 1 0 1 2 4	10 5 15 26 13 2 5 5 0 8	1 0 7 0 0 0 0 0 1	2 0 3 1 0 1 0 1 0 0 0	3 0 0 0 0 0 0 0 0 0 0	Stl 3 0 2 1 1 0 0 0 0 0 0	4 Min 23 23 28 24 28 6 24 28 6 24 28 6 24 28 6 24 28 6 24 28 6 24 28 5 5
FT (e) # 3 2 0 5 3 1 0 1 4 5 0 5 3 1 0 5 3 1 0 5 5 3 1 0 5 5 5 5 5 5 5 5 5 5 5 5 5	% 1st Half: 4-8 50.0% htucky 100 • 12-2, 2-0 Player Edrice Adebayo Wenyen Gabriel De'Aaron Fox Mailik Monk Isaiah Briscoe Sacha Killeya-Jones Jonny David Mychal Mulder Tai Wynyard Isaac Humphries Brad Calipari Dominique Hawkins Dillon Pulliam	2nd) f g g	Total FG-FGA 4-6 1-4 5-9 8-11 5-9 1-3 1-1 1-3 0-0 3-6 0-1 2-3 0-0	-9 66.7 3-Ptr FG-FGA 0-0 1-2 0-1 5-7 3-3 0-0 1-1 1-3 0-0 0-1 1-2 0-0 1-2 0-0	% Gan FT-FTA 2-2 2-2 5-8 5-5 0-0 0-0 2-2 2-2 0-0 2-2 0-0 2-4 0-0	Reb Off I 1 2 1 0 1 2 0 1 2 0 1 0 2 1 0 0 2 1 0 0 0 0	Def 2 2 4 1 0 0 0 1 0 0 0 0 0 0 0 0 0 0 0	58 ds Tot 3 4 5 1 1 2 0 2 0 6 1 0 0 0	PF 0 3 0 1 3 1 0 1 2 4 0 1 0 1	10 5 15 26 13 2 5 5 0 8 0 6 0	1 0 6 0 7 0 0 0 0 1 0 1 0	2 0 3 1 0 1 0 1 0 0 0 0 0 0 0	3 0 0 0 0 0 0 0 0 0 0 0 0 0 0	Stl 3 0 2 1 1 0 0 0 0 0 0 0 0 0 0 0 0	Min 23 28 24 28 6 22 8 8 4 13 5 20 20 2
FT (e) # 3 2 0 5 3 1 0 1 4 5 0 5 0 1 4 5 0 5 0 1 4 5 0 1 0 1 4 5 0 1 1 0 1 0 1 0 1 0 1 1 0 1 1 0 1 0 1 1 1 1 1 1 1 1 1 1 1 1 1	% 1st Half: 4-8 50.0% htucky 100 • 12-2, 2-(Player Edrice Adebayo Wenyen Gabriel De'Aaron Fox Malik Monk Isaiah Briscoe Sacha Killeya-Jones Jonny David Mychal Mulder Tai Wynyard Isaac Humphries Brad Calipari Dominique Hawkins	2nd) f g g	Total FG-FGA 4-6 1-4 5-9 8-11 5-9 1-3 1-1 1-3 1-1 1-3 0-0 3-6 0-1 2-3	-9 66.7 -9 66.7 FG-FGA 0-0 1-2 0-1 5-7 3-3 0-0 1-1 1-3 0-0 0-1 1-2 1-2 1-3 1-3 0-0 0-1 1-2 1-3 1-3 0-0 1-1 1-3 0-0 1-2 1-2 1-3 1-3 1-3 1-3 1-3 1-3 1-3 1-3	 Gan FT-FTA 2-2 2-2 5-8 5-5 0-0 0-0 2-2 2-2 0-0 2-2 2-2 0-0 2-4 0-0 1-1 	Reb Off I 1 2 1 0 1 2 0 1 0 2 1 0 2 1 0 2	Def 2 2 4 1 0 0 0 1 0 4 0 0 0	58 Tot 3 4 5 1 1 2 0 2 0 6 1 0 0 3 3 4 5 5 5 5 5 5 5 6 6 1 1 2 0 6 1 0 3 3 5 5 5 5 5 5 5 5 5 5 5 5 5	.8% PF 0 3 0 1 3 1 0 1 2 4 0 1	10 5 15 26 13 2 5 5 5 0 8 0 6	1 0 6 0 7 0 0 0 0 0 1 1 0	2 0 3 1 0 1 0 1 0 0 0 0 0	3 0 0 0 0 0 0 0 0 0 0 0 0	Stl 3 0 2 1 1 0 0 0 0 0 0 0 0 0 2	4 Min 23 23 28 24 28 6 22 88 4 13 5 20
FT (e) # 3 2 0 5 3 1 0 1 4 5 0 5 0 5 0 5 0 5 0 5 5 1 0 5 5 5 5 5 5 5 5 5 5 5 5 5	% 1st Half: 4-8 50.0% htucky 100 • 12-2, 2-(Player Edrice Adebayo Wenyen Gabriel De'Aaron Fox Malik Monk Isaiah Briscoe Sacha Killeya-Jones Jonny David Mychal Mulder Tai Wynyard Isaac Humphries Brad Calipari Domlinigue Hawkins Dillon Pulliam Derek Willis Team	2nd) f g g	Total FG-FGA 4-6 1-4 5-9 8-11 5-9 1-3 1-1 1-3 0-0 3-6 0-1 2-3 0-0 2-7	-9 66.7 3-Ptr FG-FGA 0-0 1-2 0-1 5-7 3-3 0-0 1-1 1-3 0-0 0-1 1-2 0-0 0-1 1-2 0-0 1-2 0-0 1-1 1-3 0-0 0-1 1-2 0-0 1-1 1-3 0-0 0-1 1-2 0-0 1-1 1-3 0-0 0-1 1-2 0-0 1-1 1-3 0-0 0-1 1-2 0-0 1-1 1-3 0-0 0-1 1-3 0-0 1-1 1-3 0-0 0-1 1-3 0-0 1-1 1-3 0-0 0-1 1-3 0-0 0-1 1-1 1-1 1-3 0-0 0-1 1-2 1-1 1-3 0-0 0-1 1-2 1-1 1-2 1-2 0-1 1-3 0-0 0-1 1-2 1-1 1-2 1-2 0-0 1-2 1-1 1-2 1-2 0-0 1-2 1-2 1-1 1-2 1-2 0-0 0-1 1-2 1-1 1-2 1-2 0-0 0-1 1-2 1-2 1-2 0-0 0-1 1-2 0-0 0-1 1-2 0-0 0-1 1-2 0-0 0-1 1-2 0-0 0-1 1-2 0-0 0-1 1-2 0-0 0-1 1-2 0-0 0-1 1-2 0-0 0-1 1-2 0-0 0-1 1-2 0-0 0-1 1-2 0-0 1-2 0-0 0-1 1-2 0-0 1-2 0-0 1-2 0-0 1-2 0-0 1-2 0-0 1-2 0-0 1-2 1-2 0-0 1-2 0-0 1-2 1-2 0-0 1-2 1-2 0-0 1-2 1-2 1-2 1-2 1-2 1-2 1-2 1-2	% Gan FT-FTA 2-2 2-2 2-2 5-5 0-0 0-0 2-2 2-2 2-2 0-0 2-4 0-0 1-1 0-0 0-0 0-0 1-1	Reb Off E 1 2 1 0 1 2 0 1 0 2 1 0 2 1 0 0 1 0 2 1 0 0 1 1 0 1 1 0 1 1 0 1 0	Def 0 Def 0 2 2 4 1 0 0 0 1 0 0 4 0 0 0 2 1	58 ds Tot 3 4 5 1 1 2 0 2 0 6 1 0 0 3 2	PF 0 3 0 1 3 1 0 1 2 4 0 1 0 0 0	10 5 15 26 13 2 5 5 0 8 0 8 0 6 0 5	1 0 6 0 7 0 0 0 0 1 0 1 0 0	2 0 3 1 0 1 0 1 0 0 0 0 0 1	3 0 0 0 0 0 0 0 0 0 0 0 0 0 0	Stl 3 0 2 1 1 1 0 0 0 0 0 0 0 0 0 0 1	4 Mir 23 23 28 24 28 24 28 24 28 24 28 20 22 20 22 20 21
FT (e) # 3 2 0 5 3 1 0 1 4 5 0 5 0 5 0 5 0 5 0 5 5 1 0 5 5 5 5 5 5 5 5 5 5 5 5 5	% 1st Half: 4-8 50.0% htucky 100 • 12-2, 2-(Player Edrice Adebayo Wenyen Gabriel De'Aaron Fox Malik Monk Isaiah Briscoe Sacha Killeya-Jones Jonny David Mychal Mulder Tai Wynyard Isaac Humphries Brad Calipari Dominique Hawkins Dillon Pulliam Derek Willis	2nd) f g g	Total FG-FGA 4-6 1-4 5-9 8-11 5-9 1-3 1-1 1-3 0-0 3-6 0-1 2-3 0-0	-9 66.7 3-Ptr FG-FGA 0-0 1-2 0-1 5-7 3-3 0-0 1-1 1-3 0-0 0-1 1-2 0-0 1-2 0-0	% Gan FT-FTA 2-2 2-2 5-8 5-5 0-0 0-0 2-2 2-2 0-0 2-4 0-0 1-1 0-0	Reb Off I 1 2 1 0 1 2 0 1 0 2 1 0 2 1 0 0 1 1 0 0 1 1 0 0 1 1	Def 0 Def 0 2 2 4 1 0 0 0 1 0 0 4 0 0 0 2	58 Tot 3 4 5 1 1 2 0 2 0 6 1 0 0 3 3 4 5 5 5 5 5 5 5 6 6 1 1 2 0 6 1 0 3 3 5 5 5 5 5 5 5 5 5 5 5 5 5	PF 0 3 0 1 3 1 0 1 2 4 0 1 0 1	10 5 15 26 13 2 5 5 0 8 0 6 0	1 0 6 0 7 0 0 0 0 1 0 1 0	2 0 3 1 0 1 0 1 0 0 0 0 0 0 0	3 0 0 0 0 0 0 0 0 0 0 0 0 0 0	Stl 3 0 2 1 1 0 0 0 0 0 0 0 0 0 0 0 0	4 Mir 23 23 28 24 28 6 22 28 6 22 28 24 28 24 28 24 28 24 28 24 28 24 28 24 28 24 28 29 28 29 29 29 29 29 29 29 29 29 29 29 29 29
FT (e) ** 3 2 0 5 3 1 0 1 4 5 0 5 0 5 0 5 0 5 0 5 5 0 5 5 0 5 5 0 5 5 5 5 5 5 5 5 5 5 5 5 5	% 1st Half: 4-8 50.0% htucky 100 • 12-2, 2-(Player Edrice Adebayo Wenyen Gabriel De'Aaron Fox Malik Monk Isaiah Briscoe Sacha Killeya-Jones Jonny David Mychal Mulder Tai Wynyard Isaac Humphries Brad Calipari Domlinigue Hawkins Dillon Pulliam Derek Willis Team	2nd)	Total FG-FGA 4-6 1-4 5-9 8-11 5-9 1-3 1-1 1-3 0-0 3-6 0-1 2-3 0-0 2-7 33-63	-9 66.7 3-Ptr FG-FGA 0-0 1-2 0-1 5-7 3-3 0-0 1-1 1-3 0-0 0-1 1-2 0-0 0-1 1-2 0-0 1-2 0-0 1-1 1-3 0-0 0-1 1-2 0-0 1-1 1-3 0-0 0-1 1-2 0-0 1-1 1-3 0-0 0-1 1-2 0-0 1-1 1-3 0-0 0-1 1-2 0-0 1-1 1-3 0-0 0-1 1-3 0-0 1-1 1-3 0-0 0-1 1-3 0-0 1-1 1-3 0-0 0-1 1-3 0-0 0-1 1-1 1-1 1-3 0-0 0-1 1-2 1-1 1-3 0-0 0-1 1-2 1-1 1-2 1-2 0-1 1-3 0-0 0-1 1-2 1-1 1-2 1-2 0-0 1-2 1-1 1-2 1-2 0-0 1-2 1-2 1-1 1-2 1-2 0-0 0-1 1-2 1-1 1-2 1-2 0-0 0-1 1-2 1-2 1-2 0-0 0-1 1-2 0-0 0-1 1-2 0-0 0-1 1-2 0-0 0-1 1-2 0-0 0-1 1-2 0-0 0-1 1-2 0-0 0-1 1-2 0-0 0-1 1-2 0-0 0-1 1-2 0-0 0-1 1-2 0-0 0-1 1-2 0-0 1-2 0-0 0-1 1-2 0-0 1-2 0-0 1-2 0-0 1-2 0-0 1-2 0-0 1-2 0-0 1-2 1-2 0-0 1-2 0-0 1-2 1-2 0-0 1-2 1-2 0-0 1-2 1-2 1-2 1-2 1-2 1-2 1-2 1-2	 Gan FT-FTA 2-2 5-8 5-5 5-0 0-0 0-0 2-2 0-0 2-2 0-0 2-2 0-0 1-1 0-0 0-0 1-1 0-0 0-0 21-26 	Reb Off E 1 2 1 0 1 2 0 1 0 2 1 0 2 1 0 0 1 0 2 1 0 0 1 1 0 1 1 0 1 1 0 1 0	Def 2 2 4 1 0 0 0 0 1 0 0 0 0 1 0 0 0 0 1 0 0 0 1 1 7 17	58 Tot 3 4 5 1 1 2 0 2 0 6 1 0 0 3 2 30	.8% PF 0 3 0 1 3 1 0 1 2 4 0 1 0 0 1 1 0 1 1 5 4 0 1 1 1 0 1 1 1 5 1 1 1 1 1 1 1 1 1 1 1	10 5 15 26 13 2 5 5 0 8 0 8 0 6 0 5	1 0 6 0 7 0 0 0 0 1 0 1 0 0	2 0 3 1 0 1 0 1 0 0 0 0 0 1	3 0 0 0 0 0 0 0 0 0 0 0 0 0 0	Stl 3 0 2 1 1 1 0 0 0 0 0 0 0 0 0 0 1 1	4 Mir 22 28 24 28 6 22 28 6 6 22 28 24 28 6 6 22 28 24 28 24 28 24 28 24 28 24 28 24 28 24 28 24 28 24 28 24 28 24 28 29 28 29 28 29 29 28 29 29 29 29 29 29 29 29 29 29 29 29 29

Officials: Anthony Jordan, Karl Hess, Bryon Jarrett Technical fouls: Texas A&M-None. Kentucky-None. Attendance: 23455

core by periods	1st	2nd	Total		In	Off	2nd	Fast	
Texas A&M	27	31	58	Points	Paint	T/0	Chance	Break	Ben
Kentucky	50	50	100	TAMU UK	28 34	35	3 21	15	21 31

Game #15: A&M 92,	151162	College	Station	
	LJU UZ	CONCEC	Julion	

1/11

LS	U 62 • 9-6 (1-3 SEC)														
			Total	3-Ptr		Reb	oun	ds							
##	Player		FG-FGA	FG-FGA	FT-FTA	Off			PF	TP	Α	то	Blk	Stl	Min
01	Duop Reath	*	4-13	0-1	1-3	1	2	3	3	9	0	0	0	0	26
02	Antonio Blakeney	*	7-15	2-4	1-3	1	6	7	3	17	2	2	0	0	34
10	Branden Jenkins	*	0-4	0-2	0-0	1	1	2	1	0	0	2	0	0	11
11	Jalyn Patterson	*	3-7	0-2	2-2	1	2	3	2	8	4	1	0	1	26
44	Wayde Sims	*	3-7	0-0	2-2	1	2	3	4	8	0	2	0	3	28
00	Brandon Sampson		3-7	1-2	0-0	0	2	2	2	7	4	0	0	1	19
03	Elbert Robinson III		1-1	0-0	1-6	3	0	3	3	3	0	0	0	0	11
04	Skylar Mays		3-8	0-3	2-2	0	2	2	2	8	3	3	0	2	22
05	Kieran Hayward		0-0	0-0	0-0	0	0	0	0	0	0	0	0	0	6
12	Marshall Graves		0-1	0-0	0-0	0	0	0	1	0	0	0	0	0	2
20	Brian Bridgewater		0-0	0-0	0-0	0	0	0	1	0	0	1	0	0	2
21	Aaron Epps		1-5	0-0	0-0	3	3	6	0	2	1	1	0	0	13
	Team					1	0	1							
					0_10	12	20	32	22	62	14	12	0	7	200
3FG	FG % 1st Half: 9-30 30.0% 2nd half: 16-38 42.1% Game: 25-68 36.8% Deadb 3FG % 1st Half: 2-6 33.3% 2nd half: 1-8 12.5% Game: 3-14 21.4% Rebour FT % 1st Half: 7-15 46.7% 2nd half: 2-3 66.7% Game: 9-18 50.0% 3														
3FG FT	5 % 1st Half: 9-30 30.0% 5 % 1st Half: 2-6 33.3%	2nc 2nc	I half: 16 I half: 1 I half: 2 E C)	-38 42.1 -8 12.5 -3 66.7	% Gan % Gan	ne: 2 ne: 3 ne: 9	5-68 3-14 9-18	36 21 50	.8% .4%	021	11	12	U	, L	Deadball
3FG FT Te	3 % 1st Half: 9-30 30.0% 3 % 1st Half: 2-6 33.3% 5 % 1st Half: 7-15 46.7% xas A&M 92 ● 9-6 (1-3	2nc 2nc	i half: 16 half: 1 half: 2 EC) Total	-38 42.1 -8 12.5 -3 66.7 3-Ptr	% Gan % Gan % Gan	ne: 2 ne: 3 ne: 9	5-68 3-14 9-18	36 21 50 ds	.8% .4% .0%				-	E R	Deadball ebounds 3
3FG FT Te:	§% 1st Half: 9-30 30.0% §% 1st Half: 2-6 33.3% % 1st Half: 7-15 46.7% xas A&M 92 ● 9-6 (1-3 Player	2nd 2nd SE	half: 16 half: 1 half: 2 C) Total FG-FGA	-38 42.1 -8 12.5 -3 66.7 3-Ptr FG-FGA	% Gan % Gan % Gan	ne: 2 ne: 2 ne: 2 ne: 9 Net	5-68 3-14 9-18 00un Def	36 21 50 ds Tot	.8% .4% .0%	ТР	A	то	Blk	L R Stl	Deadball ebounds 3 Min
3FC FT Te: ## 01	9% 1st Half: 9-30 30.0% 9% 1st Half: 2-6 33.3% % 1st Half: 7-15 46.7% xas A&M 92 • 9-6 (1-3 Player DJ Hogg	2nd 2nd SE	half: 16 half: 1 half: 2 EC) Total FG-FGA 5-10	-38 42.1 -8 12.5 -3 66.7 3-Ptr FG-FGA 0-3	% Gan % Gan % Gan <u>FT-FTA</u> 0-0	ne: 2 ne: 3 ne: 9 Ret Off 2	5-68 3-14 9-18 00un <u>Def</u>	36 21 50 ds <u>Tot</u> 7	.8% .4% .0% PF 3	TP 10	<u>A</u>	<u>TO</u> 3	Blk 3	L R Stl 2	Deadball ebounds 3 Min 22
3FG FT Te: ## 01 03	% 1st Half: 9-30 30.0% % 1st Half: 2-6 33.3% % 1st Half: 7-15 46.7% xas A&M 92 • 9-6 (1-3 Player DJ Hogg Admon Gilder	2nd 2nd SE	half: 16 half: 1 half: 2 EC) Total FG-FGA 5-10 3-6	-38 42.1 -8 12.5 -3 66.7 3-Ptr FG-FGA 0-3 1-3	% Gan % Gan % Gan <u>FT-FTA</u> 0-0 7-8	ne: 2 ne: 3 ne: 9 Ret Off 2 0	5-68 3-14 9-18 00un Def 5 2	36 21 50 ds <u>Tot</u> 7 2	.8% .4% .0% PF 3 2	TP 10 14	A 2 3	TO 3	Blk 3	L R Stl 2 1	Min 22 24
3FG FT Te : ## 01 03 12	9% 1st Half: 9-30 30.0% 9% 1st Half: 2-6 33.3% 9% 1st Half: 7-15 46.7% xas A&M 92 • 9-6 (1-3 9 9 Player DJ Hogg Admon Gilder Chris Collins Chris Collins 10	2nd 2nd SE * *	half: 16 half: 1 half: 2 EC) Total FG-FGA 5-10 3-6 4-6	-38 42.1 -8 12.5 -3 66.7 3-Ptr FG-FGA 0-3 1-3 2-4	% Gan % Gan % Gan <u>FT-FTA</u> 0-0 7-8 2-2	ne: 2 ne: 3 ne: 9 Ret Off 2 0 0	5-68 3-14 9-18 00un Def 5 2 4	36 21 50 ds Tot 7 2 4	.8% .4% .0% PF 3 2 2	TP 10 14 12	A 2 3 8	TO 3 1 2	Blk 3 0	1 R Stl 2 1 0	Min 22 24 26
3FG FT Te 01 03 12 34	% 1st Half: 9-30 30.0% % 1st Half: 2-6 33.3% % 1st Half: 7-15 46.7% xas A&M 92 • 9-6 (1-3 9-6 1-3 Player DJ Hogg Admon Gilder Chris Collins Tyler Davis 7	2nd 2nd SE * * *	half: 16 half: 1 half: 2 EC) Total FG-FGA 5-10 3-6 4-6 4-5	-38 42.1 -8 12.5 -3 66.7 FG-FGA 0-3 1-3 2-4 0-0	% Gan % Gan % Gan % Gan 0-0 7-8 2-2 0-0	ne: 2 ne: 3 ne: 9 Ret Off 2 0 0 1	5-68 3-14 9-18 00un Def 5 2 4 4	36 21 50 ds <u>Tot</u> 7 2 4 5	.8% .4% .0% PF 3 2 2 3	TP 10 14 12 8	A 2 3 8 1	TO 3 1 2 0	Blk 3 0 0	Stl 2 1 0 0	Min 22 24 26 16
3FG FT Te: ## 01 03 12 34 44	% 1st Half: 9-30 30.0% % 1st Half: 2-6 33.3% % 1st Half: 7-15 46.7% xas A&M 92 • 9-6 (1-3 Player DJ Hogg Admon Gilder Chris Collins Tyler Davis Robert Williams Player Player	2nd 2nd SE * *	half: 16 half: 1 half: 2 C) Total FG-FGA 5-10 3-6 4-6 4-5 5-6	-38 42.1 -8 12.5 -3 66.7 3-Ptr FG-FGA 0-3 1-3 2-4 0-0 0-1	% Gan % Gan % Gan <u>FT-FTA</u> 0-0 7-8 2-2 0-0 2-6	ne: 2 ne: 3 ne: 9 Ne: 9 Net Off 2 0 0 1 2	5-68 3-14 9-18 00un Def 5 2 4 4 4 4	36 21 50 ds Tot 7 2 4 5 6	.8% .4% .0% PF 3 2 2 3 1	TP 10 14 12 8 12	A 2 3 8 1	TO 3 1 2 0 2	Blk 3 0 0 4	Stl 2 1 0 0	Min 22 24 26 16 22
3FG FT Te: ## 01 03 12 34 44 00	9% 1st Half: 9-30 30.0% 9% 1st Half: 2-6 33.3% 9% 1st Half: 7-15 46.7% xas A&M 92 • 9-6 (1-3 D Hogg DJ Hogg Admon Gilder Chris Collins Tyler Davis Robert Williams Kobie Eubanks	2nd 2nd SE * * *	half: 16 half: 1 half: 1 half: 2 C) Total FG-FGA 5-10 3-6 4-6 4-5 5-6 1-2	-38 42.1 -8 12.5 -3 66.7 FG-FGA 0-3 1-3 2-4 0-0 0-1 0-1	% Gan % Gan % Gan <u>FT-FTA</u> 0-0 7-8 2-2 0-0 2-6 0-0	Ret Off 2 0 1 2 0	5-68 3-14 9-18 00un Def 5 2 4 4 4 4 0	36 21 50 ds <u>Tot</u> 7 2 4 5 6 0	.8% .4% .0% PF 3 2 2 3 1 1	TP 10 14 12 8 12 2	A 2 3 8 1 1 0	TO 3 1 2 0 2 1	Blk 3 0 0 4 0	Stl 2 1 0 0 0 0	Min 22 24 26 16 22 9
3FG FT Te: ## 01 03 12 34 44 00 02	% 1st Half: 9-30 30.0% % 1st Half: 2-6 33.3% % 1st Half: 7-15 46.7% xas A&M 92 • 9-6 (1-3) Player D DJ Hogg Admon Gilder Chris Collins Tyler Davis Robert Williams Kobie Eubanks Eric Vila Eric Vila Eric Vila	2nd 2nd SE * * *	half: 16 half: 12 half: 1 half: 2 EC) Total FG-FGA 5-10 3-6 4-6 4-6 4-5 5-6 1-2 0-1	-38 42.1 -8 12.5 -3 66.7 FG-FGA 0-3 1-3 2-4 0-0 0-1 0-1 0-1 0-0	% Gan % Gan	ne: 2 ne: 3 ne: 9 0 0 1 2 0 0 1 2 0 0 0	5-68 3-14 9-18 00un Def 5 2 4 4 4 4 0 3	36 21 50 ds <u>Tot</u> 7 2 4 5 6 0 3	.8% .4% .0% PF 3 2 2 3 1 1 0	TP 10 14 12 8 12 2 0	A 2 3 8 1 1 0 2	TO 3 1 2 0 2 1 0	Blk 3 0 0 4 0	Stl 2 1 0 0 0 0 0	Min 22 24 26 16 22 9 8
3FG FT Te: ## 01 03 12 34 44 00 02 05	% 1st Half: 9-30 30.0% % 1st Half: 2-6 33.3% % 1st Half: 7-15 46.7% xas A&M 92 • 9-6 (1-3 Player DJ Hogg Admon Gilder Chris Collins Tyler Davis Robert Williams Kobie Eubanks Eric Vila JC Hampton JC Hampton JC Hampton	2nd 2nd SE * * *	I half: 16 I half: 1 I half: 2 EC) Total FG-FGA 5-10 3-6 4-6 4-5 5-6 1-2 0-1 1-3	-38 42.1 -8 12.5 -3 66.7 FG-FGA 0-3 1-3 2-4 0-0 0-1 0-1 0-1 0-0 1-3	% Gan % Gan	Ret Off 2 0 1 2 0 0 0 0 0 0 0 0	5-68 3-14 9-18 00un Def 5 2 4 4 4 4 4 0 3 3	36 211 50 ds Tot 7 2 4 5 6 0 3 3 3	.8% .4% .0% PF 3 2 2 3 1 1 0 0	TP 10 14 12 8 12 2 0 9	A 2 3 8 1 1 0 2 3	TO 3 1 2 0 2 1 0 2 1 0 2	Blk 3 0 0 0 4 0 0 0	5ti 2 1 0 0 0 0 0 2	Min 22 24 26 16 22 9 8 21
3FG FT Te	9% 1st Half: 9-30 30.0% 9% 1st Half: 2-6 33.3% 9% 1st Half: 7-15 46.7% xas A&M 92 • 9-6 (1-3 Player DJ Hogg Admon Gilder Chris Collins Tyler Davis Robert Williams Kobie Eubanks Eric Vila JC Hampton Tonny Trocha-Morelos	2nd 2nd SE * * *	I half: 16 I half: 1 I half: 2 EC Total FG-FGA 5-10 3-6 4-6 4-5 5-6 1-2 0-1 1-3 6-14	-38 42.1 -8 12.5 -3 66.7 FG-FGA 0-3 1-3 2-4 0-0 0-1 0-1 0-0 1-3 2-6	% Gan % Gan % Gan % Gan 7-8 2-2 0-0 2-6 0-0 0-0 6-6 0-0	ne: 2 ne: 3 ne: 9 Net Off 2 0 1 2 0 0 1 2 0 0 0 2	5-68 3-14 9-18 00un Def 5 2 4 4 4 4 4 0 3 3 4	36 211 50 ds Tot 7 2 4 5 6 0 3 3 6	.8% .4% .0% PF 3 2 2 3 1 1 0 0 1	TP 10 14 12 8 12 2 0 9 14	A 2 3 8 1 1 0 2 3 1	TO 3 1 2 0 2 1 0 2 1 0 2 0	Blk 3 0 0 0 4 0 0 0 3	Stil 2 1 0 0 0 0 0 2 2	Min 22 24 26 16 22 9 8 21 25
3FG FT Te: ## 01 03 12 34 44 00 02 05 10 23	9% 1st Half: 9-30 30.0% 9% 1st Half: 2-6 33.3% 9% 1st Half: 7-15 46.7% xas A&M 92 • 9-6 (1-3 Player DJ Hogg Admon Gilder Chris Collins Tyler Davis Robert Williams Kobie Eubanks Eric Vila JC Hampton Tonny Trocha-Morelos Caleb Smith	2nd 2nd SE * * *	i half: 16 half: 1 half: 2 EC) Total <u>FG-FGA</u> 5-10 3-6 4-6 4-5 5-6 1-2 0-1 1-3 6-14 0-1	-38 42.1 -8 12.5 -3 66.7 -3 -Ptr FG-FGA 0-3 1-3 2-4 0-0 0-1 0-1 0-1 0-1 0-1 2-6 0-0	% Gan % Gan % Gan % Gan % Gan 7-8 2-2 0-0 2-6 0-0 0-0 6-6 0-0 0-0 0-0	Reb Off 2 0 0 1 2 0 0 0 0 2 0 0 0 0 2 0	5-68 3-14 9-18 0000 5 2 4 4 4 4 4 0 3 3 4 1	36 211 50 ds Tot 7 2 4 5 6 0 3 3 6 1	.8% .4% .0% PF 3 2 2 3 1 1 0 0 1 0 1 0	TP 10 14 12 8 12 2 0 9 14 0	A 2 3 8 1 1 0 2 3 1 2	TO 3 1 2 0 2 1 0 2 0 2 0 1	Blk 3 0 0 0 4 0 0 0 3 0	Stil 2 1 0 0 0 0 0 2 2 0	Min 22 24 26 16 22 9 8 21 25 4
3FG FT Te <i>##</i> 01 03 12 34 44 00 02 05 10	9% 1st Half: 9-30 30.0% 9% 1st Half: 2-6 33.3% 9% 1st Half: 7-15 46.7% xas A&M 92 • 9-6 (1-3 Player DJ Hogg Admon Gilder Chris Collins Tyler Davis Robert Williams Kobie Eubanks Eric Vila JC Hampton Tonny Trocha-Morelos	2nd 2nd SE * * *	I half: 16 I half: 1 I half: 2 EC Total FG-FGA 5-10 3-6 4-6 4-5 5-6 1-2 0-1 1-3 6-14	-38 42.1 -8 12.5 -3 66.7 FG-FGA 0-3 1-3 2-4 0-0 0-1 0-1 0-0 1-3 2-6	% Gan % Gan % Gan % Gan 7-8 2-2 0-0 2-6 0-0 0-0 6-6 0-0	ne: 2 ne: 3 ne: 9 Net Off 2 0 1 2 0 0 1 2 0 0 0 2	5-68 3-14 9-18 00un Def 5 2 4 4 4 4 4 0 3 3 4	36 211 50 ds Tot 7 2 4 5 6 0 3 3 6	.8% .4% .0% PF 3 2 2 3 1 1 0 0 1	TP 10 14 12 8 12 2 0 9 14	A 2 3 8 1 1 0 2 3 1	TO 3 1 2 0 2 1 0 2 1 0 2 0	Blk 3 0 0 0 4 0 0 0 3	Stil 2 1 0 0 0 0 0 2 2	Min 22 24 26 16 22 9 8 21 25

Team Totals 34-60 6-21 18-24 10 37 47 17 92 24 15 11 8 200
 FG % 1st Half:
 14-31
 45.2%
 2nd half:
 20-29
 69.0%
 Game:
 34-60
 56.7%

 3FG % 1st Half:
 2-13
 15.4%
 2nd half:
 4-8
 50.0%
 Game:
 6-21
 28.6%

 FT % 1st Half:
 13-18
 72.2%
 2nd half:
 5-6
 83.3%
 Game:
 18-24
 75.0%
 Deadball Rebounds 2 Officials: Olandis Poole, Mike Nance, Tim Gattis Technical fouls: LSU-None. Texas A&M-None. Attendance: 8033

Score by periods	1st	2nd	Total		In	Off	2nd	Fast	
SU	27	35	62	Points	Paint	T/O	Chance	Break	
	42	10	02	LSU	36	13	9	6	
Texas A&M	43	49	92	TAMU	46	21	18	14	

Game #14: South Carolina 79, A&M 68 (Columbia, SC)

Texas A&M 68 • 8-6, 0-3 SEC

			-												
			Total	3-Ptr		Reb	oun	nds .							
##	Player		FG-FGA	FG-FGA	FT-FTA	Off I	Def	Tot	PF	TP	Α	то	Blk	Stl	Min
01	DJ Hogg	f	9-13	7-9	0-0	1	5	6	2	25	3	6	1	1	36
44	Robert Williams	f	6-11	0-0	0-1	8	6	14	3	12	1	6	2	0	31
34	Tyler Davis	с	4-8	0-0	2-2	1	4	5	3	10	1	3	1	0	23
03	Admon Gilder	g	3-8	0-2	0-0	0	7	7	1	6	4	5	0	1	33
12	Chris Collins	g	1-2	1-2	0-0	0	0	0	2	3	2	1	0	0	29
00	Kobie Eubanks		0-0	0-0	0-0	1	0	1	0	0	1	0	0	0	12
05	JC Hampton		2-4	1-3	0-0	0	0	0	1	5	3	1	0	0	11
10	Tonny Trocha-Morelos		2-5	2-3	0-0	0	0	0	3	6	1	3	0	1	17
42	Tavario Miller		0-0	0-0	1-2	0	2	2	0	1	0	0	0	0	8
	Team					1	1	2							
	Totals		27-51	11-19	3-5	12	25	37	15	68	16	25	4	3	200
3FC	6 % 1st Half: 5-7 71.4%	2nd		-28 39.3 12 50.0 -3 66.7	0% Gan	ne: 2 ne: 1 ne:		57	.9% .9% .0%						Deadball Lebounds 1,1

1/7

1/14

South Carolina 79 • 12-3, 2-0 SEC

50	uth Carolina 79 • 12-3,	- 2	-0 SEC												
			Total	3-Ptr		Ret	ooun	ds							
##	Player		FG-FGA	FG-FGA	FT-FTA	Off	Def	Tot	PF	TP	Α	то	Blk	Stl	Min
21	Maik Kotsar	f	1-6	0-0	0-0	2	3	5	2	2	0	0	1	0	28
30	Chris Silva	f	6-10	0-0	3-4	4	2	6	2	15	0	1	1	1	31
00	Sindarius Thornwell	g	6-16	1-6	3-4	5	2	7	0	16	2	1	0	5	35
10	Duane Notice	g	6-12	4-9	3-3	0	1	1	1	19	3	0	0	1	32
15	Pj Dozier	g	3-12	1-5	1-2	2	2	4	4	8	4	1	0	2	26
02	Hassani Gravett		0-3	0-2	0-0	0	0	0	0	0	1	1	0	0	13
04	Rakym Felder		6-8	3-3	4-4	2	2	4	1	19	2	1	0	2	16
05	Temarcus Blanton		0-0	0-0	0-0	0	0	0	0	0	0	1	0	0	4
20	Justin Mckie		0-2	0-0	0-0	0	0	0	0	0	2	0	0	0	11
24	Sedee Keita		0-1	0-0	0-0	0	0	0	0	0	0	0	0	0	4
	Team					2	1	3							
	Totals		28-70	9-25	14-17	17	13	30	10	79	14	6	2	11	200
3FG FT Offic Tech	% 1st Half: 5-13 38.5%	2nd 2nd 5, J	ohn Ham	-12 33.3 -10 90.0	% Gan	ne: 2 ne: 1 ne: 1	9-25	36	.0% .0% .4%						Deadball ebounds 2

In Paint 26 32 1st 2nd Total 38 30 68 36 43 79 Off 2nd Fast T/O Chance Break Bench 12 8 4 12 30 18 13 19 Score by periods Texas A&M Points TAMU SC South Carolina

Game #16: Mississippi State 67, A&M 59 (Starkville)

Te	xas A&M 59 • 9-7, 1-4														
			Total	3-Ptr		Reb	oun	ds							
##	Player		FG-FGA	FG-FGA	FT-FTA	Off	Def	Tot	PF	TP	Α	то	Blk	Stl	Min
01	DJ Hogg	f	5-13	0-2	3-5	3	5	8	2	13	3	6	0	2	39
34	Tyler Davis	f	7-12	0-0	2-3	2	3	5	4	16	0	5	0	0	22
44	Robert Williams	f	6-11	0-1	0-3	2	4	6	5	12	0	3	2	1	27
10	Tonny Trocha-Morelos	с	2-7	1-6	4-4	4	4	8	1	9	4	1	1	0	32
12	Chris Collins	g	0-1	0-1	0-0	0	2	2	1	0	3	1	0	1	35
00	Kobie Eubanks		0-0	0-0	0-0	0	0	0	1	0	0	1	0	0	2
02	Eric Vila		0-2	0-2	0-0	0	1	1	1	0	0	0	0	0	7
03	Admon Gilder		2-3	0-1	2-3	1	0	1	1	6	0	1	0	1	17
05	JC Hampton		0-1	0-1	0-0	0	1	1	1	0	0	2	0	0	10
42	Tavario Miller		1-2	0-0	1-2	1	2	3	2	3	0	1	0	0	9
_	Team					2	1	3				1			
	Totals		23-52	1-14	12-20	15	23	38	19	59	10	22	3	5	200
3FG	6 % 1st Half: 9-25 36.0% 6 % 1st Half: 0-9 0.0% 7 % 1st Half: 6-7 85.7%	2nc		-27 51.9 -5 20.0 13 46.2	% Gan	ne: 2 ne: 1 ne: 1	-14	7	.2% .1% .0%						Deadball Lebounds 2

Mississippi State 67 • 12-4, 3-1

			Total	3-Ptr		Ret	oun	ds							
##	Player		FG-FGA	FG-FGA	FT-FTA	Off	Def	Tot	PF	TP	Α	то	Blk	Stl	Min
34	Schnider Herard	f	5-7	0-0	6-8	2	2	4	4	16	0	1	0	0	24
35	Aric Holman	f	4-5	1-2	2-2	0	5	5	4	11	0	2	3	1	33
01	Lamar Peters	g	1-7	1-5	11-11	1	1	2	1	14	4	3	0	5	31
04	Mario Kegler	g	1-7	0-2	2-5	0	5	5	1	4	0	1	1	0	28
11	Q Weatherspoon	g	5-8	3-5	0-0	0	1	1	2	13	1	1	0	2	33
02	Eli Wright		0-0	0-0	0-0	0	0	0	0	0	0	0	0	0	3
03	Xavian Stapleton		1-2	0-0	1-2	0	0	0	4	3	0	0	0	0	7
15	IJ Ready		2-4	0-1	2-2	0	3	3	1	6	5	2	0	3	28
23	Tyson Carter		0-3	0-3	0-0	0	0	0	0	0	0	1	0	0	6
45	E.J. Datcher		0-1	0-0	0-0	0	0	0	4	0	1	1	1	0	7
	Team					1	2	3				1			
	Team Totals		19-44	5-18	24-30	4	19	23	21	67	11	13	5	11	200
3FG	6 % 1st Half: 1-10 10.0%	2nc		-19 68.4 -8 50.0 -16 75.0	% Gan	ne: 1 ne: 1 ne: 2	5-18	27	.2% .8% .0%						Deadball ebounds 4,1

Officials: Tony Greene, Patrick Evans, Bart Lenox Technical fouls: Texas A&M-None. Mississippi State-None. Attendance: 8588

by periods 1st	2nd	Total
s A&M 24	35	59
	55	39
ssissippi State 25	42	67



KOBIE EUBANKS



Position	Guard
Height	
Weight	
Class (Exp)	Sophomore (1L)
Hometown	Fort Lauderdale, Florida
High School	Our Savior New American School [New York]
Major	University Studies Leadership

		Season Highs			Career Highs
PTS	2	three times, last vs LSU (1/11/17)	PTS	6	vs LSU (3/12/16)
RBS	2	vs American (11/14/16)	RBS	7	vs LSU (3/12/16)
AST	1	vs Denver (12/7/16) & at South Carolina (1/7/17)	AST	1	five times, last at South Carolina (1/7/17)
STL	-	_	STL	3	at Missouri (2/27/16)
BLK	1	vs Denver (12/7/16)	BLK	1	vs Denver (12/7/16)
3PM	-	_	3PM	2	vs LSU (3/12/16)
MIN	12	vs Denver (12/7/16) & at South Carolina (1/7/17)	MIN	12 \	vs Denver (12/7/16) & at South Carolina (1/7/17)

2016-17 Game-by-Game Statistics

	Min FG-A Pct 3FG-A Pct FT-A Pct 0-D-Tot Avg PF FO A TO Blk Stl Pts Avg																	
		Min	FG-A	Pct	3FG-A	Pct	FT-A	Pct	O-D-Tot	Avg	PF	FO	A	то	Bik	Stl	Pts	Avg
N 11	NORTHWESTERN STATE	4	1-4	.250	0-3	.000	0-1	.000	1-0-1	1.0	0	0	0	0	0	0	2	2.0
N 14	AMERICAN	1	0-0	.000	0-0	.000	0-0	.000	0-2-2	1.5	0	0	0	0	0	0	0	1.0
N 18	SOUTHERN CAL						D	ID NOT PLA	ιγ									
N 24	vs CSUN	4	0-1	.000	0-1	.000	0-0	.000	0-0-0	1.0	1	0	0	0	0	0	0	0.7
N 25	vs Virginia Tech						D	ID NOT PLA	NY									
N 27	vs UCLA						D	ID NOT PLA	NY									
D 5	A&M-CORPUS CHRISTI						D	ID NOT PLA	NY									
D 7	DENVER	12	1-5	.200	0-4	.000	0-0	.000	0-0-0	0.8	1	0	1	0	1	0	2	1.0
D 10	SC STATE	3	0-1	.000	0-1	.000	0-0	.000	0-0-0	0.6	0	0	0	0	0	0	0	0.8
D 17	vs. Arizona						D	ID NOT PLA	NY									
D 21	ST. FRANCIS	8	0-2	.000	0-2	.000	0-2	.000	1-0-1	0.7	0	0	0	1	0	0	0	0.7
D 29	TENNESSEE						D	ID NOT PLA	NY									
J3	at Kentucky						D	ID NOT PLA	NY									
J 7	at South Carolina	12	0-0	.000	0-0	.000	0-0	.000	1-0-1	0.7	0	0	1	0	0	0	0	0.6
J 11	LSU	9	1-2	.500	0-1	.000	0-0	.000	0-0-0	0.6	1	0	0	1	0	0	2	0.8
J 14	at Mississippi State	2	0-0	.000	0-0	.000	0-0	.000	0-0-0	0.6	1	0	0	1	0	0	0	0.7
<u>J 17</u>	ARKANSAS																	
J 21	GEORGIA																	
J 25	at Ole Miss																	
J 28	at West Virginia																	
J 31	VANDERBILT																	
F 4	at LSU																	
F 8	MISSOURI																	
F 11	at Florida																	
F 16	at Vanderbilt																	
F 18	AUBURN																	
F 22	at Arkansas																	
F 25	ALABAMA																	
F 28	at Missouri																	
M 4	KENTUCKY																	
TOTA	LS (9 gp/ - gs)	55	3-15	.200	0-12	.000	0-3	.000	3-2-5	0.6	4	0	2	3	1	0	6	0.7

						Ca	areer	Statis	tics •	All Gan	nes								
	GP-GS Min Avg FG-A Pct 3FG-A Pct FT-A Pct O-D-Tot Avg PF FO A TO Blk Sti Pts Av															Avg			
2015-16	8-0	36	4.5	4-12	.333	4-11	.364	0-0	.000	2-8-10	1.3	2	0	3	1	0	3	12	1.5
2016-17	9-0	55	6.1	3-15	.200	0-12	.000	0-3	.000	3-2-5	0.6	4	0	2	3	1	0	6	0.7
TOTAL	17-0	91	5.4	7-27	.259	4-23	.174	0-3	.000	5-10-15	0.9	6	0	5	4	1	3	18	1.1


					Ca	reer S	tatist	ics • C	onfer	ence Ga	ames	Onl	у						
	GP-GS Min Avg FG-A Pct 3FG-A Pct FT-A Pct 0-D-Tot Avg PF F0 A T0 Blk Stl Pts															Avg			
2015-16	5-0	21	4.2	1-5	.200	1-4	.250	0-0	.000	1-2-3	0.6	1	0	2	1	0	3	3	0.6
2016-17	3-0	23	7.7	1-2	.500	0-1	.000	0-0	.000	1-0-1	0.3	2	0	1	2	0	0	2	0.7
TOTAL	8-0	44	5.5	2-7	.286	1-5	.200	0-0	.000	2-2-4	0.5	3	0	3	3	0	3	5	0.6

Season Notes

Played four minutes in season-opener against Northwestern State (11/11), scored two points and claimed one rebound ... played career-high 12 minutes against Denver (12/7), scoring two points and picking up one block and an assist ... matched career-high 12 minutes at South Carolina (1/7).

Personal

Kobie Eubanks is the son of Clayton and Cassandra Eubanks ... Has six brothers, Tim, Jarvis, Nick, Clayton, Reggie and James, and two sisters, Shameka and Mariaha ... majoring in university studies leadership ... enjoys drawing in his spare time ... brother, Nick, plays football at Michigan.





HOEG [RHYMES WITH ROGUE]



Position	Foward
Height	
Weight	
Class (Exp)	Sophomore (1L)
Hometown	Plano, Texas
High School	Plano West HS
Major	Sport Management

		Season Highs			Career Highs
PTS	25	vs CSUN (11/24/16) & at South Carolina (1/7/17)	PTS	25	vs CSUN (11/24/16) & at South Carolina (1/7/17)
RBS	10	vs Virginia Tech (11/24/16)	RBS	10	vs Virginia Tech (11/24/16)
AST	9	vs A&M Corpus Christi (12/5/16)	AST	9	vs A&M Corpus Christi (12/5/16)
STL	2	five times, last at Miss St (1/14/17)	STL	2	seven times, last at Miss St (1/14/17)
BLK	3	three times, last last vs LSU (1/11/17)	BLK	3	three times, last last vs LSU (1/11/17)
3PM	7	at South Carolina (1/7/17)	3PM	7	at South Carolina (1/7/17)
MIN	39	at Mississippi State (1/14/17)	MIN	39	at Mississippi State (1/14/17)

2016-17 Game-by-Game Statistics

					2010		aume	by at	line sta	uoui	55							
		Min	FG-A	Pct	3FG-A	Pct	FT-A	Pct	O-D-Tot	Avg	PF	FO	A	то	Bik	Stl	Pts	Avg
N 11	NORTHWESTERN STATE *	25	3-8	.375	1-5	.200	0-0	.000	2-2-4	4.0	2	0	3	1	1	2	7	7.0
N 14	AMERICAN *	31	5-11	.455	2-3	.667	0-1	.000	2-7-9	6.5	1	0	4	4	1	2	12	9.5
N 18	SOUTHERN CAL *	35	6-16	.375	5-11	.455	0-0	.000	3-2-5	6.0	1	0	1	1	2	1	17	12.0
N 24	vs CSUN *	18	9-12	.750	3-4	.750	4-5	.800	2-1-3	5.3	2	0	3	1	0	2	25	15.3
N 25	vs Virginia Tech *	34	7-13	.538	3-5	.600	0-1	.000	2-8-10	6.2	2	0	4	2	1	0	17	15.6
N 27	vs UCLA *	36	4-18	.222	0-8	.000	0-0	.000	2-4-6	6.2	3	0	4	2	0	1	8	14.3
D 5	A&M-CORPUS CHRISTI *	33	2-10	.200	1-7	.143	2-3	.667	0-3-3	5.7	4	0	9	2	3	1	7	13.3
D 7	DENVER *	26	2-6	.333	1-4	.250	0-0	.000	0-3-3	5.4	1	0	4	1	2	0	5	12.3
D 10	SC STATE *	33	6-11	.545	3-8	.375	0-2	.000	2-4-6	5.4	3	0	4	0	0	0	15	12.6
D 17	vs. Arizona *	26	4-10	.400	2-5	.400	0-0	.000	0-0-0	4.9	3	0	1	5	0	1	10	12.3
D 21	ST. FRANCIS *	23	5-8	.625	5-7	.714	0-2	.000	0-5-5	4.9	1	0	5	3	3	0	15	12.5
D 29	TENNESSEE *	34	7-16	.438	3-7	.429	4-6	.667	0-5-5	4.9	2	0	2	4	0	0	21	13.3
J 3	at Kentucky *	28	1-7	.143	1-3	.333	0-0	.000	1-3-4	4.8	0	0	2	7	0	0	3	12.5
J 7	at South Carolina *	36	9-13	.692	7-9	.778	0-0	.000	1-5-6	4.9	2	0	3	6	1	1	25	13.4
J 11	LSU *	22	5-10	.500	0-3	.000	0-0	.000	2-5-7	5.1	3	0	2	3	3	2	10	13.1
J 14	at Mississippi State *	39	5-13	.385	0-2	.000	3-5	.600	3-5-8	5.3	2	0	3	6	0	2	13	13.1
<u>J</u> 17	ARKANSAS																	
J 21	GEORGIA																	
J 25	at Ole Miss																	
J 28	at West Virginia																	
J 31	VANDERBILT																	
F 4	at LSU																	
F 8	MISSOURI																	
F 11	at Florida																	
F 16	at Vanderbilt																	
F 18	AUBURN																	
F 22	at Arkansas																	
F 25	ALABAMA																	
F 28	at Missouri																	
M 4	KENTUCKY																	
TOTA	LS (16 gp/ 16 gs)	479	80-182	.440	37-91	.407	13-25	.520	22-62-84	5.3	32	0	54	48	17	15	210	13.1

						Cá	areer	Statis	tics	All Gam	es								
	GP-GS Min Avg FG-A Pct 3FG-A Pct FT-A Pct O-D-Tot Avg PF FO A TO Blk Stl Pts Av															Avg			
2015-16	37-3	673	18.2	81-212	.382	46-139	.331	22-34	.647	28-78-106	2.9	44	0	35	24	5	20	230	6.2
2016-17	16-16	479	29.9	80-182	.440	37-91	.407	13-25	.520	22-62-84	5.3	32	0	54	48	17	15	210	13.1
TOTAL	53-19	1152	21.7	161-394	.409	83-230	.361	35-59	.593	50-140-190	3.6	76	0	89	72	22	35	440	8.3

					Ca	reer S	tatist	ics • C	onfei	rence Ga	imes	Onl	у						
	GP-GS Min Avg FG-A Pct 3FG-A Pct FT-A Pct O-D-Tot Avg PF FO A TO Blk Stl Pts															Avg			
2015-16	18-2	339	18.8	38-104	.365	22-70	.314	11-14	.786	11-37-48	2.7	15	0	18	7	4	9	109	6.1
2016-17	5-5	159	31.8	27-59	.458	11-24	.458	7-11	.636	7-23-30	6.0	9	0	12	26	4	5	72	14.4
TOTAL	23-7	498	21.7	65-163	.399	33-94	.351	18-25	.720	18-60-78	3.4	24	0	30	33	8	14	181	7.9

Season Notes

Filled out statsheet in first game of the season against Northwestern State (11/11), scored seven points, corralled four rebounds, dished three assists, swiped two steals and made one block in 25 minutes of floor time ... matched career-high nine rebounds against American (11/14) to go along with 12 points, four assists, two steals and a block ... tallied season-high 17 points on five three-pointers against Southern Cal (11/18) ... averaged nearly 17 points per game at the Wood Legacy Classic in Los Angeles, scoring a career-high 25 points in the first round game against CSUN, then registered first career double-double with 17 points and 10 rebounds against Virginia Tech in the second round ... set career-high nine assists against A&M Corpus Christi (12/5), finished with seven points, three blocks, three rebounds and a steal against the Islanders in 33 minutes of action ... scored 15 points against SC State (12/10), on 6-for-11 shooting including a trio of three-point baskets ... scored 10 points against Arizona (12/17) ... tied his career high with five 3-pointers vs. Saint Francis (12/21) adding a personal-best three blocked shots ... reached 20-point mark for the third time in his career, finished with 21 points against Tennessee (12/29) ... matched career-high with 25 points at South Carolina (1/7), finished with personal best 7 made three-pointers on just 9 attempts against the Gamecocks ...finished in double figures for the 11th time in 16 games this season, tallied 13 points in a career-high 39 minutes against Miss. St. (1/14).

Personal

Dennis Hogg, Jr., was born in Columbus, Ohio, on Sept. 3, 1996, to parents Dennis and Sherry Hogg ... has a brother, Darren, and two sisters, Heather and Hannah ... majoring in sports management ... enjoys listening to Drake, bowling and fishing in his spare time ... chose Texas A&M over Arizona, Baylor, Oklahoma State, Texas and UCLA among others.



ERIC VILA

Pronunciation guide



Position	Forward
Height	
Weight	
Class (Exp)	Freshman (HS)
Hometown	Girona, Spain
Major	Business Administration

		Season Highs			Career Highs (at A&M)
PTS	8	vs American (11/14/16)	PTS	8	vs American (11/14/16)
RBS	5	vs Northwestern State (11/11/16)	RBS	5	vs Northwestern State (11/11/16)
AST	3	vs Northwestern State (11/11/16) & Arizona (12/17/16)	AST	3	vs Northwestern State (11/11/16) & Arizona (12/17/16)
STL	2	vs CSUN (11/24/16) & Arizona (12/17/16)	STL	2	vs CSUN (11/24/16) & Arizona (12/17/16)
BLK	-	-	BLK	-	-
3PM	2	vs American (11/14/16)	3PM	2	vs American (11/14/16)
MIN	22	vs CSUN (11/24/16)	MIN	22	vs CSUN (11/24/16)

2016-17 Game-by-Game Statistics

								· ·										
		Min	FG-A	Pct	3FG-A	Pct	FT-A	Pct	O-D-Tot	Avg	PF	FO	A	то	Blk	Stl	Pts	Avg
N 11	NORTHWESTERN STATE	21	2-7	.286	1-5	.200	0-1	.000	1-4-5	5.0	2	0	3	0	0	1	5	5.0
N 14	AMERICAN	17	3-5	.600	2-2	1.000	0-0	.000	0-3-3	4.0	1	0	2	1	0	0	8	6.5
N 18	SOUTHERN CAL	8	0-1	.000	0-0	.000	0-0	.000	0-3-3	3.7	1	0	0	3	0	0	0	4.3
N 24	vs CSUN	22	2-6	.333	0-1	.000	2-2	1.000	1-3-4	3.8	1	0	2	1	0	2	6	4.8
N 25	vs Virginia Tech	7	1-1	1.000	1-1	1.000	0-0	.000	0-0-0	3.0	0	0	1	1	0	1	3	4.4
N 27	vs UCLA	9	0-1	.000	0-0	.000	0-2	.000	0-0-0	2.5	0	0	0	0	0	0	0	3.7
D 5	A&M-CORPUS CHRISTI	10	1-2	.500	0-1	.000	2-2	1.000	0-0-0	2.1	2	0	0	0	0	1	4	3.7
D 7	DENVER	17	1-5	.200	0-3	.000	3-5	.600	0-4-4	2.4	2	0	1	0	0	1	5	3.9
D 10	SC STATE	9	0-2	.000	0-1	.000	0-0	.000	0-4-4	2.6	0	0	0	2	0	1	0	3.4
D 17	vs. Arizona	17	0-1	.000	0-0	.000	0-1	.000	0-1-1	2.4	1	0	3	0	0	2	0	3.1
D 21	ST. FRANCIS	15	1-5	.200	0-2	.000	0-0	.000	0-1-1	2.3	0	0	1	0	0	0	2	3.0
D 29	TENNESSEE						D	ID NOT PLA	Y									
J 3	at Kentucky	10	0-0	.000	0-0	.000	2-2	1.000	1-0-1	2.2	1	0	1	0	0	0	2	2.9
J 7	at South Carolina						D	ID NOT PLA	Y									
J 11	LSU	8	0-1	.000	0-0	.000	0-0	.000	0-3-3	2.2	0	0	2	0	0	0	0	2.7
J 14	at Mississippi State	7	0-2	.000	0-2	.000	0-0	.000	0-1-1	2.1	1	0	0	0	0	0	0	2.5
J 17	ARKANSAS																	
J 21	GEORGIA																	
J 25	at Ole Miss																	
J 28	at West Virginia																	
J 31	VANDERBILT																	
F 4	at LSU																	
F 8	MISSOURI																	
F 11	at Florida																	
F 16	at Vanderbilt																	
F 18	AUBURN																	
F 22	at Arkansas																	
F 25	ALABAMA																	
F 28	at Missouri																	
M 4	KENTUCKY																	
TOTA	LS (14 gp/ - gs)	177	11-39	.282	4-18	.222	9-15	.600	3-27-30	2.1	12	0	16	8	0	9	35	2.5

						A&M	l Care	er Sta	tistic	s•All G	iame	S							
	GP-GS	Min	Avg	FG-A	Pct	3FG-A	Pct	FT-A	Pct	O-D-Tot	Avg	PF	FO	A	TO	Blk	Stl	Pts	Avg
2016-17	14-0	177	12.6	11-39	.282	4-18	.222	9-15	.600	3-27-30	2.1	12	0	16	8	0	9	35	2.5
TOTAL	14-0	177	12.6	11-39	.282	4-18	.222	9-15	.600	3-27-30	2.1	12	0	16	8	0	9	35	2.5

					A&M	Caree	r Stat	istics	• Conf	ference	Gan	nes (Dnly						
	GP-GS	Min	Avg	FG-A	Pct	3FG-A	Pct	FT-A	Pct	O-D-Tot	Avg	PF	FO	A	то	Bik	Sti	Pts	Avg
2016-17	3-0	25	8.3	0-3	.000	0-2	.000	2-2	1.000	1-4-5	1.7	2	0	3	0	0	0	2	0.7
TOTAL	3-0	25	8.3	0-3	.000	0-2	.000	2-2	1.000	1-4-5	1.7	2	0	3	0	0	0	2	0.7

Season Notes

Made Texas A&M debut against Northwestern State (11/11), playing 21 minutes, finished with five points and five rebounds against Demons ... gave Reed Arena crowd a boost as the Aggies headed to the lockerroom against American (11/14) making a 75-foot buzzer beater, scored eight points and corralled three boards against the Eagles.

Personal

Born May, 15, 1998, in Girona, Spain, to mother Esther Vila ... in his spare time enjoys magic, going to the movies and traveling ... chose to join the Aggies after drawing attention from schools including Houston, Oregon, Utah, Wake Forest and Wichita State among others ... majoring in business administration



ADMON GILDER



		Season Highs			Career Highs
PTS	17	three times, last vs A&M Corpus Christi (12/5/16)	PTS	17	three times, last vs A&M Corpus Christi (12/5/16)
RBS	7	vs CSUN (11/24/16) & at South Carolina (1/7/17)	RBS	7	vs CSUN (11/24/16) & at South Carolina (1/7/17)
AST	7	vs Virginia Tech (11/25/16)	AST	7	vs Virginia Tech (11/25/16)
STL	4	vs USC (11/18/16)	STL	5	at Georgia (1/16/16)
BLK	2	vs American (11/14/16)	BLK	2	vs American (11/14/16)
3PM	4	vs A&M Corpus Christi (12/5/16)	3PM	4	vs USC Upstate (11/13/15) & vs A&M Corpus Christi (12/5/16)
MIN	39	vs USC (11/18/16) & Arizona (12/17/16)	MIN	39	vs USC (11/18/16) & Arizona (12/17/16)

2016-17 Game-by-Game Statistics

			Min	FG-A	Pct	3FG-A	Pct	FT-A	Pct	O-D-Tot	Avg	PF	FO	Α	то	Blk	Stl	Pts	Avg
N 11	NORTHWESTERN STATE	*	24	3-7	.429	2-4	.500	0-0	.000	2-2-4	4.0	2	0	5	3	0	0	8	8.0
N 14	AMERICAN	*	29	4-7	.571	0-2	.000	1-1	1.000	2-3-5	4.5	3	0	5	4	2	1	9	8.5
N 18	SOUTHERN CAL	*	39	2-10	.200	0-5	.000	4-7	.571	0-4-4	4.3	3	0	4	1	0	4	8	8.3
N 24	vs CSUN	*	27	7-11	.636	1-3	.333	2-2	1.000	3-4-7	5.0	2	0	5	1	1	3	17	10.5
N 25	vs Virginia Tech	*	37	6-12	.500	1-4	.250	1-2	.500	1-2-3	4.6	4	0	7	3	0	1	14	11.2
N 27	vs UCLA	*	37	6-12	.500	3-6	.500	2-3	.667	0-5-5	4.7	2	0	3	4	0	3	17	12.2
D 5	A&M-CORPUS CHRISTI	*	36	6-12	.500	4-6	.667	1-2	.500	0-2-2	4.3	0	0	6	4	1	3	17	12.9
D 7	DENVER	*	26	3-8	.375	1-5	.200	0-0	.000	0-4-4	4.3	2	0	5	2	1	1	7	12.1
D 10	SC STATE	*	30	6-11	.545	1-5	.200	3-4	.750	1-5-6	4.4	4	0	4	1	1	2	16	12.6
D 17	vs. Arizona	*	39	5-10	.500	1-2	.500	2-2	1.000	2-3-5	4.5	3	0	3	1	0	2	13	12.6
D 21	ST. FRANCIS	*	25	3-6	.500	2-2	1.000	2-2	1.000	0-1-1	4.2	1	0	4	2	0	2	10	12.4
D 29	TENNESSEE	*	37	5-13	.385	0-3	.000	4-5	.800	3-2-5	4.3	3	0	3	5	0	2	14	12.5
J 3	at Kentucky	*	29	5-13	.385	2-3	.667	1-3	.333	2-4-6	4.4	5	1	2	1	0	2	13	12.5
J 7	at South Carolina	*	33	3-8	.375	0-2	.000	0-0	.000	0-7-7	4.6	1	0	4	5	0	1	6	12.1
J 11	LSU	*	24	3-6	.500	1-3	.333	7-8	.875	0-2-2	4.4	2	0	3	1	0	1	14	12.2
J 14	at Mississippi State		17	2-3	.667	0-1	.000	2-3	.667	1-0-1	4.2	1	0	0	1	0	1	6	11.8
<u>J 17</u>	ARKANSAS																		
<u>J 21</u>	GEORGIA																		
J 25	at Ole Miss																		
J 28	at West Virginia																		
<u>J</u> 31	VANDERBILT																		
F 4	at LSU																		
F 8	MISSOURI																		
F 11	at Florida																		
F 16	at Vanderbilt																		
F 18	AUBURN																		
F 22	at Arkansas																		
F 25	ALABAMA																		
F 28	at Missouri																		
M 4	KENTUCKY																		
TOTA	LS (16 gp/ 15 gs)		489	69-149	.463	19-56	.339	32-44	.727	17-50-67	4.2	38	1	63	39	6	29	189	11.8

						Ca	areer	Statis	tics	All Gam	es								
	GP-GS	Min	Avg	FG-A	Pct	3FG-A	Pct	FT-A	Pct	O-D-Tot	Avg	PF	FO	A	то	Bik	Sti	Pts	Avg
2015-16	37-0	755	20.4	87-202	.431	35-101	.347	51-67	.761	16-70-86	2.3	57	0	50	27	5	34	260	7.0
2016-17	16-15	489	30.6	69-149	.463	19-56	.339	32-44	.727	17-50-67	4.2	38	1	63	39	6	29	189	11.8
TOTAL	53-15	1244	23.5	156-351	.444	54-157	.344	83-111	.748	33-120-153	2.9	95	1	113	66	11	63	449	8.5

					Ca	reer S	tatist	ics • C	onfer	ence Ga	imes	Onl	у						
	GP-GS	Min	Avg	FG-A	Pct	3FG-A	Pct	FT-A	Pct	O-D-Tot	Avg	PF	FO	A	то	Bik	Sti	Pts	Avg
2015-16	18-0	342	19.0	42-95	.442	19-53	.358	15-24	.625	8-28-36	2.0	31	0	22	10	3	17	118	6.6
2016-17	5-4	140	28.0	18-43	.419	3-12	.250	14-19	.737	6-15-21	4.2	12	1	12	13	0	7	53	10.6
TOTAL	23-4	482	21.0	60-138	.435	22-65	.338	29-43	.674	14-43-57	2.5	43	1	34	23	3	24	171	7.4

Position	Guard
Height	
Weight	198 lbs.
Class (Exp)	Sophomore (1L)
Hometown	Dallas, Texas
High School	Madison HS
Major	Business Administration

Season Notes

Has emerged as a leader for the Aggies in the offseason ... Scored a game-high 22 points on 8-of-10 shooting, including a perfect 2-for-2 mark from long range, in the exhibition win over St. Edwards (11/4) ... tallied eight points and four rebounds, matched career high five assists in 24 minutes against Northwestern State (11/11) ... matched career highs in assists (5) and rebounds (5) to go along with nine points and two blocks against American (11/14) ... finished with eight points, four rebounds and four assists in career-high 39 minutes against USC (11/18) ... scored in double-figures all three games at the Wooden Legacy in California, including a career-high 17 points against CSUN and UCLA. The sophomore shot .500 or better in all three games on the west coast and registered career-highs in rebounds (7 vs CSUN) and assists (7 vs Virginia Tech) in the Holiday tournament ... posted fourth consecutive doubledigit scoring game vs. A&M Corpus Christi (12/5), matching career-high 17 points with season-high four three-point field goals ... filled up the stat-sheet against Denver (12/7), finishing with seven points, five assists, four rebouds, one block and a steal in 26 minutes of action against the Pioneers ... finished in double-figures for the fifth time in last six games, scored 16 points against SC State (12/10), added six rebounds, four assists, two steals and a block against the Bulldogs ... finished in doubles figures for sixth time this season against Arizona (12/17), in addition to his 13 points, Gilder added five rebounds, three assists and two steals in career-high 39 minutes ... turned in 20th double-digit scoring performance in his 50th career game, finished with 13 points at Kentucky (1/3).

Personal

Admon Gilder was born in Dallas, Texas, on Nov. 14, 1995, to parents Admon Gilder, Sr. and Paula Gilder ... Has a brother, Y'kendrick, and a sister, Teamber ... majoring in business administration ... in his spare time enjoys watching movies.



J.C. HAMPTON



Position	Guard
Height	
Weight	192 lbs.
Class (Exp)	Senior (Grad) (TR)
Hometown	Gainesville, Georgia
High School	East Hall HS
Previous School	Lipsomb
MajorM.S. in Recreation	on, Park and Tourism Sciences

		Season Highs			Career Highs (at A&M)
PTS	21	vs Denver (12/7/16)	PTS	21	vs Denver (12/7/16)
RBS	4	vs Virginia Tech (11/25/16)	RBS	4	vs Virginia Tech (11/25/16)
AST	4	vs USC (11/18/16)	AST	4	vs USC (11/18/16)
STL	2	vs UCLA (11/27/16) & LSU (1/11/17)	STL	2	vs UCLA (11/27/16) & LSU (1/11/17)
BLK	-	_	BLK	-	-
3PM	5	vs Denver (12/7/16)	3PM	5	vs Denver (12/7/16)
MIN	34	vs SC State (12/10/16)	MIN	34	vs SC State (12/10/16)

2016-17 Game-by-Game Statistics

		Mi	n FG-A	Pct	3FG-A	Pct	FT-A	Pct	O-D-Tot	Avg	PF	FO	Α	то	Bik	Stl	Pts	Avg
N 11	NORTHWESTERN STATE	22		.667	0-1	.000	2-2	1.000	0-1-1	1.0	1	0	2	3	0	0	6	6.0
N 14	AMERICAN	27		.400	2-5	.400	1-2	.500	0-2-2	1.5	2	0	1	0	0	0	7	6.5
N 18	SOUTHERN CAL	30		.167	0-3	.000	0-1	.000	0-3-3	2.0	2	0	4	1	0	0	2	5.0
N 24	vs CSUN	18		.600	3-5	.600	0-0	.000	0-2-2	2.0	3	0	1	0	0	0	9	6.0
N 25	vs Virginia Tech	22		.000	0-3	.000	0-0	.000	0-4-4	2.4	2	0	1	2	0	0	0	4.8
N 27	vs UCLA	33		.200	1-2	.500	0-0	.000	0-1-1	2.2	2	0	2	1	0	2	3	4.5
D 5	A&M-CORPUS CHRISTI	22	1-2	.500	0-1	.000	0-0	.000	0-2-2	2.1	4	0	1	2	0	0	2	4.1
D 7	DENVER	25	7-10	.700	5-7	.714	2-2	1.000	0-2-2	2.1	2	0	2	0	0	1	21	6.3
D 10	SC STATE	34	0-5	.000	0-4	.000	3-4	.750	0-2-2	2.1	1	0	3	0	0	0	3	5.9
D 17	vs. Arizona	22	0-3	.000	0-1	.000	2-2	1.000	2-1-3	2.2	2	0	3	2	0	0	2	5.5
D 21	ST. FRANCIS	16	2-2	1.000	2-2	1.000	4-4	1.000	0-1-1	2.1	1	0	3	1	0	0	10	5.9
D 29	TENNESSEE	30	2-5	.400	2-3	.667	5-6	.833	1-2-3	2.2	2	0	3	0	0	0	11	6.3
J 3	at Kentucky	18	1-3	.333	1-2	.500	0-0	.000	0-0-0	2.0	3	0	0	2	0	0	3	6.1
J7	at South Carolina	11	2-4	.500	1-3	.333	0-0	.000	0-0-0	1.9	1	0	3	1	0	0	5	6.0
J 11	LSU	21	1-3	.333	1-3	.333	6-6	1.000	0-3-3	1.9	0	0	3	2	0	2	9	6.2
J 14	at Mississippi State	10	0-1	.000	0-1	.000	0-0	.000	0-1-1	1.9	1	0	0	2	0	0	0	5.8
J 17	ARKANSAS																	
J 21	GEORGIA																	
J 25	at Ole Miss																	
<u>J 28</u>	at West Virginia																	
J 31	VANDERBILT																	
F 4	at LSU																	
F 8	MISSOURI																	
F 11	at Florida																	
F 16	at Vanderbilt																	
F 18	AUBURN																	
F 22	at Arkansas																	
F 25	ALABAMA																	
F 28	at Missouri																	
M 4	KENTUCKY																	
TOTAI 5.8	LS (16 gp/ 12 gs)	36	1 25-67	.373	18	46	.391	25-29	.862	3-27-30	1.9	29	0	32	19	0	5	93

				Aa	M Ca	reer S	tatist	ics • A	ll Gar	nes (A8	M Ca	aree	r On	y)					
	GP-GS	Min	Avg	FG-A	Pct	3FG-A	Pct	FT-A	Pct	O-D-Tot	Avg	PF	FO	A	то	Blk	Stl	Pts	Avg
2016-17	16-12	361	22.6	25-67	.373	18-46	.391	25-29	.862	3-27-30	1.9	29	0	32	19	0	5	93	5.8
TOTAL	16-12	361	22.6	25-67	.373	18-46	.391	25-29	.862	3-27-30	1.9	29	0	32	19	0	5	93	5.8

					A&M	Caree	r Staf	tistics	• Con	ference	Gan	nes C	Only						
	GP-GS	Min	Avg	FG-A	Pct	3FG-A	Pct	FT-A	Pct	O-D-Tot	Avg	PF	FO	A	то	Blk	Sti	Pts	Avg
2016-17	5-1	90	18.0	6-16	.375	5-12	.417	11-12	.917	1-6-7	1.4	7	0	9	7	0	2	28	5.6
TOTAL	5-1	90	18.0	6-16	.375	5-12	.417	11-12	.917	1-6-7	1.4	7	0	9	7	0	2	28	5.6

Season Notes

Started at guard during the exhibition vs. St. Edwards (11/4), contributing six points on a perfect 2-for-2 mark from 3-point range ... made Maroon & White debut in season-opener against Northwestern State (11/14), finished with six points, two assists and a rebound against Demons ... scored A&M careerhigh nine points in Wooden Legacy first round game against CSUN, scoring a trio of three-pointers ... set Texas A&M career-high 21 points against Denver (12/7), was 7-for-10 from the floor and 5-of-7 behind the three-point arc matching DJ Hogg for most made three-point baskets in a game this season ... scored 10 points by making two 3-point baskets and going 4-of-4 from the free throw line against Saint Francis (12/21).

Personal

Joshua Cole Hampton was born Aug, 6, 1994, in Gainesville, Ga., to parents Alfred and Sharon Hampton ... has one sister, Symone ... pursuing a Master's Degree in parks and tourism sciences at Texas A&M.



TONNY TROCHA-MORELOS

Pronunciation guide TONY TRO-SHA MOR-AY-LOS



		Season Highs			Career Highs
PTS	15	vs USC (11/18/16) & Denver (12/7/16)	PTS	15	four times, last vs Denver (12/7/16)
RBS	12	vs Tennessee (12/29/16)	RBS	12	vs Tennessee (12/29/16)
AST	6	vs Arizona (12/17/16)	AST	6	vs Arizona (12/17/16)
STL	2	vs LSU (1/11/17)	STL	2	vs LSU (1/11/17)
BLK	3	vs LSU (1/11/17)	BLK	3	vs LSU (1/11/17)
3PM	3	vs UCLA (11/27/16)	3PM	4	vs Gonzaga (11/26/15)
MIN	35	vs Arizona (12/17/16)	MIN	35	vs Arizona (12/17/16)

2016-17 Game-by-Game Statistics

					2010	-1/	Jaine	ny-ua	liiie Jla	uəu	50							
		Mi	n FG-A	Pct	3FG-A	Pct	FT-A	Pct	O-D-Tot	Avg	PF	FO	A	то	Blk	Stl	Pts	Avg
N 11	NORTHWESTERN STATE *	19	9 5-6	.833	0-1	.000	1-2	.500	1-3-4	4.0	1	0	1	1	1	1	11	11.0
N 14	AMERICAN *	18	3 0-4	.000	0-2	.000	0-0	.000	0-1-1	2.5	2	0	0	0	1	0	0	5.5
N 18	SOUTHERN CAL *	30) 6-14	.429	1-2	.500	2-4	.500	3-4-7	4.0	0	0	1	0	1	1	15	8.7
N 24	vs CSUN *	18	3 3-5	.600	1-2	.500	2-2	1.000	1-1-2	3.5	0	0	2	0	1	0	9	8.8
N 25	vs Virginia Tech *	2	l 3-10	.300	0-3	.000	1-2	.500	2-3-5	3.8	1	0	0	2	0	0	7	8.4
N 27	vs UCLA *	30) 4-8	.500	3-6	.500	0-0	.000	4-5-9	4.7	1	0	1	1	0	0	11	8.8
D 5	A&M-CORPUS CHRISTI *	28	3 5-11	.455	2-4	.500	1-4	.250	1-0-1	4.1	0	0	2	1	0	0	13	9.4
D 7	DENVER *	19	6-6	1.000	0-0	.000	3-4	.750	1-4-5	4.3	1	0	3	0	0	0	15	10.1
D 10	SC STATE *	28	3 3-5	.600	0-1	.000	3-3	1.000	1-4-5	4.3	0	0	2	0	0	0	9	10.0
D 17	vs. Arizona *	35	5 0-5	.000	0-2	.000	0-0	.000	4-6-10	4.9	4	0	6	3	0	0	0	9.0
D 21	ST. FRANCIS *	25	5 3-6	.500	1-2	.500	2-2	1.000	2-4-6	5.0	2	0	2	0	0	1	9	9.0
D 29	TENNESSEE *	34	1 1-9	.111	0-4	.000	1-3	.333	4-8-12	5.6	4	0	1	1	1	0	3	8.5
J3	at Kentucky	26	õ 2-5	.400	1-3	.333	1-2	.500	1-3-4	5.5	3	0	2	1	2	0	6	8.3
J 7	at South Carolina	17	7 2-5	.400	2-3	.667	0-0	.000	0-0-0	5.1	3	0	1	3	0	1	6	8.1
J 11	LSU	25	5 6-14	.429	2-6	.333	0-0	.000	2-4-6	5.1	1	0	1	0	3	2	14	8.5
J 14	at Mississippi State *	32	2 2-7	.286	1-6	.167	4-4	1.000	4-4-8	5.3	1	0	4	1	1	0	9	8.6
<u>J 17</u>	ARKANSAS																	
<u>J 21</u>	GEORGIA																	
J 25	at Ole Miss																	
<u>J</u> 28	at West Virginia																	
<u>J</u> 31	VANDERBILT																	
F 4	at LSU																	
F 8	MISSOURI																	
F 11	at Florida																	
F 16	at Vanderbilt																	
F 18	AUBURN																	
F 22	at Arkansas																	
F 25	ALABAMA																	
F 28	at Missouri																	
M 4	KENTUCKY																	
TOTA	LS (16 gp/ 13 gs)	40	5 51-120	.425	14-47	.298	21-32	.656	31-54-85	5.3	24	0	29	14	11	6	137	8.6

						Ca	ireer	Statis	tics	All Gam	es								
	GP-GS	Min	Avg	FG-A	Pct	3FG-A	Pct	FT-A	Pct	0-D-Tot	Avg	PF	FO	A	то	Bik	Sti	Pts	Avg
2014-15	29-1	297	10.2	18-64	.281	0-5	.000	7-19	.368	23-34-57	2.0	33	0	5	11	12	6	43	1.5
2015-16	37-11	644	17.4	103-223	.462	30-81	.370	24-48	.500	61-96-157	4.2	67	0	37	27	23	15	260	7.0
2016-17	16-13	405	25.3	51-120	.425	14-47	.298	21-32	.656	31-54-85	5.3	24	0	29	14	11	6	137	8.6
TOTAL	82-25	1346	16.4	172-407	.423	44-133	.331	52-99	.525	115-184-299	3.6	124	0	71	52	46	27	440	5.4

					Ca	reer S	tatist	ics • C	onfei	rence Ga	mes	Onl	у						
	GP-GS Min Avg FG-A Pct 3FG-A Pct FT-A Pct 0-D-Tot Avg PF F0 A T0 Blk Stl F															Pts	Avg		
2014-15	17-0	169	9.9	11-32	.344	0-1	.000	5-12	.417	15-19-34	2.0	23	0	3	7	5	3	27	1.6
2015-16	18-1	283	15.7	42-100	.420	10-36	.278	13-20	.650	26-39-65	3.6	28	0	11	9	10	7	107	5.9
2016-17	5-2	134	26.8	13-40	.325	6-22	.273	6-9	.667	11-19-30	6.0	12	0	9	6	7	3	38	7.6
TOTAL	40-3	586	14.7	66-172	.384	16-59	.271	24-41	.585	52-77-129	3.2	63	0	23	22	22	13	172	4.3

Position	Center
Height	6-10
Weight	
Class (Exp)	Junior (2L)
Hometown	Cartagena, Colombia
High School	Mayor Jose Celestino Mutis
Major	University Studies Business

Season Notes

Approached a double-double during the exhibition win over St. Edwards (11/4), registering 17 points and eight rebounds to go along with three assists and a steal ... one of two Aggies in double-figures in game one, finished with 11 points against Northwestern State (11/14) on 5-of-6 shooting ... finished with career-high 15 points in 30 minutes against USC (11/18), corralled then season-high seven rebounds against Trojans ... reached double-figure scoring for third time this season in Wooden Legacy Championship game against UCLA, was 4-for-8 from the floor including a trio of three point baskets to give the big-man 11 points against the Bruins. Pulled down nine rebounds in 30 minutes of action against UCLA ... tallied 13 points on 5-of-11 shooting against A&M Corpus Christi (12/5) ... matched season and career high 15 points in 19 minutes of action against Denver (12/7), was a perfect 6-for-6 from the floor and pulled down five rebounds against the Pioneers ... matched career-high 10 rebounds against Arizona (12/17) and dished out a career-best six assists against the Wildcats ... pitched in 14 points, six rebounds, three blocks, two steals and an assist in 25 minutes of court time against LSU (1/11), the trio of blocks set a career-high for the Cartagena, Columbia, native ... neared double-double against Miss. St. (1/15), finishing with nine points and eight rebounds agianst the Bulldogs.

Personal

Tonny Trocha-Morelos is the son of Mariano Trocha and Betty Morelos ... born June 21, 1994, in Cartagena, Colombia ... has three brothers - Mariano, Sergio and Charles ... majoring in university studies business with hopes of one day being a CPA ... in his spare time enjoys listening to music, watching Netflix, playing video games, Skyping with family and spending time with friends.



MARK FRENCH



Position	Guard
Height	5-8
Weight	
Class (Exp)	Freshman (HS)
Hometown	Plano, Texas
High School	Prestonwood Christian Academy
Major	Business Administration

	Season Highs		Career H	ighs
PTS		PTS	-	-
RBS		RBS	-	_
AST		AST	-	-
STL		STL	-	-
BLK		BLK	-	-
3PM		3PM	_	-
MIN	2 vs CSUN (11/27/16)	MIN	2	vs CSUN (11/27/16)

2016-17 Game-by-Game Statistics

		Min	FG-A	Pct	3FG-A	Pct	FT-A	Pct	O-D-Tot	Avg	PF	FO	A	то	Bik	Sti	Pts	Avg
N 11	NORTHWESTERN STATE						DI	D NOT PLA		.0	-	-	-					
N 14	AMERICAN						DI	D NOT PLA	Y									
N 18	SOUTHERN CAL						DI	D NOT PLA	Y									
N 24	vs CSUN	2	0-1	.000	0-0	.000	0-0	.000	0-0-0	0.0	1	0	0	1	0	0	0	0.0
N 25	vs Virginia Tech						DI	D NOT PLA	Y									
N 27	vs UCLA						DI	D NOT PLA	Y									
D 5	A&M-CORPUS CHRISTI						DI	D NOT PLA	Y									
D 7	DENVER	1	0-1	.000	0-1	.000	0-0	.000	0-0-0	0.0	0	0	0	0	0	0	0	0.0
D 10	SC STATE						DI	D NOT PLA	Y									
D 17	vs. Arizona						DI	D NOT PLA	Y									
D 21	ST. FRANCIS						DI	D NOT PLA	Y									
D 29	TENNESSEE						DI	D NOT PLA	Y									
J 3	at Kentucky						DI	D NOT PLA	Y									
<u>J</u> 7	at South Carolina						DI	D NOT PLA	Y									
J 11	LSU						DI	D NOT PLA	Y									
J 14	at Mississippi State						DI	D NOT PLA	Y									
<u>J 17</u>	ARKANSAS																	
J 21	GEORGIA																	
J 25	at Ole Miss																	
<u>J 28</u>	at West Virginia																	
J 31	VANDERBILT																	
F 4	at LSU																	
F 8	MISSOURI																	
F 11	at Florida																	
F 16	at Vanderbilt																	
F 18	AUBURN																	
F 22	at Arkansas																	
F 25	ALABAMA																	
F 28	at Missouri																	
M 4	KENTUCKY																	
TOTA	LS (2 gp/ - gs)	3	0-2	.000	0-1	.000	0-0	.000	0-0-0	0.0	1	0	0	1	0	0	0	0.0

	Career Statistics • All Games																		
	GP-GS	Min	Avg	FG-A	Pct	3FG-A	Pct	FT-A	Pct	0-D-Tot	Avg	PF	FO	A	то	Blk	Sti	Pts	Avg
2016-17	2-0	3	1.5	0-2	.000	0-1	.000	0-0	.000	0-0-0	0.0	1	0	0	1	0	0	0	0.0
TOTAL	2-0	3	1.5	0-2	.000	0-1	.000	0-0	.000	0-0-0	0.0	1	0	0	1	0	0	0	0.0

					Ca	reer St	tatist	ics • C	onfer	ence Ga	ames	Onl	у						
	GP-GS	Min	Avg	FG-A	Pct	3FG-A	Pct	FT-A	Pct	O-D-Tot	Avg	PF	FO	Α	то	Blk	Sti	Pts	Avg
2016-17	-	-	-	-	-	-	-	-	-	-	-	-	-	-	-	-	-	-	-
TOTAL	-	•	-	•	•	-	•	-	-	•	-	-	-	•	•	-	•	-	-

Season Notes

Made Texas A&M debut in Wooden Legacy opening round game against CSUN ... made second appearance of the season against Denver (12/7).

Personal

Mark Clifford French, Jr., was born Aug. 15, 1997 in Memphis, Tenn., to parents Mark Sr., and Carol French ... has one brother, Graham, and three sisters, Morgan, Mckenzie and Grace Grace ... majoring in business administration.



CHRIS COLLINS



Position	Guard
Height	
Weight	
Class (Exp)	Sophomore (1L)
Hometown	Friendswood, Texas
High School	Friendswood HS
Major	Industrial Distribution

		Season Highs			Career Highs
PTS	12	vs LSU (1/7/17)	PTS	12	vs LSU (1/7/17)
RBS	4	vs LSU (1/7/17)	RBS	4	vs LSU (1/7/17)
AST	8	vs LSU (1/7/17)	AST	8	vs LSU (1/7/17)
STL	1	vs A&M Corpus Christi (12/5/16) & Miss St (1/14/17)	STL	1	vs A&M Corpus Christi (12/5/16) & Miss St (1/14/17)
BLK	1	vs SC State (12/10/16)	BLK	1	vs SC State (12/10/16)
3PM	2	vs LSU (1/7/17)	3PM	1	four times, last at South Carolina (1/7/17)
MIN	35	at Mississippi State (1/14/17)	MIN	35	at Mississippi State (1/14/17)

2016-17 Game-by-Game Statistics

		Min	FG-A	Pct	3FG-A	Pct	FT-A	Pct	O-D-Tot	Avg	PF	FO	Α	то	Blk	Stl	Pts	Avg
N 11	NORTHWESTERN STATE	8	0-2	.000	0-2	.000	0-0	.000	0-1-1	1.0	3	0	0	2	0	0	0	0.0
N 14	AMERICAN					.000		ID NOT PLA		1.0				-	<u> </u>	<u> </u>		
N 18	SOUTHERN CAL							ID NOT PLA										
N 24	vs CSUN	8	1-2	.500	0-1	.000	0-0	.000	0-1-1	1.0	1	0	0	0	0	0	2	1.0
N 25	vs Virginia Tech	13	0-2	.000	0-2	.000	0-0	.000	0-1-1	1.0	1	0	0	1	0	0	0	0.7
N 27	vs UCLA	1	0-0	.000	0-0	.000	0-0	.000	0-0-0	0.8	0	0	0	0	0	0	0	0.5
D 5	A&M-CORPUS CHRISTI	12	2-2	1.000	1-1	1.000	1-2	.500	1-1-2	1.0	0	0	0	0	0	1	6	1.6
D 7	DENVER	11	0-2	.000	0-2	.000	0-0	.000	0-0-0	0.8	1	0	2	0	0	0	0	1.3
D 10	SC STATE	4	0-0	.000	0-0	.000	0-0	.000	0-1-1	0.9	1	0	1	0	1	0	0	1.1
D 17	vs. Arizona	1	0-0	.000	0-0	.000	0-0	.000	0-0-0	0.8	0	0	0	0	0	0	0	1.0
D 21	ST. FRANCIS	16	0-1	.000	0-1	.000	0-0	.000	0-1-1	0.8	2	0	2	2	0	1	0	0.9
D 29	TENNESSEE						D	ID NOT PLA	Y									
J 3	at Kentucky *	22	2-3	.667	1-1	1.000	0-0	.000	0-3-3	1.0	3	0	1	3	0	0	5	1.3
J 7	at South Carolina *	29	1-2	.500	1-2	.500	0-0	.000	0-0-0	0.9	2	0	2	1	0	0	3	1.5
J 11	LSU *	26	4-6	.667	2-4	.500	2-2	1.000	0-4-4	1.2	2	0	8	2	0	0	12	2.3
J 14	at Mississippi State *	35	0-1	.000	0-1	.000	0-0	.000	0-2-2	1.2	1	0	3	1	0	1	0	2.2
J 17	ARKANSAS																	
J 21	GEORGIA																	
J 25	at Ole Miss																	
J 28	at West Virginia																	
J 31	VANDERBILT																	
F 4	at LSU																	
F 8	MISSOURI																	
F 11	at Florida																	
F 16	at Vanderbilt																	
F 18	AUBURN																	
F 22	at Arkansas																	
F 25	ALABAMA																	
F 28	at Missouri																	
M 4	KENTUCKY																	
TOTA	LS (13 gp/ 4 gs)	186	10-23	.435	5-17	.294	3-4	.750	1-15-16	1.2	17	0	19	12	1	3	28	2.2

	Career Statistics • All Games																		
	GP-GS	Min	Avg	FG-A	Pct	3FG-A	Pct	FT-A	Pct	O-D-Tot	Avg	PF	FO	A	TO	Bik	Sti	Pts	Avg
2014-15	3-0	5	1.7	1-1	1.000	1-1	1.000	0-0	.000	0-0-0	0.0	2	0	0	0	0	0	3	1.0
2015-16	-	-	-	-	-	-	-	-	-	-	-	-	-	-	-	-	-	-	-
2016-17	13-4	186	14.3	10-23	.435	5-17	.294	3-4	.750	1-15-16	1.2	17	0	19	12	1	3	28	2.2
TOTAL	16-4	191	11.9	11-24	.458	6-18	.333	3-4	.750	1-15-16	1.0	19	0	19	12	1	3	31	1.9

					Ca	reer S	tatist	ics • C	Confer	ence Ga	ames	Onl	у						
	GP-GS	Min	Avg	FG-A	Pct	3FG-A	Pct	FT-A	Pct	0-D-Tot	Avg	PF	FO	A	то	Bik	Stl	Pts	Avg
2014-15	1-0	0	0.0	0-0	.000	0-0	.000	0-0	.000	0-0-0	0.0	0	0	0	0	0	0	0	0.0
2015-16	-	-	-	-	-	-	-	-	-	-	-	-	-	-	-	-	-	-	-
2016-17	4-4	112	28.0	7-12	.583	4-8	.500	2-2	1.000	0-9-9	2.3	8	0	14	7	0	1	20	5.0
TOTAL	5-4	112	22.4	7-12	.583	4-8	.500	2-2	1.000	0-9-9	1.8	8	0	14	7	0	1	20	4.0

Season Notes

Contributed three points, a pair of assists and a steal during exhibition vs. St. Edwards (11/4) ... played career-high 13 minutes in 17-point comeback win against Virginia Tech in Wooden Legacy second round game ... played double digits minutes for the third time this season against Denver (12/7), dished out a pair of assists to set career high ... made first career start at Kentucky (1/3), setting or mathing career-highs in rebounds (3), blocks (1), 3PM (1) and minutes played (22) ... set career highs in points (12), assists (8), rebounds (4) and 3-point field goals (2) against LSU (1/11), his eight assists were the second most by an Aggie this season, trailing only DJ Hogg's nine against A&M-Corpus Christi (12/5/16).

Personal

Christopher Michael Collins is the son of Allison Cox and William Collins ... born June 20, 1996, in Friendswood, Texas ... has a sister, Nicole ... father played collegiately at Central Michigan ... majoring in industrial distribution.



KYLE NUGENT



Position	Guard
Height	
Weight	
Class (Exp)	Freshman (HS)
Hometown	College Station, Texas
High School	College Station HS
Major	Industrial Distribution

		Season Highs			Career Highs (at A&M)
PTS	-	_	PTS	-	-
RBS	-	-	RBS	-	-
AST	-	-	AST	-	_
STL	-	_	STL	-	-
BLK	-	_	BLK	-	-
3PM	-	_	3PM	-	-
MIN	1	vs CSUN (11/24/16) & Denver (12/7/16)	MIN	1	vs CSUN (11/24/16) & Denver (12/7/16)

2016-17 Game-by-Game Statistics

		Min	FG-A	Pct	3FG-A	Pct	FT-A	Pct	0-D-Tot	Avg	PF	FO	A	то	Bik	Sti	Pts	Avg
N 11	NORTHWESTERN STATE						D	ID NOT PLA										-
N 14	AMERICAN						D	ID NOT PLA	Y									
N 18	SOUTHERN CAL						D	ID NOT PLA	Y									
N 24	vs CSUN	1	0-0	.000	0-0	.000	0-0	.000	0-0-0	0.0	0	0	0	0	0	0	0	0.0
N 25	vs Virginia Tech						D	ID NOT PLA	Y									
N 27	vs UCLA						D	ID NOT PLA	Y									
D 5	A&M-CORPUS CHRISTI						D	ID NOT PLA	Y									
D 7	DENVER	1	0-0	.000	0-0	.000	0-0	.000	0-0-0	0.0	0	0	0	0	0	0	0	0.0
D 10	SC STATE						D	ID NOT PLA	Y									
D 17	vs. Arizona						D	ID NOT PLA	Y									
D 21	ST. FRANCIS						D	ID NOT PLA	Y									
D 29	TENNESSEE						D	ID NOT PLA	Y									
J3	at Kentucky						D	ID NOT PLA	Y									
J7	at South Carolina						D	ID NOT PLA	Y									
J 11	LSU						D	ID NOT PLA	Y									
J 14	at Mississippi State						D	ID NOT PLA	Y									
J 17	ARKANSAS																	
J 21	GEORGIA																	
J 25	at Ole Miss																	
J 28	at West Virginia																	
J 31	VANDERBILT																	
F 4	at LSU																	
F 8	MISSOURI																	
F 11	at Florida																	
F 16	at Vanderbilt																	
F 18	AUBURN																	
F 22	at Arkansas																	
F 25	ALABAMA								-									
F 28	at Missouri																	
M 4	KENTUCKY																	
TOTA	LS (2 gp/ - gs)	2	0-0	.000	0-0	.000	0-0	.000	0-0-0	0.0	0	0	0	0	0	0	0	0.0

						Ca	areer	Statis	stics •	All Gan	nes								
	GP-GS	Min	Avg	FG-A	Pct	3FG-A	Pct	FT-A	Pct	O-D-Tot	Avg	PF	FO	A	то	Bik	Sti	Pts	Avg
2016-17	2-0	2	1.0	0-0	.000	0-0	.000	0-0	.000	0-0-0	0.0	0	0	0	0	0	0	0	0.0
TOTAL	2-0	2	1.0	0-0	.000	0-0	.000	0-0	.000	0-0-0	0.0	0	0	0	0	0	0	0	0.0

					Ca	reer St	tatist	ics • C	onfer	ence Ga	ames	Onl	у						
	GP-GS	Min	Avg	FG-A	Pct	3FG-A	Pct	FT-A	Pct	O-D-Tot	Avg	PF	FO	A	то	Bik	Stl	Pts	Avg
2016-17	-	-	-	-	-	-	-	-	-	-	-	-	-	-	-	-	-	-	-
TOTAL	•	-	•	•	•	-	•	•	•	•	•	-	-	-	-	-	-	-	•

Season Notes

Made Texas A&M debut in Wooden Legacy opening round game against CSUN ... made second appearance of the season against Denver (12/7).

Personal

Kyle Nugent was born May, 3, 1997, in Dallas, Texas, to parents Michael and Dara Nugent ... has two sisters, Hayley and Macy ... majoring industrial distribution ... enjoys camping and reading during his free time.



FRANK BYERS



Position	Guard
Height	
Weight	
Class (Exp)	Sophomore (1L)
Hometown	Dallas, Texas
High School	South Oak Cliff HS
Major	Economics

		Season Highs			Career Highs
PTS	_	_	PTS	2	vs Baylor (12/19/15)
RBS	1	vs Denver (12/7/16)	RBS	1	vs Denver (12/7/16)
AST	-	-	AST	-	
STL	-	_	STL	1	vs SE Louisiana (11/16/15)
BLK	-	_	BLK	_	
3PM	-	_	3PM	-	
MIN	1	vs CSUN (11/24/16) & Denver (12/7/16)	MIN	2	at Missouri (2/27/16)

2016-17 Game-by-Game Statistics

		Min	FG-A	Pct	3FG-A	Pct	FT-A	Pct	0-D-Tot	Avg	PF	FO	A	то	Blk	Stl	Pts	Avg
N 11	NORTHWESTERN STATE						D	ID NOT PLA		-								•
N 14	AMERICAN						D	ID NOT PLA	Y									
N 18	SOUTHERN CAL						D	ID NOT PLA	γ									
N 24	vs CSUN	1	0-0	.000	0-0	.000	0-0	.000	0-0-0	0.0	0	0	0	0	0	0	0	0.0
N 25	vs Virginia Tech						D	ID NOT PLA	Y									
N 27	vs UCLA						D	ID NOT PLA	Y									
D 5	A&M-CORPUS CHRISTI						D	ID NOT PLA	Y									
D 7	DENVER	1	0-0	.000	0-0	.000	0-0	.000	0-1-1	0.5	0	0	0	0	0	0	0	0.0
D 10	SC STATE						D	ID NOT PLA	Y									
<u>D 17</u>	vs. Arizona						D	ID NOT PLA	Y									
D 21	ST. FRANCIS						D	ID NOT PLA	Υ									
D 29	TENNESSEE						D	ID NOT PLA	Y									
J 3	at Kentucky						D	ID NOT PLA	Y									
<u>J</u> 7	at South Carolina						D	ID NOT PLA	Y									
J 11	LSU						D	ID NOT PLA	Y									
J 14	at Mississippi State						D	ID NOT PLA	γ									
J 17	ARKANSAS																	
J 21	GEORGIA																	
J 25	at Ole Miss																	
J 28	at West Virginia																	
J 31	VANDERBILT																	
F 4	at LSU																	
F 8	MISSOURI																	
F 11	at Florida																	
F 16	at Vanderbilt																	
F 18	AUBURN																	
F 22	at Arkansas																	
F 25	ALABAMA																	
F 28	at Missouri																	
M 4	KENTUCKY																	
TOTA	LS (2 gp/ - gs)	2	0-0	.000	0-0	.000	0-0	.000	0-1-1	0.5	0	0	0	0	0	0	0	0.0

						Ca	areer	Statis	stics •	All Gan	nes								
	GP-GS	Min	Avg	FG-A	Pct	3FG-A	Pct	FT-A	Pct	O-D-Tot	Avg	PF	FO	A	TO	Bik	Sti	Pts	Avg
2015-16	8-0	9	1.1	1-3	.333	0-1	.000	0-1	.000	0-0-0	0.0	1	0	0	0	0	1	2	0.3
2016-17	2-0	2	1.0	0-0	.000	0-0	.000	0-0	.000	0-1-1	0.5	0	0	0	0	0	0	0	0.0
TOTAL	10-0	11	1.1	1-3	.333	0-1	.000	0-1	.000	0-1-1	0.1	1	0	0	0	0	1	2	0.2

					Ca	reer S	tatist	ics • C	onfer	ence Ga	ames	Onl	у						
	GP-GS	Min	Avg	FG-A	Pct	3FG-A	Pct	FT-A	Pct	O-D-Tot	Avg	PF	FO	A	то	Bik	Sti	Pts	Ave
2015-16	4-0	5	1.3	0-1	.000	0-1	.000	0-0	.000	0-0-0	0.0	0	0	0	0	0	0	0	0.0
2016-17	-	-	-	-	-	-	-	-	-	-	-	-	-	-	-	-	-	-	-
TOTAL	4-0	5	1.3	0-1	.000	0-1	.000	0-0	.000	0-0-0	0.0	0	0	0	0	0	0	0	0.0

Season Notes

Made Texas A&M debut in Wooden Legacy opening round game against CSUN ... made second appearance of the season against Denver (12/7), grabbed first rebound of his career against the Pioneers.

Personal

Frank Byers, Jr. is the son of Frank Byers, Sr. and Stephanie King ... born Oct. 19, 1996, in Dallas, Texas ... has two brothers, Wonya and Stephan, and two sisters, Desaree and Yasmine ... in his spare time, enjoys shooting and hanging out with friends ... majoring in economics.



CALEB SMITH



Position	Guard
Height	
Weight	
Class (Exp)	Freshman (HS)
Hometown	Wichita, Kansas
High School	Bridgeport HS [Bridgeport, TX]
Major	Kinesiology

		Seas	on Hig	hs								C	aree	r Hi	ghs				
PT	S 6 vs Nor	thweste	ern State	(11/11/:	16) & Ame	erican (11	/14/16)	P	TS 6	3	vs No	rthwe	stern S	State (11/11/	16) & A	merica	an (11/	14/16]
RB	S 5			vs	S CSUN	(11/2	4/16)	R	BS !	5					v	s CSl	JN (1	1/24	1/16]
AS'	T 2 v	s CSL	JN (11/	/24/10	5) 8 5	U (1/1	1/17)	A	ST	2	V	s C	SUN	(11/	24/1	6) 8	SU	(1/11	1/17
ST			ern State					-						• •	-	-		an (11/	
		inwesie	ern State	(11/11/.	10) α AIIIt	encan (11	/ 14/ 10j	-		1	VS INU	IIIWE	sterns	state (11/11/	10) a P	America	an (11/	14/10
BLI	K –						-	B	LK -	-									-
3PI	M 1	vs l	Northw	vester	n State	(11/1	1/16)	3	PM 🗄	1		v	s Nor	thw	ester	n Sta	te (1	1/11	l/16)
MI	N 19			vs	S CSUN	(11/2	4/16)	N	1IN II	19					v	s CSl	JN (1	1/24	1/16
					201	2 17 (iame-				otio								. ,
					201	0-1/U	aame-	Dy-Ga	ame 5		SUC	5							
		Min	FG-A	Pct	3FG-A	Pct	FT-A	Pct	0-D-To		-	PF	FO	A	то	Bik	Sti	Pts	Avg
N 11	NORTHWESTERN STATE	13	2-4	.500	1-2	.500	1-2	.500	0-1-1		L.O	2	0	0	0	0	1	6	6.0
N 14	AMERICAN	16	3-4	.750	0-0	.000	0-0	.000	0-1-1		1.0	1	0	1	0	0	1	6	6.0
N 18 N 24	SOUTHERN CAL vs CSUN	7 19	0-1	.000. 000.	0-0 0-1	.000	0-0 0-1	.000 .000	0-1-1		1.0 2.0	0	0	0	0	0	0	0	4.0 3.0
N 25	vs Cooliv vs Virginia Tech	6	0-2	.000	0-0	.000	0-0	.000	0-1-1			1	0	0	1	0	0	0	2.4
N 27	vs UCLA	0	00	.000	00	.000		ID NOT PL				-	0					0	2.4
D 5	A&M-CORPUS CHRISTI							ID NOT PL											
D 7	DENVER	3	0-1	.000	0-0	.000	2-2	1.000	1-0-1	1	l.7	1	0	0	0	0	0	2	2.3
D 10	SC STATE							ID NOT PL											-
D 17	vs. Arizona	5	1-2	.500	0-1	.000	0-0	.000	0-0-0	1	L.4	0	0	1	0	0	0	2	2.3
D 21	ST. FRANCIS	6	0-0	.000	0-0	.000	0-0	.000	0-0-0	1	l.3	0	0	0	0	0	0	0	2.0
D 29	TENNESSEE	7	1-2	.500	0-1	.000	0-0	.000	0-0-0	1	l.1	0	0	0	0	0	0	2	2.0
J 3	at Kentucky	7	1-2	.500	0-1	.000	0-0	.000	0-0-0	1	l.1	0	0	0	0	0	0	2	2.0
<u>J</u> 7	at South Carolina						D	ID NOT PL	4 <i>Y</i>										
J 11	LSU	4	0-1	.000	0-0	.000	0-0	.000	0-1-1	1	l.1	0	0	2	1	0	0	0	1.8
J 14	at Mississippi State						D	ID NOT PL	4Y										
J 17	ARKANSAS																		
J 21	GEORGIA																		
J 25	at Ole Miss																		
J 28	at West Virginia																		
J 31	VANDERBILT																		
F 4	at LSU																		
F 8	MISSOURI																		
F 11	at Florida																		
F 16	at Vanderbilt																		
F 18	AUBURN																		
F 22	at Arkansas																		
F 25	ALABAMA																		
F 28	at Missouri																		
M 4	KENTUCKY																		
TOTAL	LS (10 gp/ - gs)	86	7-17	.412	1-5	.200	3-5	.600	1-10-1	1 1	l.1	6	0	6	3	0	2	18	1.8

						Cá	areer	Statis	stics •	All Gan	nes								
	GP-GS	Min	Avg	FG-A	Pct	3FG-A	Pct	FT-A	Pct	O-D-Tot	Avg	PF	FO	A	то	Bik	Sti	Pts	Avg
2016-17	10-0	86	8.6	7-17	.412	1-5	.200	3-5	.600	1-10-11	1.1	6	0	6	3	0	2	18	1.8
TOTAL	10-0	86	8.6	7-17	.412	1-5	.200	3-5	.600	1-10-11	1.1	6	0	6	3	0	2	18	1.8

					Ca	reer S	tatist	ics • C	onfer	ence Ga	ames	Onl	у						
	GP-GS	Min	Avg	FG-A	Pct	3FG-A	Pct	FT-A	Pct	O-D-Tot	Avg	PF	FO	A	то	Bik	Sti	Pts	Avg
2016-17	3-0	17	5.7	1-3	.333	0-1	.000	0-0	.000	0-1-1	0.3	0	0	2	1	0	0	2	0.7
TOTAL	3-0	17	5.7	1-3	.333	0-1	.000	0-0	.000	0-1-1	0.3	0	0	2	1	0	0	2	0.7

Season Notes

Made collegiate debut in season-opener against Northwestern State (11/14), finishing with six points, one rebound and one steal in 13 minutes of action.

Personal

Caleb Albert Smith was born April 10, 1997, in Wichita, Kan., to parents Curtis and Margret Smith ... has two brothers, Curtis Jr., and Isaiah, as well as a sister, Ciara ... majoring in kinesiology ... has two cousins, Bryce Brown and Arthur Brown Jr., who have played in the NFL ... enjoys hunting, fishing and playing Xbox in his spare time.



CHASE CARLTON



Position	Guard
Height	6-1
Weight	
Class (Exp)	Sophomore (TR)
Hometown	Austin, Texas
High School	Westlake HS
Previous School	Ranger College
Major	Construction Science

		Seaso	on Hiş	ghs								C	aree	r Hi	ghs				
PTS	2				vs LS	U (1/1	1/17)		PTS	2						VS	LSU	(1/11	/17)
RBS	1	thre	e time	s last a	at Kentu				RBS	1		t	hree t	imes	last			cy (1/:	-
AST	3			,	S CSUN	, ,			AST	3					,			1/24	
-	-								-	-									-
STL	1	vs l	Northv	vester	n State	(11/1)	.1/16)		STL	1		V	s Noi	rthw	ester	n Sta	te (1	1/11	l/16)
BLK	-						-		BLK	-									-
3PM	_						_		3PM	_									_
MIN	12			v	S CSUN	(11/2	4/16)		MIN	12	2				v	s CSl	JN (1	1/24	I/16)
						-	-											_, _	, ==,
					2010	b-1/	Game-	Dy-G	ame	Sta	tisti	cs							
		Min	FG-A	Pct	3FG-A	Pct	FT-A	Pct	0-0)-Tot	Avg	PF	FO	A	то	Blk	Sti	Pts	Avg
	RTHWESTERN STATE	10	0-0	.000	0-0	.000	0-1	.000		0-0	0.0	1	0	2	0	0	1	0	0.0
	MERICAN	7	0-1	.000	0-0	.000	0-0	.000		1-1	0.5	1	0	0	1	0	0	0	0.0
	UTHERN CAL							ID NOT P											
	CSUN	12	0-1	.000	0-1	.000	0-0	.000		1-1	0.7	4	0	3	0	0	0	0	0.0
	Virginia Tech							ID NOT P											
	UCLA							ID NOT P											
	M-CORPUS CHRISTI							ID NOT P											
	ENVER							ID NOT P											
	STATE							ID NOT P											-
	Arizona		0.0	000	0.0	000		ID NOT P			0.5					0			
	RANCIS	4	0-0	.000	0-0	.000	0-0	.000		0-0	0.5	1	0	0	0	0	0	0	0.0
	Kentucky	4	0-0	.000	0-0	.000	0-0	ID NOT P		1-1	0.6	1	0	1	0	0	0	0	0.0
	South Carolina	4	0-0	.000	0-0	.000		.000		1-1	0.0	1	U	1	U	U	U	U	0.0
11 LS		4	1-1	1.000	0-0	.000	0-0	000 <u>001 001 001</u> .000		0-0	0.5	0	0	0	0	0	0	2	0.3
	Mississippi State	4	11	1.000	00	.000		ID NOT P		00	0.5	0	0	0	0	0	0	2	0.5
	RKANSAS							ID NOT P	LAT										
	ORGIA																		
	Ole Miss																		
J28 at	West Virginia																		
	NDERBILT																		
	LSU																		
F8 MI	ISSOURI																		
F11 at	Florida																		
F16 at	Vanderbilt																		
F 18 AL	JBURN																		
F22 at	Arkansas																		
F 25 AL	ABAMA																		
	Missouri																		
M4 KE	INTUCKY																		
TOTALS (6	6 gp/ - gs)	41	1-3	.333	0-1	.000	0-1	.000	0-	3-3	0.5	8	0	6	1	0	1	2	0.3

Season Notes


Made his Texas A&M debut by playing 10 minutes during the season-opening win over Northwestern State (11/11).

Personal

Christopher Chase Carlton was born July 7, 1995, in Houston, Texas, to parents Craig and Jami Carlton ... has three brothers, Clay, Chandler and Colton ... father played basketball at the University of Texas and his grandfather, Rex Ray, played collegiately at Stephen F. Austin ... enjoys playing tennis and listening to music during his spare time ... majoring in construction science.

				A8	iM Ca	reer S	tatist	ics • A	ll Gar	nes (A8	iM Ca	aree	r On	y)					
	GP-GS	Min	Avg	FG-A	Pct	3FG-A	Pct	FT-A	Pct	O-D-Tot	Avg	PF	FO	A	TO	Bik	Stl	Pts	Avg
2016-17	6-0	41	6.8	1-3	.333	0-1	.000	0-1	.000	0-3-3	0.5	8	0	6	1	0	1	2	0.3
TOTAL	6-0	41	6.8	1-3	.333	0-1	.000	0-1	.000	0-3-3	0.5	8	0	6	1	0	1	2	0.3

					A&M	Caree	r Stat	istics	• Con	ference	Gan	nes (Dnly						
	GP-GS	Min	Avg	FG-A	Pct	3FG-A	Pct	FT-A	Pct	O-D-Tot	Avg	PF	FO	A	то	Blk	Sti	Pts	Avg
2016-17	2-0	8	4.0	1-1	1.000	0-0	.000	0-0	.000	0-1-1	0.5	1	0	1	0	0	0	2	1.0
TOTAL	2-0	8	4.0	1-1	1.000	0-0	.000	0-0	.000	0-1-1	0.5	1	0	1	0	0	0	2	1.0



TYLER DAVIS



		Season Highs			Career Highs
PTS	25	vs A&M Corpus Christi (12/5/16)	PTS	25	vs A&M Corpus Christi (12/5/16)
RBS	10	three times, last vs Arizona (12/17/16)	RBS	12	vs SE Louisiana (11/16/15) & Kentucky (2/20/16)
AST	3	three times, last vs Virginia Tech (11/24/16)	AST	3	five times, last vs Virginia Tech (11/24/16)
STL	3	vs UCLA (11/27/16)	STL	3	vs Florida (1/12/16) & UCLA (11/27/16)
BLK	3	vs Virginia Tech (11/25/16)	BLK	3	seven times, last vs Virginia Tech (11/25/16)
3PM	-	_	3PM	-	_
MIN	33	vs Arizona (12/17/16)	MIN	33	vs Arizona (12/17/16)(11/25/16)

2016-17 Game-by-Game Statistics

		M	FC 4	D.4	250 4	D .4		Det	0.0.7.4		DE	50		T 0		64	D4.	
		Min 21		Pct .455	3FG-A	Pct .000	FT-A 6-10	Pct .600	O-D-Tot 7-3-10	Avg	PF	FO	A	TO	Bik	Stl	Pts	Avg
<u>N 11</u>	NORTHWESTERN STATE	21	<u>5-11</u> 6-7	.455	0-1	.000	5-6	.833		10.0 7.0	2	0	2	1	1	0	16 17	16.0
N 14			3-5	.857	0-0				2-2-4	7.0		0		2	-			16.5
N 18	SOUTHERN CAL	24				.000	2-3	.667	2-6-8		4	0	3	4	2	1	8	13.7
N 24	vs CSUN	19	2-3	.667	0-0	.000	4-6	.667	1-3-4	6.5	1	-	-	-	2	0	8	12.3
N 25	vs Virginia Tech	29	6-10	.600	0-0	.000	0-2	.000	3-7-10	7.2	2	0	3	1	3	0	12	12.2
N 27	vs UCLA	27	7-13	.538	0-0	.000	2-5	.400	5-3-8	7.3	2	0	1	3	0	3	16	12.8
D 5	A&M-CORPUS CHRISTI	30	9-12	.750	0-0	.000	7-9	.778	3-5-8	7.4	2	0	0	1	2	0	25	14.6
D 7	DENVER	12	2-5	.400	0-0	.000	3-3	1.000	6-2-8	7.5	3	0	0	0	0	0	7	13.6
D 10	SC STATE	26	8-9	.889	0-0	.000	6-13	.462	6-2-8	7.6	4	0	2	1	1	0	22	14.6
D 17	vs. Arizona '	33	8-14	.571	0-0	.000	5-10	.500	4-6-10	7.8	2	0	2	1	2	0	21	15.2
D 21	ST. FRANCIS	17	5-8	.625	0-0	.000	4-5	.800	4-2-6	7.6	3	0	0	4	1	0	14	15.1
D 29	TENNESSEE	31	3-9	.333	0-0	.000	0-2	.000	4-5-9	7.8	3	0	1	4	0	1	6	14.3
J 3	at Kentucky	24	4-6	.667	0-0	.000	5-6	.833	1-1-2	7.3	3	0	2	7	1	0	13	14.2
J7	at South Carolina	23	4-8	.500	0-0	.000	2-2	1.000	1-4-5	7.1	3	0	1	3	1	0	10	13.9
J 11	LSU	16	4-5	.800	0-0	.000	0-0	.000	1-4-5	7.0	3	0	1	0	0	0	8	13.5
J 14	at Mississippi State	22	7-12	.583	0-0	.000	2-3	.667	2-3-5	6.9	4	0	0	5	0	0	16	13.7
J 17	ARKANSAS																	
J 21	GEORGIA																	
J 25	at Ole Miss																	
J 28	at West Virginia																	
J 31	VANDERBILT																	
F 4	at LSU																	
F 8	MISSOURI																	
F 11	at Florida																	
F 16	at Vanderbilt																	
F 18	AUBURN																	
F 22	at Arkansas																	
F 25	ALABAMA																	
F 28	at Missouri																	
M 4	KENTUCKY																	
			00.407			000	52.05	60 7		~ ~	40	•		40	40	•	040	40.7
TUTA	LS (16 gp/ 16 gs)	3/4	83-137	.606	0-1	.000	53-85	.624	52-58-110	6.9	42	0	22	40	16	6	219	13.7

						Ca	areer	Statis	tics	• All Gam	es								
	GP-GS	Min	Avg	FG-A	Pct	3FG-A	Pct	FT-A	Pct	O-D-Tot	Avg	PF	FO	Α	то	Blk	Sti	Pts	Avg
2015-16	36-34	820	22.8	150-229	.655	0-0	.000	105-168	.625	106-118-224	6.2	95	0	26	58	41	20	405	11.3
2016-17	16-16	374	23.4	83-137	.606	0-1	.000	53-85	.624	52-58-110	6.9	42	0	22	40	16	6	219	13.7
TOTAL	52-50	1194	23.0	233-366	.637	0-1	.000	158-253	.625	158-176-334	6.4	137	0	48	98	57	26	624	12.0

					Ca	reer S	tatist	ics • C	onfei	rence Ga	mes	Onl	у						
	GP-GS	Min	Avg	FG-A	Pct	3FG-A	Pct	FT-A	Pct	O-D-Tot	Avg	PF	FO	Α	то	Blk	Sti	Pts	Avg
2015-16	17-17	400	23.5	63-112	.563	0-0	.000	49-75	.653	55-46-101	5.9	43	0	9	31	15	9	175	10.3
2016-17	5-5	116	23.2	22-40	.550	0-0	.000	9-13	.692	9-17-26	5.2	16	0	5	19	2	1	53	10.6
TOTAL	22-22	516	23.5	85-152	.559	0-0	.000	58-88	.659	64-63-127	5.8	59	0	14	50	17	10	228	10.4

Position	Center
Height	6-10
Weight	
Class (Exp)	Sophomore (1L)
Hometown	Plano, Texas
High School	Plano West HS
Major	Communication

Season Notes


Preseason All-SEC First Team (Coaches & Media)

• SEC Player of the Week (Dec. 12)

Tallied third career double-double in season-opener against Northwestern State (11/11), finished with 16 points and 10 rebounds in 21 minutes on the floor against the Demons ... flirted with career-high in points for second straight game, finishing with 17 points in just 20 minutes of action against American (11/14) ... finished with eight points, eight rebounds, three assists and two blocks in 24 minutes against USC (11/18) ... averaged 12 points per game to earn All-Tournament Team honors at Wooden Legacy Classic. Registered double-double against Virginia Tech with 12 points and 10 rebounds, followed that up with a 16 point, eight rebound performance in championship game against UCLA ... scored careerhigh 25 points against A&M Corpus Christi (12/5), shooting 9-for-12 from the floor and 7-for-9 from the free-throw line. Added eight rebounds and pair of blocks in 30 minutes against Islanders ... pulled down eight rebounds against Denver (12/7), marking the sixth time this season with at least eight rebounds in a game this season ... scored 20-plus point for second time in career against SC State (12/10), finished with 22 points and eight rebounds against Bulldogs ... named SEC Player of the week after averaging 18 points and eight rebounds per game in games against A&MCC, Denver & SC State ... eclipsed 20 point mark for third time in last four games against Arizona (12/17), was 8-for-14 from the floor to go along with 10 rebounds, two assists and two blocks against Wildcats ... contributed 14 points on 5-of-8 shooting vs. Saint Francis (12/21) ... scored 16 points and collected five rebounds at Miss. St (1/14), scored 12 of his 16 points in the second half despite dealing with foul trouble for much of the game.

Personal

Tyler Davis is the son of Deon Davis and Yvette Rubio and was born on May 22, 1997, in San Jose, Calif. ... has a brother, Logan, and two sisters, Mariah and Bria ... majoring in communications.



TAVARIO MILLER



Position	Forward
Height	
Weight	
Class (Exp)	Senior (3L)
Hometown	Long Island, Bahamas
High School	Wheatley HS [Houston, Texas]
Major	University Studies Leadership

		Season Highs			Career Highs
PTS	9	three times, last vs LSU (1/11/17)	PTS	15	vs Northwestern State (11/14/14)
RBS	7	three times, last vs LSU (1/11/17)	RBS	10	vs Missouri (1/23/16)
AST	2	vs SC State (12/10/16)	AST	3	vs USC Upstate (11/13/15)
STL	1	three times, last vs LSU (1/11/17)	STL	3	vs Prairie View A&M (11/19/13)
BLK	1	vs Northwestern State (11/11/16) & LSU (11/11/17)	BLK	3	vs Mississippi State (1/13/15)
3PM	-	_	3PM	-	_
MIN	21	vs St. Francis (12/21/16)	MIN	22	vs Kentucky (1/10/15)

2016-17 Game-by-Game Statistics

		Min	FG-A	Pct	3FG-A	Pct	FT-A	Pct	O-D-Tot	Avg	PF	FO	Α	то	Bik	Sti	Pts	Avg
N 11	NORTHWESTERN STATE	13	2-4	.500	0-0	.000	1-3	.333	3-4-7	7.0	3	0	0	0	1	1	5	5.0
N 14	AMERICAN	14	3-5	.600	0-0	.000	1-1	1.000	1-2-3	5.0	2	0	1	1	0	0	7	6.0
N 18	SOUTHERN CAL	10	1-1	1.000	0-0	.000	0-0	.000	0-0-0	3.3	1	0	0	0	0	0	2	4.7
N 24	vs CSUN	16	3-9	.333	0-0	.000	2-6	.333	5-2-7	4.3	3	0	0	3	0	0	8	5.5
N 25	vs Virginia Tech	10	1-1	1.000	0-0	.000	0-0	.000	0-3-3	4.0	0	0	0	0	0	0	2	4.8
N 27	vs UCLA	4	0-0	.000	0-0	.000	0-0	.000	0-0-0	3.3	0	0	0	0	0	0	0	4.0
D 5	A&M-CORPUS CHRISTI	12	1-2	.500	0-0	.000	2-2	1.000	1-3-4	3.4	2	0	1	0	0	0	4	4.0
D 7	DENVER	20	4-5	.800	0-0	.000	1-4	.250	1-2-3	3.4	0	0	0	0	0	0	9	4.6
D 10	SC STATE	12	0-2	.000	0-0	.000	3-4	.750	1-0-1	3.1	1	0	2	0	0	0	3	4.4
D 17	vs. Arizona	4	0-2	.000	0-0	.000	0-0	.000	1-1-2	3.0	1	0	0	0	0	0	0	4.0
D 21	ST. FRANCIS	21	4-8	.500	0-0	.000	1-3	.333	2-3-5	3.2	3	0	0	1	0	1	9	4.5
D 29	TENNESSEE	14	1-3	.333	0-0	.000	0-0	.000	1-2-3	3.2	1	0	0	0	0	0	2	4.3
J 3	at Kentucky	¹⁵	1-2	.500	0-0	.000	1-2	.500	1-2-3	3.2	3	0	1	2	0	0	3	4.2
J 7	at South Carolina	8	0-0	.000	0-0	.000	1-2	.500	0-2-2	3.1	0	0	0	0	0	0	1	3.9
J 11	LSU	19	4-5	.800	0-0	.000	1-2	.500	2-5-7	3.3	4	0	1	2	1	1	9	4.3
J 14	at Mississippi State	9	1-2	.500	0-0	.000	1-2	.500	1-2-3	3.3	2	0	0	1	0	0	3	4.2
J 17	ARKANSAS																	
J 21	GEORGIA																	
J 25	at Ole Miss																	
J 28	at West Virginia																	
J 31	VANDERBILT																	
F 4	at LSU																	
F 8	MISSOURI																	
F 11	at Florida																	
F 16	at Vanderbilt																	
F 18	AUBURN																	
F 22	at Arkansas																	
F 25	ALABAMA																	
F 28	at Missouri																	
M 4	KENTUCKY																	
TOTA	LS (16 gp/ 1 gs)	201	26-51	.510	0-0	.000	15-31	.484	20-33-53	3.3	26	0	6	10	2	3	67	4.2


						Ca	areer	Statis	tics	• All Gam	les								
	GP-GS	Min	Avg	FG-A	Pct	3FG-A	Pct	FT-A	Pct	O-D-Tot	Avg	PF	FO	Α	TO	Bik	Sti	Pts	Ave
2013-14	31-0	304	9.8	20-48	.417	0-0	.000	16-34	.471	24-50-74	2.4	55	0	6	14	9	7	56	1.8
2014-15	25-0	283	11.3	28-44	.636	0-1	.000	11-27	.407	34-42-76	3.0	62	1	5	18	9	1	67	2.7
2015-16	36-1	387	10.8	24-54	.444	0-0	.000	26-48	.542	43-89-132	3.7	62	2	12	30	12	10	74	2.1
2016-17	16-1	201	12.6	26-51	.510	0-0	.000	15-31	.484	20-33-53	3.3	26	0	6	10	2	3	67	4.2
TOTAL	108-2	1175	10.9	98-197	.497	0-1	.000	68-140	.486	121-214-335	3.1	205	3	29	72	32	21	264	2.4
					Ca	reer S	tatis	tics • C	onfe	rence Ga	mes	i Only	y						
	GP-GS	Min	Avg	FG-A	Ca Pct	reer Si 3fg-a	latisi Pct	FT-A	onfe Pct	rence Ga 0-D-Tot	Avg	Only PF	y FO	A	TO	Bik	Sti	Pts	Avg
2013-14	GP-GS 15-0	Min 157	Avg 10.5	FG-A 11-23										A 4	TO 3	Blk 2	Sti 3	Pts 33	-
<u>2013-14</u> 2014-15			-		Pct	3FG-A	Pct	FT-A	Pct	0-D-Tot	Avg	PF	FO						2.2
	15-0	157	10.5	11-23	Pct .478	3FG-A 0-0	Pct .000	FT-A 11-20	Pct .550	0-D-Tot 13-29-42	Avg 2.8	PF 27	FO 0	4	3	2	3	33	2.2
2014-15	15-0 18-0	157 208	10.5 11.6	11-23 17-31	Pct .478 .548	3FG-A 0-0 0-1	Pct .000 .000	FT-A 11-20 6-18	Pct .550 .333	0-D-Tot 13-29-42 28-34-62	Avg 2.8 3.4	PF 27 48	FO 0	4	3 17	2	3	33 40	Avg 2.2 2.2 1.8 3.6

Season Notes

Scored five points and reeled in seven rebounds against Northwestern State (11/11) in first game of the season ... contributed seven points on 3-of-5 shooting vs. American (11/14) ... threatened double digit scoring against Denver (12/7), finishing with nine points to go along with three rebounds ... tied season-best with nine points on 4-of-8 shooting with five boards against Saint Francis (12/21) ... made second career start and first of the season at Kentucky (1/3) ... set season-highs in points (9) and rebounds (7) against LSU (1/11), finishing with a team high four dunks.

Personal

Tavario Miller was born Feb. 26, 1994, in Freeport, The Bahamas, to parents Gregory Miller and Pathrica Bain ... has two brothers, Dalano and Greg, and a sister, Tanishia ... majoring in university studies leadership.



ROBERT WILLIAMS



		Season Highs			Career Highs
PTS	17	vs Arizona (12/17/16)	PTS	17	vs Arizona (12/17/16)
RBS	14	at South Carolina (1/7/17)	RBS	14	at South Carolina (1/7/17)
AST	4	vs UCLA (11/27/16)	AST	4	vs UCLA (11/27/16)
STL	2	vs Virginia Tech (11/25/16) & UCLA (11/27/16)	STL	2	vs Virginia Tech (11/25/16) & UCLA (11/27/16)
BLK	5	vs Northwestern State (11/11/16)	BLK	5	vs Northwestern State (11/11/16)
3PM	-	_	3PM	-	_
MIN	31	at South Carolina (1/7/17)	MIN	31	at South Carolina (1/7/17)

2016-17 Game-by-Game Statistics

		Min	FG-A	Pct	3FG-A	Pct	FT-A	Pct	O-D-Tot	Avg	PF	FO	A	то	Blk	Stl	Pts	Avg
N 11	NORTHWESTERN STATE	20	3-5	.600	0-0	.000	0-0	.000	1-6-7	7.0	1	0	1	1	5	0	6	6.0
N 14	AMERICAN	20	4-7	.571	0-0	.000	2-2	1.000	0-2-2	4.5	0	0	2	1	2	0	10	8.0
N 18	SOUTHERN CAL	17	5-9	.556	0-2	.000	1-1	1.000	2-5-7	5.3	4	0	0	2	1	0	11	9.0
N 24	vs CSUN	15	4-6	.667	0-0	.000	3-3	1.000	2-5-7	5.8	1	0	0	1	4	2	11	9.5
N 25	vs Virginia Tech	21	6-11	.545	0-1	.000	1-1	1.000	5-5-10	6.6	0	0	1	0	1	2	13	10.2
N 27	vs UCLA	23	4-8	.500	0-0	.000	4-5	.800	2-1-3	6.0	2	0	4	1	3	0	12	10.5
D 5	A&M-CORPUS CHRISTI	17	4-4	1.000	0-0	.000	0-0	.000	1-4-5	5.9	1	0	2	0	1	1	8	10.1
D 7	DENVER	26	2-2	1.000	0-0	.000	3-4	.750	2-3-5	5.8	2	0	2	1	4	1	7	9.8
D 10	SC STATE	21	5-5	1.000	0-0	.000	5-7	.714	2-0-2	5.3	0	0	1	4	2	0	15	10.3
D 17	vs. Arizona	23	8-11	.727	0-0	.000	1-2	.500	1-2-3	5.1	4	0	0	2	1	0	17	11.0
D 21	ST. FRANCIS	25	5-9	.556	0-0	.000	0-0	.000	5-5-10	5.5	0	0	3	1	4	1	10	10.9
D 29	TENNESSEE	14	2-6	.333	0-0	.000	2-2	1.000	1-2-3	5.3	3	0	0	2	1	0	6	10.5
J 3	at Kentucky	17	4-6	.667	0-0	.000	0-2	.000	0-2-2	5.1	1	0	0	0	4	0	8	10.3
J7	at South Carolina *	31	6-11	.545	0-0	.000	0-1	.000	8-6-14	5.7	3	0	1	6	2	0	12	10.4
J 11	LSU *	22	5-6	.833	0-1	.000	2-6	.333	2-4-6	5.7	1	0	1	2	4	0	12	10.5
J 14	at Mississippi State *	27	6-11	.545	0-1	.000	0-3	.000	2-4-6	5.8	5	1	0	3	2	1	12	10.6
J 17	ARKANSAS																	
J 21	GEORGIA																	
J 25	at Ole Miss																	
J 28	at West Virginia																	
J 31	VANDERBILT																	
F 4	at LSU																	
F 8	MISSOURI																	
F 11	at Florida																	
F 16	at Vanderbilt																	
F 18	AUBURN																	
F 22	at Arkansas																	
F 25	ALABAMA																	
F 28	at Missouri																	
M 4	KENTUCKY																	
		339	73-117	.624	0-5	.000	24-39	.615	36-56-92	5.8	28		18	27	41	•	170	10.6
IUIA	LS (16 gp/ 3 gs)	339	/3-11/	.624	0-5	.000	24-39	.615	30-50-92	5.8	28	1	18	21	41	8	1/0	10.6

	Career Statistics • All Games																		
	GP-GS	Min	Avg	FG-A	Pct	3FG-A	Pct	FT-A	Pct	O-D-Tot	Avg	PF	FO	Α	то	Bik	Stl	Pts	Avg
2016-17	16-3	339	21.2	73-117	.624	0-5	.000	24-39	.615	36-56-92	5.8	28	1	18	27	41	8	170	10.6
TOTAL	16-3	339	21.2	73-117	.624	0-5	.000	24-39	.615	36-56-92	5.8	28	1	18	27	41	8	170	10.6

Career Statistics • Conference Games Only																			
	GP-GS	Min	Avg	FG-A	Pct	3FG-A	Pct	FT-A	Pct	O-D-Tot	Avg	PF	FO	A	то	Blk	Sti	Pts	Avg
2016-17	5-3	111	22.2	23-40	.575	0-2	.000	4-14	.286	13-18-31	6.2	13	1	2	13	13	1	50	10.0
TOTAL	5-3	111	22.2	23-40	.575	0-2	.000	4-14	.286	13-18-31	6.2	13	1	2	13	13	1	50	10.0

Position	Forward
Height	
Weight	
Class (Exp)	Freshman (HS)
Hometown	Vivian, Louisiana
High School	North Caddo HS
Major	Sport Management

Season Notes

• SEC Freshman of the Week (Nov. 28)

Made an impression during the exhibition vs. St. Edwards (11/4) by scoring 16 points, pulling down nine rebounds and blocking six shots ... made Texas A&M debut against Northwestern State (11/11), finished with seven rebounds, six points and five blocks in 20 minutes of action, became first Texas A&M player to register five blocks in a game since Keith Davis (12/7/11 vs Sam Houston State) ... registered first double-digit scoring effort at Texas A&M agianst American (11/14), finished with 10 points, two rebounds, two assists and two blocks in 20 minutes of floor-time against the Eagles ... finished in doublefigures for second-straight game, scored 11 points and hauled in seven rebounds against USC (11/18). scored in double figures for fifth straight game, averaged 12 points per game at Wooden Legacy Classic. Registered double-double against Virginia Tech with 13 points and 10 rebounds, followed that up with a 12 point, four assist, three block and three rebound performance in championship game against UCLA ... was perfect 4-for-4 from the floor against A&M Corpus Christi (12/5), added five rebounds, two assists, one block and one steal in 17 minutes against Islanders ... picked up block in eighth consecutive game against Denver (12/7), the longest streak by an Aggie since Bryan Davis in (2009-10) ... poured in career-high 15 points against SC State (12/10), was a perfect 5-for-5 from the floor ... scored career-high 17 points at Lone Star Shootout against No. 20 Arizona (12/17), was 8-for-11 from the floor ... notched his second double-double of the season against Saint Francis (12/21) with 10 points and 10 boards ... posted third career double-double at South Carolina (1/7) in first career start, finished with 12 points and career-high 14 rebounds in 31 minutes of action against the Gamecocks ... finished in double-figures for second straight game against LSU (1/11), scored 12 points and swatted four shots, his 15th straight game with a block ... scored in double figures for thurd straight game, scoring 12 points and collecting six rebounds against Miss. St. (1/14).

Personal

Robert Lee Williams was born Oct. 17, 1997, in Shreveport, La., to parents Robert and Tundra Williams ... has a sister, Brittanni ... majoring in sports management.

2016-17 TEXAS A&M ROSTER

Alphabetical Roster

	NAME	POS.	HT.	WT.	CL-EXP	HOMETOWN (HIGH SCHOOL / COLLEGE)
22	Frank Byers	G	5-10	177	So-1L	Dallas, Texas (South Oak Cliff HS)
4	J.J. Caldwell*	G	6-1	184	Fr-HS	Houston, Texas (SATCH Homeschool)
33	Chase Carlton	G	6-1	186	So-TR	Austin, Texas (Westlake High School / Ranger College)
12	Chris Collins	G	6-3	183	So-1L	Friendswood, Texas (Friendswood HS)
34	Tyler Davis	С	6-10	270	So-1L	Plano, Texas (Plano West HS)
0	Kobie Eubanks	G	6-5	206	So-1L	Fort Lauderdale, Fla. / Our Savior New American School [NY]
11	Mark French	G	5-8	156	Fr-HS	Plano, Texas (Prestonwood Christian High School)
3	Admon Gilder	G	6-4	198	So-1L	Dallas, Texas (Madison HS)
5	J.C. Hampton	G	6-1	192	Sr (Grad)-TR	Gainesville, Ga. (East Hall HS / Lipscomb)
1	D.J. Hogg	F	6-9	220	So-1L	Plano, Texas (Plano West HS)
42	Tavario Miller	F	6-8	227	Sr-3L	Long Island, Bahamas (Wheatley HS {Houston})
20	Kyle Nugent	G	6-4	180	So-HS	College Station, Texas (College Station High School)
23	Caleb Smith	G	6-0	178	Fr-HS	Wichita, Kan. (Bridgeport HS {Bridgeport, Texas})
10	Tonny Trocha-Morelos	С	6-10	224	Jr-2L	Cartagena, Colombia (Mayor Jose Celestino Mutis)
2	Eric Vila	F	6-11	206	Fr-HS	Girona, Spain
44	Robert Williams	F	6-9	237	Fr-HS	Vivian, La. (North Caddo High School)

Numerical Roster

	NAME	POS.	HT.	WT.	CL-EXP	HOMETOWN (HIGH SCHOOL / COLLEGE)
0	Kobie Eubanks	G	6-5	206	So-1L	Fort Lauderdale, Fla. / Our Savior New American School [NY]
1	D.J. Hogg	F	6-9	220	So-1L	Plano, Texas (Plano West HS)
2	Eric Vila	F	6-11	206	Fr-HS	Girona, Spain
3	Admon Gilder	G	6-4	198	So-1L	Dallas, Texas (Madison HS)
4	J.J. Caldwell*	G	6-1	184	Fr-HS	Houston, Texas (SATCH Homeschool)
5	J.C. Hampton	G	6-1	192	Sr (Grad)-TR	Gainesville, Ga. (East Hall HS / Lipscomb)
10	Tonny Trocha-Morelos	С	6-10	224	Jr-2L	Cartagena, Colombia (Mayor Jose Celestino Mutis)
11	Mark French	G	5-8	156	Fr-HS	Plano, Texas (Prestonwood Christian High School)
12	Chris Collins	G	6-3	183	So-1L	Friendswood, Texas (Friendswood HS)
20	Kyle Nugent	G	6-4	180	So-HS	College Station, Texas (College Station High School)
22	Frank Byers	G	5-10	177	So-1L	Dallas, Texas (South Oak Cliff HS)
23	Caleb Smith	G	6-0	178	Fr-HS	Wichita, Kan. (Bridgeport HS {Bridgeport, Texas})
33	Chase Carlton	G	6-1	186	So-TR	Austin, Texas (Westlake High School / Ranger College)
34	Tyler Davis	С	6-10	270	So-1L	Plano, Texas (Plano West HS)
42	Tavario Miller	F	6-8	227	Sr-3L	Long Island, Bahamas (Wheatley HS {Houston})
44	Robert Williams	F	6-9	237	Fr-HS	Vivian, La. (North Caddo High School)
				* - Reds	hirting the 2016-17 S	Season

Coaching & Support Staff

Head Coach: Billy Kennedy (Southeastern Louisiana `86), 6th season
Assistant Coaches: Amir Abdur-Rahim (SE Louisiana `04) // Issac Chew (Avila University `99) // Ulric Maligi (Howard `06)
Special Assistant: Don Maestri (Southern Miss '68)
Strength & Conditioning: Darby Rich (Alabama '92)
Student-Athlete Development: Barry Davis (Texas A&M `76)

Assistant Athletics Director/Basketball: Peter Warden (Texas A&M '05)

Video Coordinator: Alex Lloyd (Pomona College '06)

Athletic Trainer: Matt Doles (New Mexico '99)

PRONUNCIATION GUIDE

Name	Pronunciation
D.J. HOGG	HOEG [rhymes with rogue]
Tonny TROCHA-MORELOS	Tony TRO-sha Mor-AY-los
Eric VILA	VEE-la

Aggies by Class

SENIORS
J.C. Hampton Tavario Miller
JUNIORS
Tonny Trocha-Morelos
SOPHOMORES
Frank Byers Chase Carlton Chris Collins Tyler Davis Kobie Eubanks Admon Gilder D.J. Hogg Kyle Nugent FRESHMEN 5
JJ. Caldwell Mark French Caleb Smith Eric Vila Robert Williams

Aggies by Height

6'11"	Eric Vila
6'10"	Tyler Davis / Tonny Trocha-Morelos
6'9"	Robert Williams / D.J. Hogg
6'8"	Tavario Miller
6'5"	Kobie Eubanks
6'4"	Admon Gilder / Kyle Nugent
6'3"	Chris Collins
6'1"	J.J. Caldwell / Chase Carlton / J.C. Hampton
6'0"	Caleb Smith
5'10"	Frank Byers
5'8"	Mark French

Aggies by State

TEXAS
Frank Byers (Dallas)
J.J. Caldwell (Houston)
Chase Carlton (Austin)
Chris Collins (Friendswood)
Tyler Davis (Plano)
Mark French (Plano)
Admon Gilder (Dallas)
D.J. Hogg (Plano)
Kyle Nugent (College Station)
FLORIDA 1
Kobie Eubanks (Fort Lauderdale)
GEORGIA 1
J.C. Hampton (Gainesville)
KANSAS 1
Caleb Smith (Wichita)
LOUISIANA 1
Robert Williams (Vivian)

International Aggies

BAHAMAS	1
Tavario Miller (Long Island)	
COLOMBIA	1
Tonny Trocha-Morelos (Cartagena)	
SPAIN	1
Fric Vila (Girona)	

RADIO/TV SPEED CHART



Kobie Eubanks

6-5 • 206 • So-1L Fort Lauderdale, Fla.



D.J. Hogg 6-9 • 220 • So-1L

1

Plano, Texas



Eric Vila 6-11 • 206 • Fr-HS Girona, Spain

2



Admon Gilder **3** 6-4 • 198 • So-1L Dallas, Texas



J.C. Hampton 6-1 • 192 • Sr [Grad]-TR Gainesville, Ga.



Tonny Trocha-Morelos 10 6-10 · 224 · Jr-2L Cartagena, Colombia



Mark French 5-8 • 150 • Fr-HS Plano, Texas



Chris Collins 12 6-3 · 183 · So-1L Friendswood, Texas



Kyle Nugent 6-4 • 180 • So-HS College Station, Texas



Frank Byers 5-10 • 177 • So-1L Dallas, Texas




Caleb Smith 23 6-0 • 178 • Fr-HS Withits Ker

Wichita, Kan.



Chase Carlton **3** 6-1 • 186 • So-TR

33 6-1 • 186 • So-TI Austin, Texas



Tyler Davis 34 6-10 · 270 · So-1L Plano, Texas



 Tavario Miller

 6-8 • 227 • Sr-3L

 Long Island, Bahamas



Robert Williams 44 6-9 • 237 • Fr-HS Vivian, La.



Billy Kennedy Head Coach



Amir Abdur-Rahim Assistant Coach



Isaac Chew Assistant Coach



Ulric Maligi Assistant Coach